Corporate Trade Finance Islamic User Manual Oracle Banking Digital Experience Patchset Release 22.2.3.0.0

Part No. F72987-01

February 2024





Corporate Trade Finance - Islamic User Manual February 2024 Oracle Financial Services Software Limited Oracle Park Off Western Express Highway Goregaon (East) Mumbai, Maharashtra 400 063 India Worldwide Inquiries: Phone: +91 22 6718 3000 Fax:+91 22 6718 3001

www.oracle.com/financialservices/

Copyright © 2006, 2024, Oracle and/or its affiliates. All rights reserved.

Oracle and Java are registered trademarks of Oracle and/or its affiliates. Other names may be trademarks of their respective owners.

U.S. GOVERNMENT END USERS: Oracle programs, including any operating system, integrated software, any programs installed on the hardware, and/or documentation, delivered to U.S. Government end users are "commercial computer software" pursuant to the applicable Federal Acquisition Regulation and agency-specific supplemental regulations. As such, use, duplication, disclosure, modification, and adaptation of the programs, including any operating system, integrated software, any programs installed on the hardware, and/or documentation, shall be subject to license terms and license restrictions applicable to the programs. No other rights are granted to the U.S. Government.

This software or hardware is developed for general use in a variety of information management applications. It is not developed or intended for use in any inherently dangerous applications, including applications that may create a risk of personal injury. If you use this software or hardware in dangerous applications, then you shall be responsible to take all appropriate failsafe, backup, redundancy, and other measures to ensure its safe use. Oracle Corporation and its affiliates disclaim any liability for any damages caused by use of this software or hardware in dangerous applications.

This software and related documentation are provided under a license agreement containing restrictions on use and disclosure and are protected by intellectual property laws. Except as expressly permitted in your license agreement or allowed by law, you may not use, copy, reproduce, translate, broadcast, modify, license, transmit, distribute, exhibit, perform, publish or display any part, in any form, or by any means. Reverse engineering, disassembly, or decompilation of this software, unless required by law for interoperability, is prohibited.

The information contained herein is subject to change without notice and is not warranted to be error-free. If you find any errors, please report them to us in writing.

This software or hardware and documentation may provide access to or information on content, products and services from third parties. Oracle Corporation and its affiliates are not responsible for and expressly disclaim all warranties of any kind with respect to third-party content, products, and services. Oracle Corporation and its affiliates will not be responsible for any loss, costs, or damages incurred due to your access to or use of third-party content, products, or services.



Table of Contents

1.	Pre	eface	1–1
1.	.1	Intended Audience	1–1
1.	.2	Documentation Accessibility	1–1
1.	.3	Access to Oracle Support	1–1
1.	.4	Structure	1–1
1.	.5	Related Information Sources	1–1
2.	Tra	insaction Host Integration Matrix	2-1
3.	Tra	de Finance	3-1
3.	.1	Letter of Credit	3-2
3.	.2	Collection	3-2
3.	.3	Guarantees	3-2
3.	.4	Other Party Maintenance	3-2
3.	.5	Shipping Guarantee	3-3
3.	.6	Application Tracker	3-3
3.	7	Documents and Clause Maintenance	3-3
3.	.8	Additional Conditions Maintenance	3-3
2	9	Assignee Maintenance	<u> </u>
J.	•		
3. 4.		erview (Dashboard)	
	Ove	с С	4-1
4.	Ove Initi	erview (Dashboard)	4-1 5-8
4. 5.	Ove Init	erview (Dashboard) tiate a Letter of Credit - Islamic	4-1 5-8 5-11
4. 5. 5.	Ove Init	erview (Dashboard) tiate a Letter of Credit - Islamic Search Islamic LC template	4-1 5-8 5-11 5-12
4. 5. 5.	Ove Init 1 .2 .3	erview (Dashboard) tiate a Letter of Credit - Islamic Search Islamic LC template Search LC Drafts	4-1 5-8 5-11 5-12 5-16
4. 5. 5. 5.	Ove Init 1 2 .3 4	erview (Dashboard) tiate a Letter of Credit - Islamic Search Islamic LC template Search LC Drafts Back to Back LC	4-1 5-8 5-11 5-12 5-16 5-18
4. 5. 5. 5. 5.	Ove Init 1 .2 .3 .4 .5	erview (Dashboard) tiate a Letter of Credit - Islamic Search Islamic LC template Search LC Drafts Back to Back LC Initiate an Islamic Letter of Credit	4-1 5-8 5-11 5-12 5-16 5-18 5-49
4. 5. 5. 5. 5. 5.	Ove Initi .1 .2 .3 .4 .5 .6	erview (Dashboard) tiate a Letter of Credit - Islamic Search Islamic LC template Search LC Drafts Back to Back LC Initiate an Islamic Letter of Credit Initiate Back to Back Islamic Letter of Credit	4-1 5-8 5-11 5-12 5-16 5-18 5-49 5-54
4. 5. 5. 5. 5. 5. 5.	Ove Initi .1 .2 .3 .4 .5 .6 Initi	erview (Dashboard) tiate a Letter of Credit - Islamic Search Islamic LC template Search LC Drafts Back to Back LC Initiate an Islamic Letter of Credit Initiate Back to Back Islamic Letter of Credit Save As Draft	
 5. 5. 5. 5. 5. 5. 6. 	Ove Init 1 2 3 4 5 6 Init 1	erview (Dashboard) tiate a Letter of Credit - Islamic Search Islamic LC template Search LC Drafts Back to Back LC Initiate an Islamic Letter of Credit Initiate Back to Back Islamic Letter of Credit Save As Draft tiate Islamic Import LC Amendment	4-1 5-8 5-11 5-12 5-16 5-16 5-18 5-49 5-54 5-54 6-1
 4. 5. 5. 5. 5. 6. 6. 	Ove Initi 1 2 3 4 5 6 Initi 1 2	erview (Dashboard) tiate a Letter of Credit - Islamic Search Islamic LC template Search LC Drafts Back to Back LC Initiate an Islamic Letter of Credit Initiate Back to Back Islamic Letter of Credit Save As Draft tiate Islamic Import LC Amendment Search Islamic Import LC Amendments	4-1 5-8 5-11 5-12 5-16 5-18 5-49 5-54 6-1 6-1 6-6
 4. 5. 5. 5. 5. 6. 6. 	Ove Initi 1 2 3 4 5 6 Initi 1 2 Vie	erview (Dashboard) tiate a Letter of Credit - Islamic	
 5. 5. 5. 5. 5. 6. 6. 6. 7. 	Ove Initi 1 2 3 4 5 6 Initi 1 2 Vie 1	erview (Dashboard) tiate a Letter of Credit - Islamic	4-1 5-8 5-11 5-12 5-12 5-16 5-18 5-18 5-49 5-54 6-1 6-1 6-1 6-6 7-1 7-5
 5. 5. 5. 5. 5. 6. 6. 6. 7. 	Ove Initi 1 2 3 4 5 6 Initi 1 2 Vie 1 Vie	erview (Dashboard) tiate a Letter of Credit - Islamic Search Islamic LC template Search LC Drafts Back to Back LC Initiate an Islamic Letter of Credit Initiate Back to Back Islamic Letter of Credit Save As Draft tiate Islamic Import LC Amendment Search Islamic Import LC Amendments Re-Open Closed LC Wiew Islamic Import Letter of Credit - LC Details	4-1 5-8 5-11 5-12 5-12 5-16 5-18 5-49 5-54 6-1 6-1 6-1 6-6 7-1 7-5 8-1



8.3	Attached Documents	8-12
8.4	Shipping Guarantee tab	8-13
8.5	Linkages tab	8-14
8.6	Charges & Taxes	8-16
8.7	SWIFT Messages	8-18
8.8	Advices	8-20
8.9	Finances	8-22
9. Is	lamic Bill Discrepancies Acceptance	9-1
9.1	Initiate customer acceptance for Islamic Bill Discrepancy	9-3
9.2	Bill Discrepancy Acceptance - Discrepancy Details	9-3
9.3	Bill Discrepancy Acceptance – Settlement Details	9-5
9.4	Bill Discrepancy Acceptance – Forex Deals	9-8
9.5	Bill Discrepancy Acceptance - Charges	9-9
9.6	Bill Discrepancy Acceptance - Attachments tab	9-11
10.	Settlement of Bills - Islamic	
10.1	Single Bill Detailed Settlement Instruction - Islamic	
10.2	Multiple Bill Detailed Settlement Instruction - Islamic	
11.	Modify Islamic Bills	11-1
11.1	Modify Islamic Bills - Settlement	11-4
12.	View Islamic Export Letter of Credit	12-1
12.1	LC Details	
12.2	Attached Documents	12-11
12.3	Amendments	12-14
12.4	Bills	12-17
12.5	Charges Commission & Taxes	12-19
12.6	SWIFT Messages	12-21
12.7	Advices	12-23
12.8	Banks	12-24
12.9	Assignment	
12.1	0 Transferred LC	
13.	Islamic LC Customer Acceptance	13-1
14.	Initiate Bills - Islamic	14-1
14.1	Search Bills Drafts	14-1
14.2	Initiate an Islamic Bill	14-2
15.	Modify Islamic Bills	15-1
15.1	Modify Islamic Bills - Discount	15-3
16.	View Export Bill - Islamic	16-1



16.1	View Islamic Bill Details	16-4
16.2	Discrepancies	16-9
16.3	Attached Documents	16-10
16.4	Charges & Taxes	16-12
16.5	SWIFT Messages	
16.6	Advices	16-15
16.7	Finances	16-17
16.8	Assignment tab	16-18
17. Vie	w Import Collection - Islamic	17-1
17.1	View Collection Details	17-4
17.2	Attached Documents	17-10
17.3	Charges & Taxes	17-11
17.4	SWIFT Messages	17-13
17.5	Advice	17-15
17.6	Finances	17-16
18. Set	tlement of Collection - Islamic	18-1
18.1	Single Collection Detailed Settlement Instruction	
18.2	Multiple Bill Detailed Settlement Instruction - Islamic	
19. Mo	dify Collection - Islamic	19-1
19.1	Modify Islamic Collection - Settlement	19-3
20. Isla	mic Export Collection Initiate	20-1
20.1	Search Collection template	20-1
20.2	Search Collection Drafts	20-3
20.3	Initiate an Islamic Collection	20-3
20.4	Save As Template	
20.5	Save As Draft	20-24
21. Vie	w Export Collection - Islamic	21-1
21.1	View Export Collection Islamic	21-5
21.2	Attached Documents	21-10
21.3	Charges & Taxes	21-12
21.4	SWIFT Messages	21-13
21.5	Advice	21-15
21.6	Finances	21-16
22. Mo	dify Collection - Islamic	22-1
22.1	Modify Islamic Collection - Discount	22-4
22.2	Modify Islamic Collection – Forex Deals	22-6
22.3	Modify Islamic Collection - Charges, Commission & Taxes	22.0



22.4	Modify Islamic Collection - Attachments tab	22-10
23.	View Islamic Inward Guarantee/Stand By LC	23-1
23.1	View Islamic Inward Guarantee - View Guarantee Details	23-6
23.2	Amendments	23-11
23.3	Attached Documents	23-14
23.4	Linkages tab	23-15
23.5	Charges, Commissions & Taxes	23-16
23.6	SWIFT Messages	23-18
23.7	Advice	23-20
24.	Guarantee Amendments Acceptance	24-1
25.	Islamic Lodge Claims	25-1
25.1	Search Islamic Lodge Claims	25-1
25.2	Islamic Lodge Claims - Detail	25-4
26.	View Claims	26-1
26.1	Search Claims	26-1
26.2	View Claim Details	26-4
26.3	Attached Documents	
26.4	Charges & Taxes	26-6
26.5	SWIFT Messages	26-8
26.6	Advice	26-10
27.	Modify Claims	27-1
27.1	Search Claims	27-1
27.2	Charges & Taxes	27-6
27.3	Attached Documents	27-7
28.	Initiate Islamic Outward Guarantee/Stand By LC	28-10
28.1	Search Islamic Guarantee/Stand By LC template	
28.2	Copy and Initiate Outward Guarantee/Stand By LC	
28.3	Search Islamic Guarantee/Stand By LC Drafts	
28.4	Initiate an Islamic Outward Guarantee/Stand By LC	
28.5	Save As Template	
28.6	Save As Draft	
29.	Amend Islamic Outward Guarantee	29-1
29.1	Search Islamic Outward Guarantee Amendments	29-1
30.	View Islamic Outward Guarantee/Stand By LC	30-1
30.1	Outward Guarantee Details	
30.2	Amendments	
30.3	Attached Documents	



30.4	.4 Linkages	
30.	.5 Charges, Commissions and Taxes	
30.0	.6 SWIFT Messages	
30.7	.7 Advices	
31.	Cancel Islamic Outward Guarantee	
31.1	.1 Outward Guarantee Details	
31.2	.2 Charges	
31.3	.3 Attachments	
32.	Bank Guarantee Islamic Settlement	
32.1	.1 Bank Guarantee Islamic Settlement - Settlement Details	
32.2	.2 Forex Deals	
32.3	.3 Charges and Taxes tab	
32.4	.4 Attachments tab	
33.	Initiate Islamic Shipping Guarantee	
33.	.1 Search Islamic Shipping Guarantee template	
33.2	.2 Search Islamic Shipping Guarantee Drafts	
33.3	.3 Initiate an Islamic Shipping Guarantee	
33.4	.4 Save As Template	
33.		
33.9 34.		
	.5 Save As Draft View Islamic Shipping Guarantee	
34.	.5 Save As Draft View Islamic Shipping Guarantee .1 Shipping Guarantee Details	34-1
34. 34.	 .5 Save As Draft View Islamic Shipping Guarantee .1 Shipping Guarantee Details .2 Attached Documents 	
34. 34. 34.2	 .5 Save As Draft	
34. 34. 34.2 34.2	 .5 Save As Draft	
34. 34.2 34.2 34.2 34.2 34.2	 .5 Save As Draft	34-1
34. 34.2 34.2 34.2 34.2 34.2	 Save As Draft	
34. 34.2 34.2 34.2 34.2 34.2 35.	 Save As Draft	34-1
34. 34.2 34.2 34.3 34.4 3 35. 35.	 Save As Draft	34-1
34. 34.2 34.2 34.2 34.2 34.2 35. 35.2	 .5 Save As Draft	
34. 34. 34. 34. 34. 34. 35. 35. 35. 35.	 Save As Draft	34-1
34. 34. 34. 34. 34. 35. 35. 35. 36. 36.	 Save As Draft	34-1
34. 34. 34. 34. 34. 34. 35. 35. 35. 35. 35. 36. 36.	 Save As Draft	34-1 34-4 34-8 34-9 34-11 34-13 34-13 35-1 35-5 35-9 36-1 36-3 36-3 36-9
34. 34. 34. 34. 34. 34. 35. 35. 35. 35. 36. 36. 36. 36.	 Save As Draft	34-1 34-4 34-8 34-9 34-11 34-13 34-13 35-1 35-5 35-9 36-1 36-3 36-6 36-9 36-9 36-11
34. 34. 34. 34. 34. 34. 35. 35. 35. 36. 36. 36. 36.	 Save As Draft	34-1
34. 34. 34. 34. 34. 34. 35. 35. 35. 35. 36. 36. 36. 36. 36. 36.	 Save As Draft	34-1



1. Preface

1.1 Intended Audience

This document is intended for the following audience:

- Customers
- Partners

1.2 **Documentation Accessibility**

For information about Oracle's commitment to accessibility, visit the Oracle Accessibility Program website at http://www.oracle.com/pls/topic/lookup?ctx=acc&id=docacc.

1.3 Access to Oracle Support

Oracle customers have access to electronic support through My Oracle Support. For information, visit

http://www.oracle.com/pls/topic/lookup?ctx=acc&id=info or visit

http://www.oracle.com/pls/topic/lookup?ctx=acc&id=trs if you are hearing impaired.

1.4 Structure

This manual is organized into the following categories:

Preface gives information on the intended audience. It also describes the overall structure of the User Manual.

Introduction provides brief information on the overall functionality covered in the User Manual.

The subsequent chapters provide information on transactions covered in the User Manual.

Each transaction is explained in the following manner:

- Introduction to the transaction
- Screenshots of the transaction
- The images of screens used in this user manual are for illustrative purpose only, to provide improved understanding of the functionality; actual screens that appear in the application may vary based on selected browser, theme, and mobile devices.
- Procedure containing steps to complete the transaction- The mandatory and conditional fields of the transaction are explained in the procedure. If a transaction contains multiple procedures, each procedure is explained. If some functionality is present in many transactions, this functionality is explained separately.

1.5 Related Information Sources

For more information on Oracle Banking Digital Experience Patchset Release 22.2.3.0.0, refer to the following documents:

- Oracle Banking Digital Experience Licensing Guide
- Oracle Banking Digital Experience Installation Manuals



2. Transaction Host Integration Matrix

Legends

NH	No Host Interface Required.
~	Pre integrated Host interface available.
×	Pre integrated Host interface not available.

Sr No	Transaction / Function Name	Oracle Banking Trade Finance 14.7.3.0.0	Oracle Banking Trade Finance Process Management 14.7.3.0.0*
1	Initiate LC	×	✓
2	Initiate Import LC Amendment	×	✓
3	View Import LC	✓	×
4	View Import Bill	✓	×
5	Bill Discrepancy Acceptance	×	✓
5	Modify Import Bills	×	✓
6	Settlement of Bills	×	✓
7	View Export LC	1	×
8	LC Amendment Acceptance	×	✓
9	Initiate Bills	×	✓
10	View Export Bill	1	×
11	View Import Collection	1	×
12	Initiate Collection	×	✓
13	View Export Collection	1	×
14	View Inward Guarantee	1	×
15	Settlement of Collections	×	1
16	Modify Collection	×	✓



Sr No	Transaction / Function Name	Oracle Banking Trade Finance 14.7.3.0.0	Oracle Banking Trade Finance Process Management 14.7.3.0.0*
17	Guarantee Amendment Acceptance	×	✓
18	Initiate Bank Guarantee	×	✓
19	Amend Bank Guarantee	×	✓
20	View Outward Guarantee	✓	×
21	Bank Guarantee Islamic Settlement	×	~
22	Initiate Shipping Guarantee	×	✓
23	View Shipping Guarantee	✓	×
24	Other Party Maintenance	NH	NH
25	Additional Condition Maintenance	NH	NH
26	Application Tracker	×	✓
27	Document and Clause Maintenance	NH	NH
28	Assignee Maintenance	NH	NH
29	Initiate Transfer LC	×	✓
30	Amend Transfer LC	×	✓
31	View Transfer LC	✓	×
32	Assignment of proceeds	×	✓
33	Claim Lodgement	×	✓
34	Initiate Back to Back LC	×	✓
35	View Back to Back LC	✓	×

<u>Home</u>

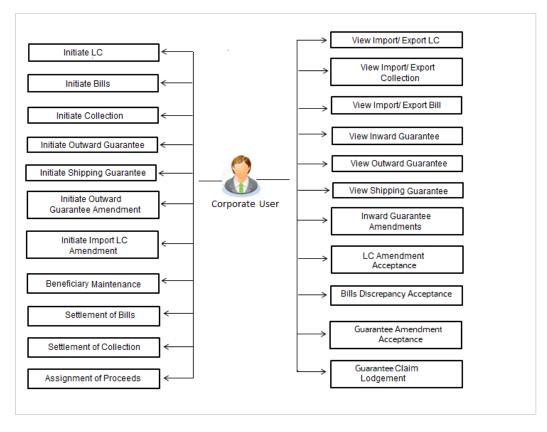


3. Trade Finance

Trade finance is process of financing commerce, i.e. both domestic and international trade based transactions. It comprises a seller, a buyer along with other service providing institutions to facilitate transactions such as banks, insurers, credit rating agencies etc. This may be considered as a tool to safeguard against the distinct risks present in doing international trade viz. fluctuations in currency conversions, political conditions, creditworthiness of the buyer etc. Some of the majorly used tools are Letter of Credits, Import and Export Bills, Outward Guarantees.

In the Trade Finance module, you can initiate, amend and view Letter of Credits (LC). You can also view details of Import and Export Bills, and Export Bills under LC, and Outward Guarantees raised. User can initiate Collection and outward Guarantees. User can initiate standalone shipping Guarantee and also Shipping Guarantee under LC.

Note: This module is not supported on mobile devices.



Workflow



3.1 Letter of Credit

Letter of credit is a financial tool which acts as an obligation of the issuing bank to pay the agreed amount to the seller on behalf of the buyer, if buyer provides compliant documents about those goods as specifically mentioned in the sales contract or purchase agreement to the advising bank. They are governed by rules set by International Chamber of Commerce known as Uniform Customs and Practice for Documentary Credits (UCP 600).

These are of different types; most commonly used ones are irrevocable LC, transferable LC. Mostly they are used in situations where both parties i.e. seller and buyer are new to each other and are operating in different countries and seller thinks to safeguard his interests against multiple risks involved in the trade.

Bill is a trade transaction, in which the Exporter forwards the required commercial documents to the Importer's bank, against which the payment is to be done. Banks facilitates documents movement, makes the required checks and then process payments to the Exporter against the Bill.

There occurs some situations where the sales contract goes for some modification, and in order to replicate the same over Bills and Letter of Credits, acceptance from other party is also required. Using this option, user can accept or reject, the discrepancies raised in Import Bills or amendments under Export Letter of Credit. It is then forwarded for further approval from bank. A search facility is also provided to easily locate the discrepancy or amendment raised.

3.2 Collection

Import Collection offers a view about the Collection from the point of view of an Importer and Export Collection offers the same from the point of view of an Exporter.

3.3 Guarantees

It is a contract released by bank for its customer, who has signed an agreement to purchase goods from a supplier and agrees to fulfil any financial obligations to the supplier in case of default. In other words, if the debtor fails to settle a debt, the bank will cover it. Using this option, user can apply for an Outward Bank Guarantee. For the BG application, user must enter the details in the four tabs available in this option viz. Parties, Commitment Details, Bank Instructions and Guarantee. Any amendment raised by the counterparty can also be accepted or declined by customer.

3.4 Other Party Maintenance

To ease the user from filling up the details of beneficiary, a facility to maintain beneficiary is added. User can create add, edit or delete beneficiary details and also have different access type, if he wants to share the same beneficiary with other users. Also, it can be defined as in which transactions, user will be able to use the beneficiaries viz. LC, BG or Collection. This enables user to directly choose a beneficiary from the maintained list and save time of filling up the detail every time he is initiating a new transaction.



3.5 Shipping Guarantee

Shipping Guarantee refers to a written guarantee, issued by the bank which will bear joint liability, and is presented by the Importer to the goods carrier or its agent for picking up the goods in the case of arrival of cargo prior to the receipt of shipping documents. Shipping Guarantee is commonly used under L/C with full set of documents of title to goods. This helps Importer to pick up the goods in time to avoid port demurrage.

3.6 Application Tracker

User gets a simple tracking tool for all his applications which are either saved and can be fetched further for retrieval or which are submitted for further processing. He can also look for the pending clarifications received from bank, and reply to them. For the detailed section, refer User Manual Oracle Banking Digital Experience Corporate Trade Finance

3.7 **Documents and Clause Maintenance**

A corporate user can save the clauses under documents, so that it can use the same as and when required while initiating an LC. User also have an option to mark it to be available to other users of corporate. For the detailed section, refer User Manual Oracle Banking Digital Experience Corporate Trade Finance

3.8 Additional Conditions Maintenance

Additional Condition is required while creating Letter of Credits. A user can create (if maintenance is not already there), view and edit the additional conditions. User will have the facility to save his custom conditions and use as and when required. Each Condition is saved with the help of an identifier which is unique for the customer, and all identifiers needs to be mapped to codes of additional conditions as maintained by bank. For the detailed section, refer User Manual Oracle Banking Digital Experience Corporate Trade Finance

3.9 Assignee Maintenance

Assignee Maintenance allows the user to create (if maintenance is not already there), view and edit the assignee. For the detailed section, refer User Manual Oracle Banking Digital Experience Corporate Trade Finance

<u>Home</u>



4. Overview (Dashboard)

Trade Finance dashboard provides holistic information to the corporate user about its Trade Finance business in a simplified manner. It provides an overall understanding of the current position with respect to different trade instruments.

Below mentioned widgets are available in Trade Finance Overview:

- Trade 360
- Trade Instruments
- Quick Links

How to reach here:

Dashboard > Toggle menu > Trade Finance > Overview



Dashboard

-

					11-11-1 -1
Trade Financ	ce				
Trade Notificati	on				
 Your application for click here 	Initiate Bill was auto saved, to resu	me your application please			×
CICK Here					
			Download	Quick Links	
Trade 360		GOODCARE PLC	Report		(=_T)
Total Assets G	BP 3,055,834.29	Total Liabilities GBP 3,8	885,881.81		
	Transactions 🗘	Active Contracts	Amount 🗘	Initiate LC Lodge Bil Amendment	Apply Outward Guarantee
	Export Collection	56	GBP 26,600.00		
	Export Bill	7	GBP 1,515,000.00	Raise Shipping	LCRaise Collection
Total Assets GBP 3,055,834.29	Export LC	186	GBP 439,280.00	_	
	Inward Bank Guarant	tee 127	GBP 1,074,954.29		
				Applicatio Tracker	n
_					
Export Collection Export Bill Export LC					
Inward Bank Guaran	ntee				
Trade 360-Islam	ic	GOODCARE PLC	Download Report		
Total Assets G	BP 2,098,561.90	Total Liabilities GBP 5			
	Transactions C	tions Contracts	Amount 0		
	Export Collection		GBP 0.00		
Total Assets GBP	Export Bill	7	GBP 1,175,000.00		
TOTAL WASHINGTON					
2,098,561.90	Export LC		GBP 865,800.00		
2,098,561.90	Export LC Inward Bank Guarant		GBP 865,800.00 GBP 57,761.90		
Export Collection Export Collection Export Hill Export Hill Export Hill Export Hill Export Hill Export Hill	Inward Bank Guarant				
Export Collection Export 84 Port 184 Port 10 Insect Benk Guster	Inward Bank Guarant				
Export Goldecom Export Solution Poport Si Export Site Trade Instrument	Inward Bank Guarant				
Export Calection Poort Site Poort Site	Inward Bank Guarant			Freezer	
Except Galerico Except State Except State Except State Except State Except State Except State Trade Instrument Party Transaction	Inward Bank Guarant			Frequency Maturing-Today	
Export Calence Export 8 Export	Inward Bank Guarant			Frequency Maturing-Today	
Basor Galerion Borri Gi Forri G	Inward Bank Guarant			Maturing-Today	
Basor Galerion Borri Gi Forri G	Inward Bank Guarant	ee 10	GBP 57,761.90	Maturing-Today Download Bill Amount in Local O Status O	
Export Calection Export Rel Export Rel	Inward Bank Guarant	ee 10	GBP 57,761.90	Maturing-Today	
Export Calection Export Section Port SE Section Section	Inward Bank Guarant	ee 10	GBP 57,761.90 Q Sq Bill Amount \$	Maturing-Today Download Bill Amount in Local O Status O currency	
Export Calection Export Selection Port SE Sense Active Sense Active Sense Active Sense Active PC2SELA221108007	Inward Bank Guarant	ee 10	GBP 57,761.90 Q Sq Bill Amount ¢ GBP 100.00	Maturing-Today Pownload Bill Amount In Local GBP 100.00 CMT	
Export Calection Export Section Port SE Section Section Section Section Section Section Section Port Por	Inward Bank Guarant	ee 10 ame 0 Maturity 0 DD DPENCER 4/20/2022 0 DD SPENCER 4/20/2022 0	GBP 57,761.90 Q SG Bill Amount ¢ GBP 100.00 GBP 5,000.00	Maturing-Today arch Download Bill Amount in Local GBP 100.00 Currency GBP 100.00 Currency CBP 5.000.00 Currency CBP 5.000.00 CBP 5.000 CBP	
Export Calection Export Selection Export Selection Port Selection Port Selection Port Selection Port Selection Port Selection Setting Active Setting Reverse Selection Setting Reverse Selection Setting Port Selection Setting Setting Port Selection Setting Setti	Inward Bank Guarant	ee 10 ame 0. Maturity 0. 10 SPEN-CER 4/20/2022 10 SPEN-CER 4/20/2022	GBP 57,761.90 Q Sel Bill Amount ¢ GBP 100.00 GBP 100.00 GBP 100.00	Maturing-Today arch Download Bill Amount in Local CBP 100.00	
Export Calection Export Calection Port SI Port SI Port SI Port SI Port SI Port SI Stand Instrument Party Party Iss of Bills (12) GBP 6, Bill Reference Q PX2SSLA221108007 PX2SSLA221108007 PX2SSLA221108028	Inward Bank Guarant	ame 0 ame 0 bpsPervers Alono222 bpsPervers 4/20/2022 bpsPervers 4/20/2022 bpsPervers 4/20/2022	GBP 57,761.90 Q Su Bill Amount ¢ GBP 100.00 GBP 100.00 GBP 100.00 GBP 100.00	Maturing-Today arch Download Bill Amount in Local CGP 100.00 CGP 50000 CGP 50000 CGP 50000 CGP 100.00 CGP	
Export Collection Port Hill Port Party P	Inward Bank Guarant	ame 10 ame 0 Maturity 0 bp SPENCER 4/20/202 0 0	GBP 57,761.90 Q Sel Bill Amount 0 GBP 100.00 GBP 100.00 GBP 100.00 GBP 100.00	Maturing-Today Pownload Bill Amount in Local C GBP 100.00 GBP 100.	
Export Calection Poort SII Status Active Status Status Reference Q Pic2ISLA221108020 Pic2ISLA22108051 Pic2ISLA221108020 Pic2ISLA22108020 Pic2ISLA22108020 Pic2ISLA22108020 Pic2ISLA22108020 P	Inward Bank Guarant	ame 10 ame 0 Maturity 0 b SPENCER 4/20/202 0	GBP 57,761.90 Q. Sel Bill Amount \$ GBP 100.00 GBP 100.00 GBP 100.00 GBP 100.00 GBP 100.00 GBP 100.00	Maturing-Today archOwned Bill Amount in Local CaP 100.00 GBP 100.00	
Export Calection Port SI Port	Inward Bank Guarant	ame 0 Jame 0 Maturity 0 DID SPENCER 4/20/2021	GBP 57,761.90 Q. Sel Bill Amount ¢ GBP 100.00 GBP 100.00 GBP 100.00 GBP 100.00 GBP 100.00 GBP 100.00 GBP 100.00	Maturing-Today arch Download Bill Amount in Local C Status C currency GBP 100.00 Emit	
Export Calection Port SI Export Calection Port SI Port SI	Inward Bank Guarant	ame 0 Josephice Maturity 0 Josephice 4/20/2022 0	GBP 57,761.90 Q. Se BII Amount \$ GEP 100.00 GEP 100.00 GEP 100.00 GEP 100.00 GEP 100.00 GEP 100.00 GEP 100.00 GEP 100.00	Maturing-Today Download Bill Amount in Local C Status GBP 100.00 Emits	
Export Calection Poort SII State State	Inward Bank Guarant	ame 10 ame 0 Maturity 0 b55850cER 4/20/2022 0	GBP 57,761.90 Q. Se BII Amount \$ GEP 100.00 GEP 100.00 GEP 100.00 GEP 100.00 GEP 100.00 GEP 100.00 GEP 100.00 GEP 100.00	Maturing-Today Download Bill Amount in Local C Status C GBP 100.00 CRT C Status C GBP 100.00 CRT C Status C GBP 100.00 CRT C C Status C GBP 100.00 CRT C	



Bi-Directional Flow:

The corporate user can click the link to request for clarification. Whenever the user submits a trade finance transaction, then the bank's trade finance team sends back the transaction with their comments or reason for rejection to the user, so that he can rectify the transaction and resubmit again.



Trade 360

This widget provides a Trade 360 view of user's all trade instruments of the selected party. The various tabs of trade instruments displays the total active contracts and their sum total.

This widget provides overall status of all of the existing Trade instruments so that one can have a better understanding of Trade Finance instruments and transactions. The user can see the summary of various active records and can download the report of all the contracts in a trade instrument.

Trade 360)					futura ba
Import LC						
LC Number	Applicant Name	Beneficiary Name	Issue Date	Expiry Date	LC Amount	Outstanding LC Amount
000ILUN20076BX	GB NATIONAL FREIGHT CORP	PREETHI2	16 Mar 2020	14 Jul 2020	GBP1,000.00	GBP1,000.00
000ILUN20076BY	LY NATIONAL FREIGHT CORP	Blackworth Pharma	16 Mar 2020	14 Jun 2020	GBP10,000.00	GBP10,000.0
000ILUN20076BC	06W NATIONAL FREIGHT CORP	Blackworth Pharma	16 Mar 2020	14 Jun 2020	GBP10,000.00	GBP10,000.0
000ILUN20076BP	QG NATIONAL FREIGHT CORP	Blackworth Pharma	16 Mar 2020	14 Jun 2020	GBP5,000.00	GBP5,000.00
000ILUN20076BR	02 NATIONAL FREIGHT CORP	Blackworth Pharma	16 Mar 2020	14 Jun 2020	GBP10,000.00	GBP10,000.0
000ILUN20076BX	G9 NATIONAL FREIGHT CORP	PREETHI2	16 Mar 2020	14 Jul 2020	GBP1,000.00	GBP1,000.00
000ILUN20076BY	LX NATIONAL FREIGHT CORP	PREETHI2	16 Mar 2020	14 Jul 2020	GBP1,000.00	GBP1,000.00
000ILUN20076BZ	RK NATIONAL FREIGHT CORP	Blackworth Pharma	16 Mar 2020	14 Jul 2020	GBP3,000.00	GBP3,000.00
000ILUN20076BR	NWNATIONAL FREIGHT CORP	Blackworth Pharma	16 Mar 2020	14 Jun 2020	GBP5,000.00	GBP5,000.00
000ILUN20076BN	IT2 NATIONAL FREIGHT CORP	Blackworth Pharma	16 Mar 2020	14 Jun 2020	GBP10,000.00	GBP10,000.0
000ILUN20076BP	QJ NATIONAL FREIGHT CORP	Blackworth Pharma	16 Mar 2020	14 Jun 2020	GBP5,000.00	GBP5,000.00
000ILUN20076BS	FP NATIONAL FREIGHT CORP	Blackworth Pharma	16 Mar 2020	14 Jun 2020	GBP10,000.00	GBP10,000.0
000ILUN20076CA	6K NATIONAL FREIGHT CORP	PREETHI1	16 Mar 2020	14 Jul 2020	GBP10,000.00	GBP10,000.0
000ILUN20076CA	6L NATIONAL FREIGHT CORP	PREETHI1	16 Mar 2020	14 Jul 2020	GBP10,000.00	GBP10,000.0
000ILUN20076C1	P0 NATIONAL FREIGHT CORP	PREETHI2	16 Mar 2020	14 Jul 2020	GBP2,000.00	GBP2,000.00
000ILUN20076C4	E9 NATIONAL FREIGHT CORP	Blackworth Pharma	16 Mar 2020	14 Jun 2020	GBP30,000.00	GBP30,000.0
000ILUN20076CN	IWWNATIONAL FREIGHT CORP	PREETHI2	16 Mar 2020	14 Jul 2020	GBP1,000.00	GBP1,000.00
000ILUN20076CN	IOO NATIONAL FREIGHT CORP	Blackworth Pharma	16 Mar 2020	14 Jun 2020	GBP10,000.00	GBP10,000.0



Quick Links

The most commonly used transactions are provided as quick links for quick access to the transactions. Following transactions are provided as quick links:

- Initiate LC Amendment
- Lodge Bill
- Apply Outward Guarantee
- Raise Shipping Guarantee
- Issue Import LC
- Raise Collection
- App Tracker



Trade Instruments

- This widget allows the user to view the details of different transactions and filter them as per the need. The different transactions are listed in two tabs that is Import and Export. User can switch between tabs to see the transactions available under each head. Transactions: Following are the transactions that can be selected from the drop-down and can be viewed under this widget:
 - Letter of Credit
 - Import (As internal Tab)
 - Export (As internal Tab)
 - o Bills
 - Import (As internal Tab)
 - Export (As internal Tab)
 - o Bank Guarantee
 - Inward (As internal Tab)
 - Outward (As internal Tab)
 - Shipping Guarantee
- Party: There is an option to select the party from the drop-down list.
- Status: The user can filter the transactions by selecting the status from the dropdown list. The status can be: Active, Hold, Reversed, Cancelled, Closed, Liquidated (Bills)
- Frequency: There is an option to select whether the user wants to see the data for all CIFs or choose a specific CIF. There is also an option to select whether it is maturing/expiring in how many days. The values in this field to be reflected based on the value selected in the "Transactions" field. The user can also filter the transaction based on Period From Date and To Date and clicking 'Go' icon.
 - Today
 - Tomorrow
 - Next 3 Days
 - Next 4 Days
 - Next 5 Days
 - Next 6 Days
 - Next 7 Davs
 - Custom Period
 - Bills under LC (Maturing)
 - Today
 - Tomorrow
 - Next 3 Days
 - Next 4 Days
 - Next 5 Days
 - Next 6 Days
 - Next 7 Days
 - Overdue Between 7 to 30 days
 - More than 30 days
 - Last 7 days
 - All
 - Custom Period
 - Bank Guarantee (Expiring)
 - Today
 - Today



- Tomorrow
- Next 3 Days
- Next 4 Days
- Next 5 Days
- Next 7 Days
- Custom Period
- Collections
 - Today
 - Tomorrow
 - Next 3 Days
 - Next 4 Days
 - Next 5 Days
 - Next 6 Days
 - Next 7 Days
 - Overdue More Than 30 days
 - Overdue Between 7 to 30 days
 - Last 7 days
 - All
 - Custom Period
- Shipping Guarantee
 - Today
 - Today
 - Tomorrow
 - Next 3 Days
 - Next 4 Days
 - Next 5 Days
 - Next 7 Days
 - Custom Period
 - •

Based on the selection, the Total Contracts and its equivalent LCY is also displayed.

The user can also see the graph which displays the sum total of transactions selected in various states as per the applicable filter such as Active/Expired/Liquidated etc.

Note: All view/approval pages are available on mobile device.



5. Initiate a Letter of Credit - Islamic

Using this option, a user can initiate an Islamic Import Letter of Credit (LC) transaction as per the Sharia laws in the application. A Letter of Credit is a bank document which undertakes that the seller will receive payment against the stipulated documents, provided the terms and conditions have been satisfied.

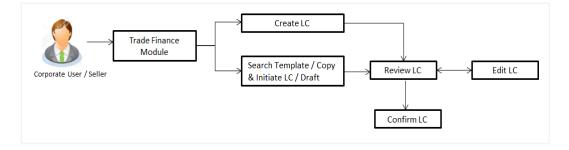
On login to the application, the user can see the list of products for transaction which are meant for Islamic LC Creation as maintained at back office. The user can see only the Sharia permissible goods as maintained in back office.

An Import Letter of Credit provides the credit worthiness of the Importer, with the involvement of financial institutions such as banks.

Pre-Requisites

User must be having a valid corporate login credentials to get into the system. This will be under a maker – approver system, or as per user's access. User must be having a sanctioned limit /credit available for his perusal.

Workflow



How to reach here:

Dashboard > Toggle menu > Trade Finance > Letter of Credit > Import Letter of Credit > Initiate Letter of Credit - Islamic

User has four options to initiate LC

- a. Using existing Templates
- b. Using existing Drafts
- c. Initiating LC (New Application)



Using existing Templates - Initiate LC Template Summarized View

This is a default view; the user is landed on this screen on accessing 'Initiate Letter of Credit - Islamic' menu option. The summary of all the Initiated Islamic LC template of a corporate are listed with basic information of each LC. User can choose to check the complete details of a specific template by clicking on a card.

The user has the facility to save incomplete transactions automatically as a draft, which can be resumed at a later stage. If user forgot to save those applications explicitly in draft/template or couldn't save those due to session timeout. On next login same day, system will give option to user to continue using auto saved application.

In case when the user clicks on cross of the auto saved message in the ribbon, an alert that the saved application will get deleted is displayed.

However, if the user is working from an existing Draft, it will also get automatically saved with the click of each next button. It will be saved with the old name only, and the default naming convention used for auto save will not be exercised here.

Initiate Islamic Letter of Credit GOODCARE PLC ***044 Vour application for Initiate Letter of Credit was auto saved, to resume your application please dick here By Template By Drafts Beck To Back LC	E futura bank search	0		Welcome, OBDX maker Last login 10 Feb 11:28 AM	/
Your application for Initiate Letter of Credit was auto saved, to resume your application please dick here By Template By Drafts But Template By Drafts Back To Back LC Templates Test5 Updated on: 20 Jan 2022 Relic Berrelicary Name Type Cc Non Revolving LC Amount Deft At LC Amount Deft At		dit			
Test5 Updated on : 29 Jan 2022 Public Bernetloary Name Type Cc Non Revolving LC Amount Dent At		etter of Credit was auto saved.	to resume your application plea		
Test5 Testislamic1 Updated on: 29 Jan 2022 Public Beneficiary Name Type Cc Non Revolving LC Amount Datit At		sck LC		_	
Updated on : 29 Jan 2022 Public Updated on : 28 Jan 2022 Public Beneficiary Name Type Cc Non Revolving Cc Non Revolving LC Amount Drieft At LC Amount Drieft At					
Cc Non Revolving Cc Non Revolving LC Amount Draft At LC Amount Draft At			2022 Public		
	Beneficiary Name Type Cc Non Revolvin	g Beneficiary Name Cc			

Field Description

Field Name	Description
Party Name	The name of the applicant is displayed.
Party ID	The party Id of the Islamic LC product is displayed in a masked format.
Search	Enter the name of the Islamic LC template to search and view its details. Partial search is allowed.
Initiate Letter of Credit Template Card	The Initiate Letter of Credit template card displays the name of the Initiate Islamic Letter of Credit template along with the other details like date of update, name of the beneficiary, type of LC, LC amount and draft at.

Initiate Letter of Credit Template Card Details

Following details are present on each Islamic Letter of Credit Template card.



Description
The name using which template is stored and can be used to initiate an Islamic LC application.
The latest updated date of the template.
The access type assigned to the Islamic LC, that is 'Private' or "Public'.
The beneficiary name against whom LC is to be created.
The corresponding LC product type and as supported by Host.
The amount of LC.
The LC draft type i.e. 'Sight' or 'Usance'.
The user can select the view type.
Card
Tabular

1. Select and click the Letter of Credit template card whose details you want to view. OR

In the **Search By** field, enter the name of the specific Letter of Credit Template whose details you want to view.

The specific Letter of Credit Template detail record appears. OR

Click **Create LC** to create a new Letter of Credit template.

OR

Click or to view the initiate LC template as Summarized or Tabular view.

Click it delete the initiated LC template card.

Initiate Islamic LC Template - Tabular View

The Initiating Islamic LC Template - Tabular View allows the corporate user to view the Islamic LC Template in table format.

To view the Initiate Islamic Letter of Credit in tabular form:

 In the Initiate Islamic Letter of Credit - Summary page, click to view the initiate LC template as Tabular view. The Initiate Islamic Letter of Credit tabular view page appears.



Initiate Islamic Letter of Credit - Tabular View

= 🏟 futura bank Search	Q				Last login 10 Feb 11:33 AM
Initiate Islamic Letter of Credit GOODCARE PLC ***044					
By Template By Drafts Back To Back LC					Initiate LC
Templates				Search	Q, 🏢 📕
Name 🗸 🛛 Beneficiary Name 🗸	Updated On 🗸	LC Amount 🗸 🗸	Drafts At 🗸 🗸	Туре 🗸	Actions 🗸
Test5 Cc	29 Jan 2022	GBP344.00	Sight	Non Revolving	
Testislamic1 Cc	28 Jan 2022	GBP10,000.00	Sight	Non Revolving	
Page 1 of 1 (1-2 of 2 items)	к (<mark>1</mark>) Л				
Copyright ©	2006, 2020, Oracle and/or its aff	iliates. All rights reserved. [Se	ecurityInformation Terms	and Conditions	

5.1 Search Islamic LC template

User can save Islamic LC application as a Template so that same can be used for creation of similar kind of LCs, if required in future. User can search the saved Islamic LC template using Template Name.

Note: LC Application saved as **Template** can be re-used any number of times for Islamic LC Initiation.

To search the Islamic LC template:

- 1. In the **Search** field, enter the template name/ Beneficiary Name.
- 2. Click \bigcirc . The saved LC template appears based on search criteria.

Islamic LC Template - Search Result

E Ipfutura bank Search	Q				Welcome, OBDX maker Last login 10 Feb 11:33 AM
Initiate Islamic Letter of Credit					
GOODCARE PLC ***044					
By Template By Drafts					Initiate LC
Templates				Search	Q 🏢 🇮
Name $ \lor $ Beneficiary Name $ \lor $	Updated On 🗸	LC Amount 🗸 🗸	Drafts At 🗸 🗸	Type 🗸	Actions 🗸
Test5 Cc	29 Jan 2022	GBP344.00	Sight	Non Revolving	
Testislamic1 Cc	28 Jan 2022	GBP10,000.00	Sight	Non Revolving	
Page 1 of 1 (1-2 of 2 items)					
	© 2006, 2020, Oracle and/or its af				



Field Description

Field Name	Description
Party Name	The name of the Islamic LC product is displayed.
Party ID	The account number of the Islamic LC product is displayed.
Search Result	
Name	The name using which template is stored and can be used to initiate an Islamic LC application.
Beneficiary Name	The beneficiary name against whom Islamic LC is to be created.
Updated On	The latest updated date of the template.
LC Amount	The amount of Islamic LC.
Draft at	The Islamic LC draft type i.e. 'Sight' or 'Usance'.
Туре	The corresponding Islamic LC product type and as supported by Host.
Action	Click to delete the initiate LC template record.
2. Click the Name li	ink to view the Jelemie I.C. detaile. The Jelemie I.C. Detaile earson appears

3. Click the **Name** link to view the Islamic LC details. The **Islamic LC Details** screen appears. OR

Click **Cancel** to cancel the transaction. The **Dashboard** appears.

5.2 Search LC Drafts

User can save LC application as a Draft so that it can be used if required in future. User can search the saved LC draft using Draft Name.

The summary of all the Initiated LC draft of a corporate are listed with basic information of each LC in a card form. User can choose to check the complete details of a specific draft template by clicking on a card. User can click the tabular icon to view the draft in tabular form.

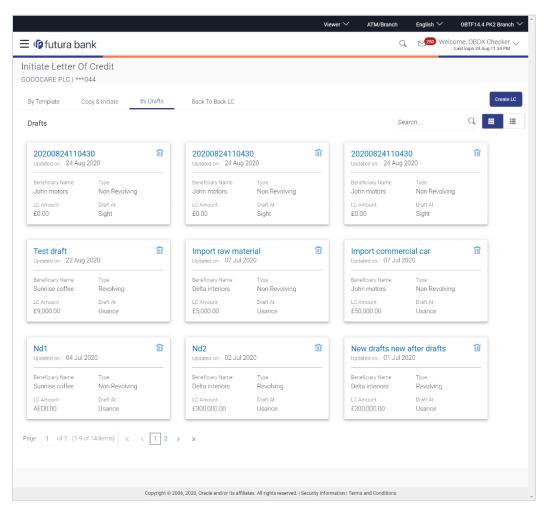
Note: LC Application saved as Draft can be used only once for LC Application initiation.

To search the Islamic LC draft:

1. In the **Search** field, enter the draft name.

2.Click $^{\bigcirc}$. The saved LC draft appears based on search criteria.





Islamic LC Draft - Summarized View - Search Result

Field Description

Field Name	Description			
Search By	Enter the name of the LC draft to search and view its details. Partial search is allowed.			
Search Result - S	ummarized View card form			
Initiate Islamic Letter of Credit draft Card	The Initiate Islamic Letter of Credit draft card displays the name of the Initiated Islamic Letter of Credit draft name along with the other details like date of update, name of the beneficiary, type of LC, LC amount and draft at.			
Initiate Letter of Credit draft Card Details				
Following details a	re present on each Islamic Letter of Credit Template card.			

Draft Name The name of the LC application saved as draft.



Field Name	Description
Updated On	The latest updated date of the template.
Beneficiary Name	The beneficiary name against whom LC is to be created.
Туре	The corresponding LC product type and as supported by Host.
LC Amount	The amount of LC.
Draft at	The LC draft type i.e. 'Sight' or 'Usance'.
Views	The user can select the view type.CardTabular

3. Select and click the Islamic Letter of Credit draft card whose details you want to view. OR

In the Search field, enter the name of the specific Islamic LC draft whose details you want to view.
The specific Letter of Credit draft detail record appears.
OR

Click Initiate LC to create a new Letter of Credit draft.
OR
Click or image of the initiate Islamic LC draft as Card or Tabular view.
Click Image of the initiate LC draft card.

5.2.1 Initiate Islamic LC - By Draft - Tabular View

The Initiating Islamic LC Draft - Tabular View allows the corporate user to view the Islamic LC Draft in table format.

To view the Initiate Islamic Letter of Credit - By Draft in tabular form:

1. In the Initiate Islamic Letter of Credit - Summary page, click By Draft tab and then click

to view the initiate LC template as Tabular view.

The Initiate Islamic Letter of Credit tabular view page appears.



			Viewer	✓ ATM/Branch	English \checkmark (BTF14.4 PK2 Branch 🔌
🗏 🕼 futura bank					Q 250 Welcom	e, OBDX Checker 🧹 login 24 Aug 11:34 PM
Initiate Letter Of Credit GOODCARE PLC ***044						
By Template Copy & Initiate	By Drafts	Back To Back LC				Create LC
Drafts				S	Search	Q III II
Name	Beneficiary Name	Updated On	LC Amount	Drafts At	Type \checkmark	Actions
20200824110430	John motors	24 Aug 2020	£0.00	Sight	Non Revolving	Û
20200824110430	John motors	24 Aug 2020	£0.00	Sight	Non Revolving	1
20200824110430	John motors	24 Aug 2020	£0.00	Sight	Non Revolving	Û
Test draft	Sunriise coffee	22 Aug 2020	£9,000.00	Usance	Revolving	Û
Import raw material	Delta interiors	07 Jul 2020	£5,000.00	Usance	Non Revolving	Û
Import commercial car	John motors	07 Jul 2020	£50,000.00	Usance	Non Revolving	Û
Nd1	Sunriise coffee	04 Jul 2020	AED0.00	Usance	Non Revolving	Û
Nd2	Delta interiors	02 Jul 2020	£300,000.00	Usance	Revolving	Û
New drafts new after drafts	Delta interiors	01 Jul 2020	£300,000.00	Usance	Revolving	î
New drafts again drafts	Delta interiors	01 Jul 2020	£300,000.00	Usance	Revolving	Û
Page 1 of 2 (1-10 of 14 items)	к < 1 2 > я					
	Copyright © 2006, 2020,	Oracle and/or its affiliates. All rights i	reserved. Security Information	n Terms and Conditions		

Islamic LC Draft - Search Result - Tabular form

Field Description

Field Name	Description
Search Result	
Draft Name	The name of the Islamic LC application saved as draft.
Beneficiary Name	The beneficiary name against whom Islamic LC draft is created.
Updated On	The latest updated date of the draft.
LC Amount	The amount of Islamic LC.
Draft at	The Islamic LC draft type i.e. 'Sight' or 'Usance'.
Туре	The corresponding Islamic LC product type and as supported by Host.
Action	Click 🔟 to delete the initiate Islamic LC draft record.



2. Select and click the Islamic Letter of Credit draft card whose details you want to view. OR

In the **Search** field, enter the name of the specific Islamic Letter of Credit draft whose details you want to view.

The specific Islamic Letter of Credit draft detail record appears. OR

Click **Initiate LC** to create a new Islamic Letter of Credit application which can be saved as a new template.

OR Click or to view the initiate Islamic LC draft as Card or Tabular view. OR Click to delete the initiate LC draft card.

3. Click **Cancel** to cancel the transaction. The **Dashboard** appears.

5.3 Back to Back LC

This option allows the user to initiate a Back to Back LC. User can search or lookup an LC under which Back to Back LC has to be initiated.

To search back to back LC:

1. Click **Back to Back** tab in the Initiate Letter of Credit screen. The Back to Back - Search LC screen appears.

Back to Back LC - Search LC

				Viewer 🔻	ATM & Branch Locator	English 🝷
🗮 🕼 futura bank		Search	Q	۰۰ 🕬	Welcome, OBDX maker V Last login 8/11/22, 12:43 AM	
Initiate Islamic Letter of Credit GOODCARE PLC ***044						
By Template By Drafts Back To Back LC					Initiate LC	
Search LC Lookup any previous LC with its reference and dup Reference Number	vlicate it					
Beneficiary Name All Parties		Applicant Name				
Application Date Range		Amount Range				
From To		All T From To				
Expiry Date Range From 🗰 To	Ē					
Hide Search options ^ Search Clear ← Back						0
Constant	2006-2020. Oracle and for its affiliator. All rights	ts reserved. SecurityInformation Terms and Condit	ions			
copyright e	2000, 2020, oracle and/or its unindes. Air rigi	as reserves, second sind condition remission condition				

Field Description

Field Name

Reference Number The LC reference number of the LC for which back to back LC is to be initiated.



Description

Field Name	Description
Beneficiary Name	The name of the beneficiary of the LC.
Applicant Name	The name of the applicant.
Application Date Range	The start and end date of application of the LC.
Amount Range	The amount for the Letter of Credit along with the currency under which the LC issued.
Expiry Date Range	The expiry date range of the LC. This search field appears if the user clicks the More Search options link.

 Enter the search criteria and click Search. The search results matching search criteria appears on the screen. OR Click Clear to reset the data entered. OR Click Back to go back to previous screen.

Back to Back LC - Search Result

By Template Copy &	a Initiate By Drafts B	ack To Back LC Initiate LC				
	-					
Search LC	with its reference and dupli	cate it				
Ecokup any previous Ec	with its reference and dupin					
Related Party		→				
111 Record(s)				∀ Filters	↓ Download ▼	Manage Col
Filter		3				
Reference No. 🗘	Applicant Name 💲	Beneficiary Name ᅌ	Amount 🗘	Expiry Date 🗘	Application Date 🗘	Status ≎
PK2ELAT221106003	MARKS AND SPENCER	GOODCARE PLC	GBP 100.00	12/28/2022	4/20/2022	Active
PK2ELAT221106008	MARKS AND SPENCER	GOODCARE PLC	GBP 100.00	12/28/2022	4/20/2022	Active
PK2ELAT221106012	MARKS AND SPENCER	GOODCARE PLC	GBP 100.00	12/28/2022	4/20/2022	Active
PK2ELAT221106016	MARKS AND SPENCER	GOODCARE PLC	GBP 100.00	12/28/2022	4/20/2022	Active
PK2ELAN22110A009	Applicant Ltd	GOODCARE PLC	USD 10,000.00	9/12/2023	4/20/2022	Active
PK2ELAT221106501	MARKS AND SPENCER	GOODCARE PLC	GBP 200.00	12/28/2022	4/20/2022	Active
PK2ELAN22110A00G	MARKS AND SPENCER	GOODCARE PLC	GBP 10,000.00	4/20/2022	4/19/2022	Active
	MARKS AND SPENCER	GOODCARE PLC	GBP 100.00	12/28/2022	4/20/2022	Active
PK2ELAT221106518	MARKS AND SI ENCER					
PK2ELAT221106518 PK2ELAN221109566	PK2WALKIN1	GOODCARE PLC	GBP 10,000.00	7/19/2022	4/20/2022	Active



Field Description

Field Name	Description
Search Result	
Reference No	The LC reference number. Click on the link to view the details of LC initiated.
Applicant Name	The name of the applicant is displayed.
Beneficiary Name	The name of the beneficiary of the back to back LC.
Amount	The amount for the back to back Letter of Credit along with the currency. The application amount of Back to back should not be more than parent export LC.
Expiry Date	The expiry date of the back to back LC. The Back to Back LC should not have expiry date greater than that in parent LC.
Application Date	The date of application of the back to back LC.
Status	The status of the back to back LC.

4. Click the **Reference No** link to view the LC details. The LC Details screen appears. OR

Click the **Download** icon to download all or selected columns in the Import LC details list. You can download the list in PDF or CSV formats.

5.4 Initiate an Islamic Letter of Credit

Using this option, you can initiate an Import Letter of Credit (LC) in the application. To initiate an LC in the application, you must enter details such as your Customer ID, Product, shipment period, and applicable charges etc. You can also give specific instructions to bank.

5.4.1 Letter of Credit Details tab

Letter of Credit Details tab this tab captures the general details of the LC application process.

To initiate the LC:

1. Click Create LC on Letter of Credit Initiation screen.



😑 🌹 Futura Bank	Q What would you like to do today?		Û@ 0
↑ Initiate Islamic L GOODCARE PLC ***044			
⊘ LC Details	LC Details		View Limits
 Goods and Shipment Details 	50 Applicant Details		
 Documents and Conditions 	Existing customer O Non customer		
⊘ Linkages	Applicant Name GOODCARE PLC		
⊘ Instructions	Address		
⊘ Takaful	12 King Street lane no 4		
⊘ Charges, Commissions and Taxes	London United Kingdom		
⊘ Attachments	Accountee Name NATIONAL FREIGHT CORP		
	Address		
	PKBANK71XXX		
	Country United Kingdom		
	40A Type of Documentary Credit		
	Transferable O Non Transferable		
	LC Type		
	Sight Usance Mixed Payment		
	Revolving O Yes No		
	Select Product		
	31D Date of Exptry Place of Exptry		
	Date of Expiry 12/8/2022		
	59 Beneficiary Details		
	O Existing		
	Beneficiary Name BANKOFGERMAN		
	Address		
	add1		
	Address Line 2 add3		
	Country United States		
	328		
	Currency GBP CBP CLC Amount GBP 800.00		
	Local Currency Equivalent 0		
	LC Amount Tolerance Under(%) Above(%)		
	10		
	Total Exposure GBP 880.00 39C		
	Additional Amount Covered addamount		
	Customer Reference Number		
	41A Credit Available By Sight Payment		
	Signt Payment		
	SWIFT Code Bank Address		
	SWIFT Code *		
	CITIGB2LNNN Verify Lookup SWIFT Code		
	42C		
	Tenor Credit Days From Drawee Bank	Draft Amount 0	Actions 0
	0 10 Demo Bank	GBP 100.00	Ð
	Den John		
	Add Another Draft		
	Next Save As Draft Cancel		
		Hey, I am here to h	elp if you
		need it!	

Initiate Islamic Letter of Credit



Field Description

Field Name	Description	
Applicant Details	The option to select the type of applicant.	
	The options are:	
	Existing customer	
	Non customer	
Applicant Name	The Islamic LC applicant name based on the selected party ID.	
	This field is drop-down and allows the user to select the Applicant name for Existing customer option.	
	This field is input field, if Non customer option is selected in Applicant Details field.	
Address	Displays the Islamic LC applicant address.	
	This field is input field, if Non customer option is selected in Applicant Details field.	
Country	Indicates the country of the applicant.	
	This field is input field, if Non customer option is selected in Applicant Details field.	
Limits	Indicates the available limits for applicant under the selected Line.	
	The limit details are also represented in a graphical manner with available, sanctioned and utilized limit details for the users.	
View Limit Details	Click the link to open the Facility Summary screen.	
Country	Displays the country of the Islamic LC applicant.	
Accountee Name	The list of all accountees mapped to a party.	
Address	Displays the accountee's address.	
Country	Displays the country of the accountee.	
Type of Documentary Credit	Move the slider to select the type of documentary credit.	
	The type of documentary credit are:	
	Transferable	
	Non Transferable	



Field Name	Description
LC Туре	The type of LC.
	The options are:
	Sight
	Usance
	•
Revolving	Indicate whether the product is revolving or not.
	The options are:
	• Yes
	• No
Select Product	The LC product to be selected.
Auto Reinstatement	This states that reinstatement will happen automatically, if not chosen it has to be done manually if required.
	The options are:
	• Yes
	• No
	This field is enabled if Yes option is selected in the Revolving field.
Revolving Type	The Indicates revolving type.
	The options are:
	Value: LC revolves in value.
	Time : LC revolves in time
	This field is enabled if Yes option is selected in the Revolving field.
Date of Expiry	The expiry date of the LC.
	The expiry date must be later than the application date.
Place of Expiry	The place where LC would expire.
Cumulative	Displays whether the frequency is cumulative for the LC. If it is cumulative then unused amount of previous LC would be added and available for the new LCs.
	The options are:
	• Yes
	• No
	This field is enabled if Time option is selected in the Revolving Type field.



Field Name	Description
Repeat Frequency	 The time duration of revolving frequency The values can be entered in terms of: Days Month Years
	This field is enabled if the Time option is selected in Revolving Type list.
Beneficiary Details	The beneficiary type. The options are: • Existing • New
Beneficiary Name	The name of the LC beneficiary. This field allows the user to select the beneficiary name from drop-down, if Existing option is selected in the Beneficiary Details field. This field allows the user to enter the beneficiary name if New option is selected in the Beneficiary Details field.
Address	The address of the LC beneficiary. This field is enabled to enter the address details, if New option is selected in the Beneficiary Details field.
Country	The country of the LC beneficiary. This field is enabled to enter the country name, if New option is selected in the Beneficiary Details field.
LC Amount	The currency under which the LC can be issued. Indicates the amount for the Letter of Credit. The user can see the equivalent amount in the local currency, if the application is in foreign currency.
LC Amount Tolerance	 The tolerance relative to the documentary credit amount as a percentage plus and/or minus that amount. Enter the values for: Under (-) % Above (+) %
Total Exposure	Displays the total LC amount including the positive tolerance, with the currency.
Additional Amounts Covered	This field specifies any additional amounts available to the beneficiary under the terms of the credit, such as insurance, freight, interest, etc.



Field Name	Description	
Customer Reference Number	Indicates the customer reference number.	
Credit Available By	Indicates the manner in which credit is available when the banl authorized to pay, accept, negotiate or incur a deferred paym undertaking for the credit.	
	The options are:	
	Acceptance	
	Deferred Payment	
	Mixed Payment	
	Negotiation	
	Sight Payment	
Negotiation/ Deferred Payment Details	Indicates the details of Negotiation/ Deferred Payment.	
	This field is enabled if the Negotiation/ Deferred Payment option is selected in the Credit Available By field.	
Mixed Payment Details	Indicates the details of mixed payment.	
	This field is enabled if the Mixed Payment option is selected in the Credit Available By field.	
Credit Available With	Indicates the details of Bank where credit would become available. It is captured by Bank's SWIFT code.	
	The options are:	
	SWIFT Code	
	Bank Address	
Lookup SWIFT Code	Select the SWIFT code of the issuing bank.	
	This field is enabled if the SWIFT Code option is selected in the Credit Available With field.	
SWIFT code Look up		
•	pop up window if the Lookup SWIFT Code link is clicked.	
Swift Code	The facility to lookup bank details based on SWIFT code.	
Bank Name	The facility to search for the SWIFT code based on the bank name.	
Country	The facility to search for the SWIFT code based on the country.	
City	The facility to search for the SWIFT code based on city.	
SWIFT Code Lookup - Search	Result	

SWIFT Code Lookup - Search Result



Field Name	Description
Bank Name	The names of banks as fetched on the basis of the search criteria specified.
Address	The complete address of each bank as fetched on the basis of the search criteria specified.
SWIFT Code	The list of SWIFT codes as fetched on the basis of the search criteria specified.
Bank Details	Name and Address of the bank where credit would be available.
	This field is enabled if the Bank Address option is selected in the Credit Available With field.

Drafts section

Note: Click is to remove any draft added earlier to the LC application. Click Add Another Draft to add new draft.

Serial Number	The serial number of drafts to be drawn under the documentary credit.
Tenor (In Days)	The tenor of drafts to be drawn under the documentary credit.
Credit Days From	The date from which the draft tenor is to be counted. Indicates the date type from which the draft tenor is to be counted. The options are: • Invoice Date • B/L Date • Others
Drawee Bank	The drawee bank of the LC.
Draft Amount	The various drafts amount for the LC application.
Action	Click to delete the record.

2. In the **Applicant Details** field, select the appropriate option. The Applicant address and country field appears.

- 3. If you select **Existing customer** option, select the **Applicant** Name from the drop-down list.
- 4. If you select **Non customer** option, specify the **Applicant Name**.
 - a. In the Address field, specify the address of the applicant.
 - b. From the **Country** list, select the appropriate country.



5. From the **Accountee Name** list, select the appropriate option. The accountee address and country field appears.

6. From the Type of Documentary Credit field, select the appropriate option.

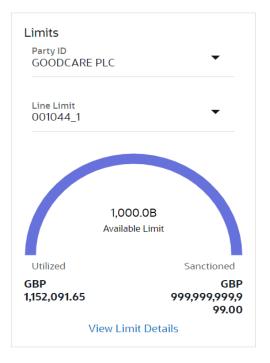
7. From the Limits list, select the appropriate limit.

OR

Click **the View Limit Details** link to open the Facility Summary screen. OR

Click Reset to reset the limit details. The Reset popup appears.

Limits



Field Name	Description
Party ID	The party Id of the LC product.
Line Limit	Indicates the available limits for Accountee under the selected Line.

- a. From the $\ensuremath{\text{Party ID}}$ list, select the appropriate party Id.
- b. From the **Line Limit** list, select the appropriate limit. The bottom graph appears.
- 8. In the **LC Type** field, select the appropriate option.
- 9. If you enable Revolving option:
 - a. Select the appropriate option in Auto Reinstatement field.
 - b. In the **Revolving Type** field, select the appropriate option.



- i. If you have selected **Time** option, select the appropriate option in the **Cumulative** field.
- ii. From the **Repeat Frequency** list, select the appropriate option and enter the value. OR

Select Value in the Revolving Type field.

- 10. From the Select Product list, select the appropriate product.
- 11. In the **Date of Expiry** field, select the expiry date of the LC.
- 12. In the **Place of Expiry** field, enter the place of LC expiry.
- 13. In the **Beneficiary Details** field, select the appropriate option.
 - c. If you select Existing option:
 - i. From the **Beneficiary Name** list, select the appropriate option.
 - d. If you enable New option:
 - i. In the **Beneficiary Name**, enter the name of the Islamic LC beneficiary.
 - ii. In the **Address** field in the Beneficiary section, enter the address of the Islamic LC beneficiary.
 - iii. From the **Country** list in the Beneficiary section, select the appropriate country.
- 14. In the **LC Amount**, select the appropriate currency and, enter the amount for which the Islamic LC is needed.
- In the LC Amount Tolerance, enter the Under and Above values in percentage by which the amount of LC can vary.
 In the Total Exposure field, the Islamic LC amount along with tolerance would be displayed automatically.
- 16. In the Additional Amounts Covered field, enter the amount details.
 - 17. In the **Customer Reference Number** field, enter the value for customer reference number.
- 18. From the **Credit Available By** list, select the appropriate option.
- 19. In the Credit Available With field:
 - a.If you select SWIFT Code option,
 - i. In the SWIFT code field, enter the SWIFT code or select it from the lookup.
 - ii. Click Verify to fetch bank details based on Bank Code (BIC).
 - b. If you select Bank Address option:
 - i. In the Bank Name field, enter the name of the issuing bank.
 - ii. In the Address field, enter the address of the issuing bank.
- 20. Click Add Another Draft to add new draft details if required.

OR

Click *to remove already added draft.*

OR

Click **Continue** to save the details entered and proceeds to next level of details.

- a. If you click Add Another Draft;
 - i. In the **Tenor** field, enter the appropriate value.
 - ii. From the Credit Days From list, select the appropriate option.



- iii. In the Drawee Bank field, enter the bank name.
- iv. In the Draft Amount field, enter the appropriate value.
- 21. Click Next or click the Goods and Shipment Details tab.

The Goods and Shipment Details tab appears in the Letter of Credit Initiation screen. OR

Click Initiate LC. The transaction is saved and the Letter of Credit Initiation – Verify screen appears.

OR

Click **Save As Draft**, system allows transaction details to be saved as a template or draft. (For more details, refer **Save As Template** or **Save As Draft** sections.) OR

Click **Back** to go back to previous screen.

OR

Click **Cancel** to cancel the transaction. The **Dashboard** appears.

22. Click Letter of Credit Initiation - Shipment Details tab.

5.4.2Letter of Credit Initiation - Goods and Shipment Details tab

This tab captures the Shipment details of the Islamic LC application process.

Initiate Islamic Letter of Credit - Goods and Shipment Details tab



= 🕼 futura bank Search	Q	↓ Welcome, OBDX maker ↓ Last login 10 Feb 04-41 PM
Initiate Islamic Letter of Co GOODCARE PLC ***044	edit	
LC Details	Goods and Shipment Details	
Ø Goods and Shipment Details	43P	
Occuments and Conditions	Partial Shipment	
⊘ Linkages	Allowed V	
⊘ Instructions	43T	
⊘ Takaful	Trans-shipment Allowed V	
⊘ Charges	44A	
⊘ Attachments	Place of Taking in Charge/Dispatch from	
	London	
	44E	
	Port of Loading/Airport of Departure	
	44F	
	44F Port of Discharge/Airport of Destination	
	London	
	448	
	Place of Final Destination/For Transportation Mumbai	
	44C / 44D Shipment	
	Date Period	
	09 Feb 2022	
	Goods Goods Description	Quantity Cost/Unit Gross Amount
	1 MACHINE AS PER ORDER N MACHINE1 V	4 1200 D
	+ Add Goods	
	Next Save As Draft Cancel Back	

Field Name	Description
Partial Shipment	Indicates whether partial shipments are allowed under the Islamic LC.
	The options are:
	Allowed - Allowed under the documentary credit
	 Not Allowed - Not allowed under the documentary credit
	 Conditional - Conditional based on conditions specified elsewhere in the message



Field Name	Description
Trans-shipment	Indicates whether trans-shipments are allowed under the Islamic LC.
	The options are:
	Allowed - Allowed under the documentary credit
	Not Allowed - Not allowed under the documentary credit
	 Conditional - Conditional based on conditions specified elsewhere in the message
Place of Taking in Charge/ Dispatch From	The place of receipt from where shipment will be done.
Port of Loading/ Airport of Departure	The port of loading or airport of departure to be indicated on the transport document.
Port of Discharge/ Airport of Destination	The port of discharge or airport of destination to be indicated on the transport document.
Place of Final Destination/ For Transportation	The place of dispatch or taking in charge of the goods or loading on board.
Shipment Period	The period of shipment during which the goods are to be loaded on board /dispatched /taken in charge.
Shipment Date	The latest date for shipment loading goods on board/ dispatch/ taking in charge.
	The Latest Date for Shipment should not be later than the Islamic LC Expiry Date.
	Note: It is mandatory to enter the values either in the Latest Shipment Date or Shipment Period field.
Goods	

Section to add or remove the goods traded under the Islamic LC.

Sr No	Serial Number.
Goods	The type of good being shipped has to be chosen.
Description	The description about the goods.
Quantity	The quantity of goods.
Cost/Unit	The number of units of the good covered under the Islamic LC.



Field Name	Description
Gross Amount	The gross amount under the Islamic LC.
23. From the Parti	al Shipment list, select the appropriate option.
24. From the Tran s	s-shipment list, select the appropriate option.
25. In the Place of the goods are t	Taking in Charge/ Dispatch From field, enter the name of the place where to be received.
26. In the Port of I of goods.	_oading/ Airport of Departure field, enter the name of the place for delivery
27. In the Port of I loading on boa	_oading field, enter the port of dispatch or taking in charge of the goods or rd.
28. In the Port of I goods.	Discharge/ Airport of Destination field, enter the port of discharge of the
29. In the Place of the goods.	Final Destination/ For Transportation field, enter the place of dispatch of
dispatch/ taking OR	
In the Shipme loaded on boar	nt Period field, enter the period of shipment during which the goods are to be rd.
31. In the Goods s	section,
a. From the Go	ods list, select the goods being shipped.
b. In the Descr i	iption of Goods field, enter the description of the goods traded under the LC.
c. In the Quant	ity field, enter the number of units of the goods traded under the Islamic LC.
d. In the Cost/L	Jnit field, enter the price per unit of the goods traded under the Islamic LC.
e. In the Gross	Amount field, enter the gross amount traded under the Islamic LC.
f. Click Add Go OR	bods to add new good if required.
Click 🔟 to OR	remove goods that are already added.
OR	ave the entered details and proceed to the next level.
(For more deta OR	Draft , system allows transaction details to be saved as a template or draft. ils, refer Save As Template or Save As Draft sections.)
OR	ments and Conditions tab. The back to previous screen.
OR	b cancel the transaction. The Dashboard appears.
	slamic Letter of Credit - Documents and Conditions tab.



5.4.3 Initiate Islamic Letter of Credit - Documents and Conditions tab

This tab includes the INCO terms (International Commercial Terms) and required document details along with the clauses list related to the documents. The document list on this tab are populated based on the default LC product(s) mapped which is conventional as well as Islamic. It also provides an option to add a additional conditions in which corporate user can enter the details to have a clause customized to his/her requirement.

= log futura bank Search	Q,	Last login 10 Feb 02 54 PM
Initiate Islamic Letter of Cre GOODCARE PLC ***044	dit	
 LC Details Goods and Shipment Details 	49A Select Documents You can manage and save customized clause and identifiers here. Clause Maintenance.	Search
O Documents and Conditions	✓ Name of Document ✓ Original ✓ Numt Copie	ber of V Clause V
⊘ Linkages	Invoice 0 / 0	0 View / Edit Clauses
Instructions Takaful	□ Sea Way 0 / 0	0 View / Edit Clauses
⊘ Charges	Insurance 0 / 0	0 View / Edit Clauses
@ Attachments	Air Way 0 / 0	0 View / Edit Clauses
	Additional Conditions Condition Code 🗸 Identifier 🗸 I	Codes and Description Description V V <clob></clob>
	77BACPREFUSL Please Select Add Condition 40 Documents to be presented within/beyond days after the date of shipment but within val 21 Incoterms Cost and Freight (named destination port) Next Save As Draft Cancel Back	ildry of this credit

Initiate Islamic Letter of Credit - Documents and Conditions tab

Field Description

Field Name	Description

Select Documents

Documents list have the list of documents with check boxes to choose along with the number of original or copies submitted and clauses they cater too.

Checkbox Displays the documents that you have selected from the list.

The selected documents are to be a part of the initiated Islamic LC. It needs to be checked in order to select it.



Field Name	Description
Name of Document	Name of the document to be sent along with the Islamic LC.
Original	The required number of original documents required for the selected document. It is provided as m/n , where m out of n available documents would be submitted to bank.
Number of Copies	The required number of copies required for the selected document.
Clause	The clauses maintained in the bank application for each of the conventional as well as Islamic document. A document can have multiple clauses.
View Clause	The link to view the clause maintained in the bank application for each of the document or to modify as per needs.
View Clause	

View Clause

This section appears if you select a document and click the **View Clause** link. In this section a user can view already maintained clause or can modify them as per his needs. User can select the pre-maintained clause using the identifiers under each clause.

In a blank clause, corporate user can enter the details to have a clause customized to his/her requirement.

Selected	The clauses that you have selected from the Clause List . The selected clauses related documents are to be attached to the selected document.	
Clause	The name of the clause.	
Clause Description	n The description and number of the selected clause.	
Additional Conditions		
Condition Code	The additional condition code of the documentary credit.	
Identifier	The maintained identifier of the conditions of the documentary credit.	
Description	The description of further conditions of the documentary credit.	
Reference This section appears if you select a document and click the Refer Codes and Description link.		

Name of Condition	The name of the condition of the documentary credit.
Description of Condition	The description of the documentary credit.



Field Name	Description
Documents to be presented within /beyond days after	The number of days after the date of shipment when the documents will be presented to bank.
the date of shipment but within validity of this credit	Note: On adding these days to the date of application, it should be within validity period.
Incoterm	Indicates the INCO terms for the LC application.

- and clauses. In the **Document List** section, select the required document to be a part of the Initiated LC.
- 35. In the **Original** field, enter the number of originals required for the selected document.
- 36. In the **Number of Copies** field, enter the number of copies required for the selected document.
- 37. In the Clauses section, list of clauses for each document will be listed and a check box is available against various clauses, user can choose amongst various clauses. Select the required clauses for each selected document and click the <u>View/ Edit Clauses</u> link. The View Clause overlay screen appears, if the clause is already maintained. OR

Click the ^{III} icon to delete the clause.

View Clause

View Cla	luse				X
Clause		Identifier		Description	
				Invoice of shipment	
INVCOM	\checkmark	Please Select	\sim		Î
Add Clause					
Submit	Reset				

- a. From the **Clause** list, select the appropriate clause.
- b. From the Identifier list, select the identifiers maintained under the clause.
- c. In the **Clause Description** field, view and modify the description of the clause, if required.
- d. Click **Submit**. The clause description are saved. OR
 - Click **Reset** to reset and discard the changes. OR

Click the Add Clause link to add a new clause.



38. Click **Add Document** link to add more document details. OR

Click the ^{IIII} icon to delete the document details.

- 39. In the **Additional Conditions** section, select the code from the **Condition Code** list. The description mapped to the condition code appears in the Description field. You can also edit the description as required.
- 40. From the Identifier list, select the appropriate option.
- 41. Click Refer Codes and Description link to view the list of codes and their descriptions.
- 42. In the **Documents to be presented within/ beyond days after the date of shipment but within validity of this credit** field, enter the number of days.
- 43. From the **Incoterm** list, select the appropriate option.
- 44. Click **Next** to save the entered details and proceed to the next level.

OR Click **Save As Draft**, system allows transaction details to be saved as a template or draft. (For more details, refer **Save As Template** or **Save As Draft** sections.) OR Click **Back** to go back to previous screen. OR Click **Cancel** to cancel the transaction. The **Dashboard** appears.

45. Click Linkage tab. The Linkage tab appears in the Letter of Credit Initiation screen.

5.4.4 Initiate Islamic Letter of Credit - Linkages tab

This tab allows the user to view the default percentage of collateral and the corresponding amount of cash collateral as maintained at back office and can edit the same.

The user has options to attach multiple accounts and indicate the contribution amount or percentage of the total collateral amount. This will be based on the mapped settlement accounts for user. User can add the cash collaterals in transaction currencies only, however customer account can be in any currency. He will get to see the exchange rate in cases where transaction currency and settlement account currency is different.

User will be shown the sum of all linkages for easy reference.



		Viewer 🗸 🛛 ATM & Branch Locator Ei
= 🏟 futura bank 🛛 search	Q	لِ Welcome, obdx checker المحمد للمحمد المحمد ا المحمد المحمد المحم المحمد المحمد ال
Initiate Islamic Letter of C GOODCARE PLC ***044	redit	
LC Details	Linkages	
Goods and Shipment Details	Cash Collateral Linkages	
Documents and Conditions	Currency Description	
⊘ Linkages	GBP V Cash Collateral Amount	
⊘ Instructions		
⊘ Takaful	Percent Collateral Amount 20 GBP0.00 Sr. Contribution Amount Contribution Exch	hange Contribution amount
⊘ Charges	No. Contribution Amount Contribution Exce No. for Collateral Percentage Rate	
⊘ Attachments	1 XXXXXXXXXXXX GBP 0 60 1 Balance: GBP 1.000,000,000,00	GBP 0.00
	+ Add Account	
	Total Collateral Amount GBP 0	0.00
	Select Deposits	
	No Account Number Amount Tr	mount in ransactional Maturity Date urrency
	1 x0000000000000 GBP0.00 Balance: GBP13.000.00	24 Dec 2021 👔
	+ Add Account Total	
	Disclaimer: The total amount transactional currency may vary as per the rate applied during transact Next Save As Draft Cancel Back	tion by the bank.
c	opyright © 2006, 2020, Oracle and/or its affiliates. All rights reserved. [SecurityInformation] Terms and Conc	ditions

Letter of Credit Initiation - Linkages tab

Field Name	Description				
Cash Collateral Linkag	es				
Select Currency	The contract currency of cash collateral as maintained at back office.				
	The user can change the currency.				
Description	The description of collateral linkage.				
Percent	Percentage of LC to be used as collateral – as maintained at OBTF.				
Collateral Amount	Amount to be used as Collateral for LC.				
Sr. No.	The serial number of the schedule record.				
Account Number	The accounts that are mapped to the user.				
Contribution Amount for Collateral	The amount to be used from the selected account towards the collateral.				



Field Name	Description
Contribution Percentage	Percentage of the total collateral to be taken from the selected account.
Exchange Rate	If the selected account is in another currency from that of contract's currency the exchange rate between them is to be displayed.
Contribution amount in Account currency	The amount to be contributed from selected account in the account's currency.
Total	The total collateral amount.
Deposit Linkages	
Account Number	The deposit account that has to be mapped to the transaction.
Amount	The amount that is to be linked for the transaction, and partial linkages to be supported.
Amount in Transactional Currency	The tentative equivalent amount in transactional currency.
Maturity Date	The maturity date of the deposit.

- 46. From the **Currency** list, select the contract currency, if you want to change the default currency.
- 47. From the **Account Number** list, select the appropriate account that has to be mapped to the transaction.
- 48. In the Contribution Amount for Collateral field, enter the contribution collateral amount.
- 49. In the Contribution Percentage, enter the value for contribution percentage. Click the Add Account link to add multiple cash collateral linkage. OR

Click Delete to delete the cash collateral linkage.

- 50. In the Deposit Linkage section, select the appropriate deposit account from the Account Number list that has to be mapped to the transaction.
- 51. In the **Amount** field, enter the amount that is to be linked for the transaction.

52. Click **Next** to save the entered details and proceed to the next level. OR Click Save As Draft, system allows transaction details to be saved as a template or draft. (For more details, refer Save As Template or Save As Draft sections.) OR Click **Back** to go back to previous screen. OR Click Cancel to cancel the transaction. The Dashboard appears.



53. Click the **Instructions** tab. The **Instructions** tab appears in the **Islamic Letter of Credit Initiation** screen.

5.4.5Initiate Islamic Letter of Credit - Instructions tab

This tab includes the miscellaneous information such as Advising Bank SWIFT ID, Charges Borne By, and Instructions to the bank (not forming part of Islamic LC).

Initiate Islamic Letter of Credit - Instructions tab

	Vie	ewer V ATM & Branch Locator	English 🗸
E lipfutura bank search	Q. (2	Welcome, OBDX maker Last login 10 Feb 05:25 PM	/
Initiate Islamic Letter of Cre	dit		
GOODCARE PLC ***044			
LC Details	Instructions		
Goods and Shipment Details	Advising Bank		
Documents and Conditions	CITIGB2LRRR CITIGB2LRRR CITIGB2LRRR		
Linkages	new diamond area		
⊘ Instructions	Advise Through Bank		
⊘ Takaful	CITIGB2LB9B CITI BANK CITIGB2LB8B		
⊖ Charges	Plot no 21 Reset		
⊘ Attachments	496		
	Special Payment Conditions for Beneficiary		
	49H		
	Special Payment Conditions for Bank Only		
	49		
	Confirmation Instructions		
	Confirm O May Add O Without		
	58A Requested Confirmation Party		
	Advising Bank V		
	722		
	Sender to Receiver Information		
	710		
	Charges		
	Special Instructions rem		
	len i		
	Standard Instructions Kindly go through all the Standard Instructions		
	Kindly go through all the Standard Instructions		
	Next Save As Draft Cancel Back		
Сор	yright © 2006, 2020, Oracle and/or its affiliates. All rights reserved. [SecurityInformation] Terms and Conditions		



Field Name	Description					
Advising Bank	The option to select the mode of advising bank.					
	The options are:					
	SWIFT Code					
	Name and Address					
Lookup SWIFT	Search and select the SWIFT code of the advising bank, available in the application.					
Code	This field is enabled if the SWIFT Code option is selected in the Advising Bank field.					
SWIFT code Look u	ıp					
The following fields a	appear on a pop up window if the Lookup SWIFT Code link is clicked.					
Swift Code	The facility to lookup bank details based on SWIFT code.					
Bank Name	The facility to search for the SWIFT code based on the bank name.					
Country	The facility to search for the SWIFT code based on the country.					
City	The facility to search for the SWIFT code based on city.					
SWIFT Code Looku	p - Search Result					
Bank Name	The names of banks as fetched on the basis of the search criteria specified.					
Address	The complete address of each bank as fetched on the basis of the search criteria specified.					
SWIFT Code	The list of SWIFT codes as fetched on the basis of the search criteria specified.					
Name and Address	Name and address of the advising bank.					
	This field is enabled if the Name and Address option is selected in the Advising Bank field.					
Bank Name	Enter the name of the advising bank.					
Bank address	Enter the complete address of the advising bank.					
Advising Through	The option to select the mode of advising through bank.					
Bank	The options are:					
	SWIFT Code					
	Name and Address					



Field Name	Description						
Lookup SWIFT	Search and select the SWIFT code of the advising bank, available in the application.						
Code	This field is enabled if the SWIFT Code option is selected in the Advising Through Bank field.						
Bank Name	Enter the name of the advising bank.						
	This field is enabled if the Name and Address option is selected in the Advising Through Bank field.						
Bank address	Enter the complete address of the advising bank.						
	This field is enabled if the Name and Address option is selected in the Advising Through Bank field.						
Special Payment Conditions for Beneficiary	User can input special payment conditions applicable to the beneficiary, for example, post financing request/ conditions.						
Special Payment Conditions for Bank Only	User can input special payment conditions applicable to bank without disclosure to the beneficiary, for example, post-financing request /conditions.						
Confirmation	The confirmation instructions for the requested confirmation party.						
Instruction	The options are:						
	 May Confirm - The requested confirmation party may add its confirmation to the credit 						
	 Confirm - The requested confirmation party is requested to confirm the credit 						
	Without - No confirmation is requested						
Requested	Bank which is requested to add its confirmation or may add its confirmation.						
Confirmation Party	The options are:						
	Advising Bank						
	Advise Through Bank						
	Confirming Bank						
	This field is enabled if the May Confirm or Confirm option is selected in the Confirmation Instruction list.						



Field Name	Description
Confirming Bank	Indicates the confirming party is the Confirming bank.
	The options are:
	Swift Code
	Bank Address
	This field is enabled if the Advise Through Bank or Confirming Bank option is selected.
Swift Code	The Swift code of the confirming bank or Advise through Bank.
	This field is enabled if the Swift Code option is selected.
Bank Name	Name of the confirming bank or Advise through Bank.
	This field is enabled if the Bank Address option is selected.
Bank Address	Address of the confirming bank or Advise through Bank.
	This field is enabled if the Bank Address option is selected.
Sender to Receiver Information	The additional information for the receiver.
Charges	Specify charges to be borne by the beneficiary.
Special Instructions	Specify the special instructions for the bank users.
Standard Instructions	View the maintained standard terms and conditions by bank.

- 54. In the Advising Bank field, select the appropriate option.
- 55. If you select **Swift Code** option, use the lookup and select the right swift code. OR
 - If you select Name and Address option:
 - i. In the Name field, enter the name of the advising bank.
 - ii. In the Address (1-3) field, enter the address of the advising bank
- 56. In the Advising Through Bank field, select the appropriate option.
- 57. If you select **Swift Code** option, use the lookup and select the right swift code. OR

If you select Name and Address option:

- i. In the Name field, enter the name of the advising bank.
- ii. In the Address (1-3) field, enter the address of the advising bank
- 58. In the Advising Through Bank field, select the appropriate option.



i. If you select **Swift Code** option, use the lookup and select the right swift code. OR

If you select **Bank Address** option, enter the bank name and address.

- 59. In the **Sender to Receiver Information** field, enter the additional information for the receiver.
- 60. Click Next to save the entered details and proceed to the next level.
 - OR

Click **Back** to go back to previous screen.

OR

Click Cancel to cancel the transaction. The Dashboard appears.

5.4.6 Initiate Islamic Letter of Credit - Takaful tab

This tab provides the insurance detail to the users. User can view the name of the Insurance Company by searching one of the listed companies. Further he can search the policy number and view the details such as cover date and expiry date along with the amount covered. The policy should be shared with back office for maintenance prior to this.

As part of the initiation, he will have an option to upload any insurance related document with the application as part of general attachments.

Initiate Islamic Letter of Credit - Takaful tab

E futura bank Search		Q					Ĺ	Welcome, OBDX ma Last login 10 Feb 06:10 PM	$^{ m ker} \! \! \! \! \! \! \! \! \! \! \! \! \! \! \! \! \! \! \!$
Initiate Islamic Letter of Cre GOODCARE PLC ***044	dit								
LC Details	Takaful								
Goods and Shipment Details	Search			Q,					
Documents and Conditions	\sim	Policy Number	\sim	Company Name	\vee Country \vee	Cover V Date	Expiry V Date	Amount 🗸	
Linkages	۲	ANZ1		ING GLOBAL		05 May 2021	24 May 2027	GBP10,000,000.00	
Instructions	0	POLICY1		ING GLOBAL			25 May 2023	GBP4,000,000.00	
© Takaful © Charges	0	POLICY2		Bajaj Alianz		05 Apr 2023	13 May 2023	GBP6,000,000.00	
 Charges Attachments 	Page	1 of 1	(1-3	of 3 items)	K ← 1 → >				
	Clear Sele	ction							
	Next	Save As Draft		Cancel Ba	ck				

Field Name	Description
Search	The option to search the insurance.
Select	The option to select the insurance record.



Field Name	Description
Policy Number	The policy number of the insurance.
Company Name	The name of the insurance company.
Country	The country for the insurance.
Cover Date	The date up to which the insurance is covered.
Expiry Date	The expiry date of the insurance policy.
Amount	The insurance amount.

- 61. In the **Search** field, enter the search phrase to search the insurance policy.
- 62. Click **Select** to select the desired insurance record. OR

 $\label{eq:Click} \mbox{Clear Selection} \ \mbox{to clear the selection}.$

- 63. Click **Next** to save the entered details and proceed to the next level.
- 64. Click the **Charges** tab.

Click **Save As Draft**, system allows transaction details to be saved as a template or draft. (For more details, refer Save As Template or Save As Draft sections.)

5.4.7 Initiate Islamic Letter of Credit – Charges Tab

This tab defaults the charges details, if charges, commissions and taxes are available under the product. The user can select the account number from the demand deposit and corporate deposits account list that displays the account number along with the account name, account currency and account branch.

The user can view the Split Charges & Commissions in Islamic Import LC Issuance to see how much will be borne by him and how much by the other parties.



Charges

							ATM &	Branch Locator	English 🔻
ΞØ	futura bank			Search	Q	(128)	oc	Welcome, Obdx Last login 11/19/22, 11:0	
	Initiate Islamic Letter of Credit Gloria Rodrigues ***044								
	LC Details	Charges						Split Charge	
	 Goods and Shipment Details Documents and Conditions 	Account No		Description of Charges				Amount	
	 Documents and Conditions Linkages 	Total Charges							
	Instructions	Account No		Description of Taxes				Amount	
	 Takaful Charges 								
	© Attachments	Commissions Account No	Descri	iption of Commissions				Amount	
		Next Save As Draft Ca	ancel	Back					(
		Copyright © 2006, 2020, Oracle and/or its at	ffiliates. A	NI rights reserved. [SecurityInformation] Terms and Conditions					•

Field Name	Description
Charges	
Account No	The account which will be charged for the specific charge.
Description of Charges	The description of the charges.
Amount	The amount that is maintained under the charge.
Total Charges	Displays the total charge that will be levied in the transaction.
Taxes	
Account No	The account to be earmarked for taking the Taxes.
Description of Taxes	Displays the description of taxes applicable.
Amount	Displays the amount of taxes.
Total Taxes	Displays the total tax amount.
Commissions	



Field Name	Description
Account No.	The account from which the commission will be taken.
Description of Commissions	Displays the description commission applicable.

Total Commission Displays the total commission amount.

- 65. In the Charges section, select the appropriate account, from the Account No. list.
- 66. Click **Split Charges** link on the top right corner of the screen, if you want to split the charges.

The Initiate Letter of Credit – Charges screen appears with split charge details.

Charges – Split Charges

The user can enter the split percentage borne by them. System defaults the split percentage as 50. The user can view the actual value that is to be paid by him in the 'Split Amount Bourne by You' field.

futura bank			Search		Q 400	Welcome, Obdx che Last login 11/19/22, 11:01 AM
Initiate Islamic Letter of Cr	edit					
Gloria Rodrigues ***044						
LC Details						Reset
Goods and Shipment Details	Charges					
Documents and Conditions	Split Required	Account No	Description of Charges	Charge Amount	Split Percentage Borne by You	Split Amount Borne by You
	Total Charges					
Linkages	Taxes					
Instructions	Account No		Description of Taxes			Amount
🔮 Takaful	Account No		Description of taxes			Amount
⊘ Charges	_					
 Attachments 	Commissions					
	Split Required	Account No	Description of Commission	Commission Amount	Split Percentage Borne by You	Split Amount Borne by You
	Total Commission					
	Next Save	As Draft Cancel	Back			
			-			

Field Name	Description
Charges	
Split Required	Select the check box for which split of charge is required.



Field Name	Description
Account No.	Displays the account number for levying Cancellation Charges / Import Advice Charges.
Description of Charges	Displays the reason/ narration of charges levied for various LC processes.
Charge Amount	Displays the amount of charges.
Split Percentage Borne by You	The system defaults the split percentage that is to be paid by you, which is 50. The user can change the value.
Split Amount Borne by You	Displays the split amount that is to be paid by you.
Total Charges	Displays the total charge amount.
Taxes	
Account No.	Debit account number of the applicant.
Description of Taxes	Displays the description of taxes applicable.
Amount	Displays the amount of taxes.
Total Taxes	Displays the total tax amount.
Commissions	
Split Required	Select the check box for which split of commission is required.
Account No.	Debit account number of the applicant.
Description of Commissions	Displays the description of commissions.
Commission Amount	Displays the amount of commission.
Split Percentage	The system defaults the split percentage that is to be paid by you, which is 50.
Borne by You	The user can change the value.
Split Amount Borne by You	Displays the split commission amount which is to be paid by you.



Field Name	Description
Total Commissions	Displays the total commission amount.

- 67. In the **Charges**, **Taxes**, and **Commissions** section, select the appropriate account, from the **Account No**. list.
- 68. In the Split Percentage Borne by You field, edit the value, if required.
- 69. Click Next to save the entered details and proceed to the next level.

OR Click **Save As Draft**, system allows transaction details to be saved as a template or draft. (For more details, refer **Save As Template** or **Save As Draft** sections.) OR

Click the **Attachments** tab.

OR

Click **Back** to go back to previous screen.

OR Click **Cancel** to cancel the transaction. The **Dashboard** appears

70. Click the **Attachments** tab. The Attachments tab appears in the **Initiate Islamic Letter of Credit** screen.

Note: If there is a Relationship pricing maintained for the customer, the same would be reflected in the charges instead of the standard pricing.

5.4.8 Initiate Islamic Letter of Credit - Attachments tab

Displays the list of documents presented to initiate the Islamic LC. The document list on this tab are populated based on the default Islamic LC product mapped.

To Attach Documents:

Attachments tab - Upload Document

≡ Ipfutura bank search		← → · ↑ 🖡 « Orade Content » OBTFPM »	✓ U
Initiate Islamic Letter of Cr	edit	Organize • New folder	II - 🔟 🕜
GOODCARE PLC ***044		Program Files Q3-21 Program Files Q4	
LC Details	LC Attachments	ProgramData temp	
Goods and Shipment Details	Drag and Drop	Users	Guide=GUID-A560C4E0-6439-4271-9EFF-223DAF1
Documents and Conditions	Select or drop files here.	Windows OBTEPM.txt	
Linkages	File size should not be more than 5 MB. Support	Adda da	Process Management Release 14.4.0.0.DOCX
Instructions		For Upload_	
Takaful	Save As Template Ves No	For Upload_	
Charges		I New Standa ✓	
⊘ Attachments	Access Type O Public Private	File name: LetterofCredit.txt	All Files (*.*) Open Cancel
	Template Name testislamic1	8	
	I accept the Terms & Conditions		

Attachments tab - Uploaded Document



		Viewer	~ A	TM & Branch Locator	English 🗸
= 🏚 futura bank Search	٩,	A 114	Welcor Last login	ne, OBDX maker 🗸 10 Feb 07:09 PM	,
Initiate Islamic Letter of Credi GOODCARE PLC ***044	t				
LC Details	LC Attachments				
 Goods and Shipment Details Documents and Conditions 	Drag and Drop +				
 Linkages Instructions 	File size should not be more than 5 MB. Supported files: JPEG, JPG, JOC, PDF, TXT, ZIP. Multiple files can be uploaded at a time LetterofCredit.txt GUARANTEE V Audhar Card V Add Remarks	ne.			
Takaful	Upload Delete All				
 Charges Attachments 	Uption University of Save As Template				
	Yes O No No				
	Access Type O Public Private				
	Template Name testIslamict I accept the Terms & Conditions				
	Preview Draft Copy				
	Submit Save As Draft Cancel Back ① Displayed Local currency amount is indicative and actual amount may differ. Image: Concern and C				
	 Organizzati contents y annount a massaire and scalad BINMIT flag Ultra. 				
Copyrig	ht © 2006, 2020, Oracle and/or its affiliates. All rights reserved. [SecurityInformation Terms and Conditions				

Field Name	Description
Drag and Drop	Click to browse and select the file to be uploaded or drag and drop the file to be uploaded.
Document Name	Displays the name of the attached documents.
	Displays the link to download the attached document.
Document Category	Displays the category of the document uploaded.
Document Type	Displays the type of the document uploaded.
Add Remarks	Displays the notes added, if any, for attaching the document.
	Click the icon to remove the attached document-



Field Name	Description				
Save as Template	Options to save the transaction as template.				
	The options are:				
	• Yes				
	• No				
Access Type	Indicates the type of access for the template.				
	The options are:				
	Public				
	Private				
	This field is enabled if the Yes option is selected in Save as Template.				
Template Name	The name using which template is stored and can be used in future.				
computer.	Drop to browse and select the required document present on your cument popup window appears.				
	red document present on your computer to upload.				
•	upload document. The Attach Documents tab appears along with list of				
Click 🔟 to ren	nove the attached document.				
OR Click Delete All	to delete all the attachments.				
a. In the Save a	s Template field, select Yes , if you want to save the transaction as template.				
b. If you select Y	/es,				
i. In the A	Access Type field, select the appropriate option.				
ii. In the T	emplate Name field, enter the name of the template.				
74. Select the Term	ns and Conditions check box to accept the Terms and Conditions.				
75. Click Preview Draft Copy to have a preview of draft.					
76. Click Submit. The transaction is saved and the Initiate Islamic Letter of Credit – Review screen appears. OR					
	Draft , system allows transaction details to be saved as a template or draft. Is, refer Save As Template or Save As Draft section.)				
•	o back to previous screen.				
OR Click Cancel to	cancel the transaction, The Dashboard appears.				



77. The review screen appears. It displays all the 4 sections with their respective fields namely Letter of Credit details, Shipment Details, Documents, Instructions, and Attachments with an option to edit them individually.

Verify the details, and click **Submit**. OR Click **Back** to go back to previous screen. OR

Click **Cancel** to cancel the transaction. The **Dashboard** appears.

78. The success message initiation of LC creation appears along with the reference number. Click **OK** to complete the transaction.

5.5 Initiate Back to Back Islamic Letter of Credit

Using this option, the user can initiate a Back to Back Islamic Letter of Credit (LC) in the application. This LC reduces the fund constraints problems of the exporter by providing the opportunity to open the LC against Export LC and to pay after getting the export proceeds.

The application will do the Amount and Expiry Date Validation with the underlying Export LC while listing the export LCs where Back to Back Islamic LC can be initiated.

System validates that Back to Back Islamic LC should not have maturity date/ tenor date/ expiry date greater than that in parent LC and the application amount of Back to back should not be more than parent export LC.

Once submitted by user, the application would be available in OBTFPM for bank user to process. The created LC will be available along with other initiated Import LCs and also available in application tracker for tracking purpose.

To initiate the Back to Back Islamic LC:

1. In the Initiate Letter of Credit - Back to Back Search Results screen, click **the Reference Number** link. The **Initiate Islamic Letter of Credit Back to Back** screen.



9 futura bank		Search		Q. 40 Welcome, Obdx ch Last login 8/11/22, 6:18 PM
Initiate Islamic Letter of Cr	edit			
GOODCARE PLC ***044				
⊖ LC Details	LC Details			
⊘ Goods and Shipment Details	Linked LC number PK1ELIC211250505			Limits
O Documents and Conditions	50 Applicant Name			Party ID:GOODCARE PLC Reset
⊘ Linkages	NATIONAL FREIGHT CORP	*		
© Instructions				0.08
	Address PKBANK71XXX			0.0B Available Limit
⊘ Takaful	Country United Kingdom			Utilized Sanctioned
⊘ Charges	Address			GBP GBP 30,022,355.0 999,999,999,9
⊘ Attachments	12 King Street Jane no 4			7 99.00 View Limit Details
	London Country			
	United Kingdom			
	40A Type of Documentary Credit			
	 Transferable Non Transferable 			
	LC Type			
	○ Sight	ment		
	Revolving			
	🔾 Yes 💿 No			
	Select Product			
	LIUN - Islamic Import LC Usance Non Rev	or Q		
	31D	Place of C		
	Date of Expiry 8/3/21	Place of Expiry		
	5(1.5) L	LUILLUI		
	59 Beneficiary Details			
	Existing O New			
	Beneficiary Name			
	Mghector	-		
	Address Add1			
	Add2 Add3 Country			
	India			
	328 LC Amount			
	GBP GBP 100.00			
	LC Amount Tolerance			
	Under(%)	Above(%)		
	10	10		
	Tatal Evenes			
	Total Exposure GBP 110.00			
	390			
	Additional Amount Covered			
	41A Credit Available By			
	Acceptance	•		
	Credit Available With			
	CITIGB2LRRR CITIBANK IRELAND			
	CITIGB2LRRR new diamond area			
	Reset			
	42C			
		12		
	1 10		Demo Bank	GBP 100.00
	Add Another Draft			
	Next			
	Next Save As Draft Cancel			

Initiate Back to Back Islamic Letter of Credit



Field Name	Description			
Linked LC Number	Displays the linked Export LC reference number.			
Applicant Name	Displays the LC applicant name based on the selected party ID.			
Address	Displays the LC applicant address.			
Limits	Indicates the available limits for Accountee under the selected Line. The limit details are also represented in a graphical manner with available, sanctioned and utilized limit details for the users.			
View Limit Details	Click the link to open the Facility Summary screen.			
Country	Displays the country of the LC applicant.			
Type of Documentary Credit	Move the slider to select the type of documentary credit. The type of documentary credit are: • Transferable • Non Transferable			
LC Туре	The type of LC. The options are: • Sight • Usance • Mixed Payment			
Revolving	Indicate whether the product is revolving or not. The options are: • Yes • No			
Select Product	The LC product to be selected.			
Date of Expiry	The expiry date of the LC. The expiry date must be later than the application date.			
Place of Expiry	The place where LC would expire.			



Field Name	Description
Beneficiary Details	The beneficiary type. The options are: • Existing • New The name of the LC beneficiany
Beneficiary Name	The name of the LC beneficiary. This field allows the user to select the beneficiary name from drop-down, if Existing option is selected in the Beneficiary Details field. This field allows the user to enter the beneficiary name if New option is selected in the Beneficiary Details field.
Address	The address of the LC beneficiary. This field is enabled to enter the address details, if New option is selected in the Beneficiary Details field.
Country	The country of the LC beneficiary. This field is enabled to enter the country name, if New option is selected in the Beneficiary Details field.
LC Amount	The currency under which the LC can be issued. Indicates the amount for the Letter of Credit.
LC Amount Tolerance	 The tolerance relative to the documentary credit amount as a percentage plus and/or minus that amount. Enter the values for: Under (-) % Above (+) %
Total Exposure	Displays the total LC amount including the positive tolerance, with the currency.
Additional Amounts Covered	This field specifies any additional amounts available to the beneficiary under the terms of the credit, such as insurance, freight, interest, etc.
Credit Available By	Indicates the manner in which credit is available when the bank is authorized to pay, accept, negotiate or incur a deferred payment undertaking for the credit. The options are: • Acceptance • Deferred Payment • Mixed Payment • Negotiation • Sight Payment



Field Name	Description
Negotiation/ Deferred	Indicates the details of Negotiation/ Deferred Payment.
Payment Details	This field is enabled if the Negotiation/ Deferred Payment option is selected in the Credit Available By field.
Mixed Payment Details	Indicates the details of mixed payment.
	This field is enabled if the Mixed Payment option is selected in the Credit Available By field.
Credit Available With	Indicates the details of Bank where credit would become available. It is captured by Bank's SWIFT code.
	The options are:
	SWIFT Code
	Bank Address
Lookup SWIFT Code	Select the SWIFT code of the issuing bank.
	This field is enabled if the SWIFT Code option is selected in the Credit Available With field.
SWIFT code Look up	
The following fields appear on a	a pop up window if the Lookup SWIFT Code link is clicked.
Swift Code	The facility to lookup bank details based on SWIFT code.
Bank Name	The facility to search for the SWIFT code based on the bank name.
Country	The facility to search for the SWIFT code based on the country.
City	The facility to search for the SWIFT code based on city.
SWIFT Code Lookup - Search	Result
Bank Name	The names of banks as fetched on the basis of the search criteria specified.

Address The complete address of each bank as fetched on the basis of the search criteria specified.

SWIFT CodeThe list of SWIFT codes as fetched on the basis of the search criteria
specified.

Bank DetailsName and Address of the bank where credit would be available.This field is enabled if the Bank Address option is selected in the Credit
Available With field.



Field Name	d Name Description					
Drafts section						
Note: Click for the to add new draft.	premove any draft added earlier to the LC application. Click Add Another Draft					
Serial Number	The serial number of drafts to be drawn under the documentary credit.					
Tenor	The tenor of drafts to be drawn under the documentary credit.					
Credit Days From	The date from which the draft tenor is to be counted. Indicates the date type from which the draft tenor is to be counted.					
	The options are:					
	Invoice Date					
	B/L Date					
	Others					
Drawee Bank	The drawee bank of the LC.					
Draft Amount	The various drafts amount for the LC application.					
Action	Click 🔟 to delete the record.					

2. To initiate back to back LC, refer the steps 1 to 66 of Initiate a Letter of Credit section.

Note: All view/approval pages are available on mobile device.

5.6 Save As Draft

User can save LC application as a Draft so that it can be used if required in future. It can be re used only one time for LC Application initiation. User can search the saved LC draft using the draft name in search box. The saved drafts can be accessed from the **Draft** tab. The LC applications, which were saved as draft can also be saved as template after adding all other necessary fields.

Note: User cannot save application with attached document as Draft.

To save LC application as draft:

- 1. Enter the required details in LC application.
- 2. Click Save As Draft, and then select Draft option.



Save as Draft

Save	\times
The details filled will be saved as a draft which can be accessed from Drafts Name of the Draft	tab.
AutomationPrivatetemp1	
Save Cancel	

Field Description

Field Name	Description
Draft Name	Name of the draft.

- 3. In the Draft Name field, enter the desired name for the draft.
- 4. Click Save to save the draft. The transaction details are saved as a draft which can be accessed from the Draft tab. OR Click Cancel to cancel the transaction.

FAQs

1. Can I create a Letter of Credit without providing Advising Bank Details?

Yes, you can, but you will need to give the same later.

2. What if I do not want to have any tolerance?

Please put 0 in the fields under % and above %. By default application will take 10% tolerance, if no value has been provided which is in accordance to SWIFT guidelines.

3. When should I create a draft and when should I create a Template?

When you want to use the LC application again and again having the same, save it as template. While if you are leaving your create LC application to be filled at a later stage or usage on a later date, you can save it as draft.

4. Can I initiate LC from my mobile device?

Currently, you cannot perform any Trade Finance related transaction from mobile devices.

Home



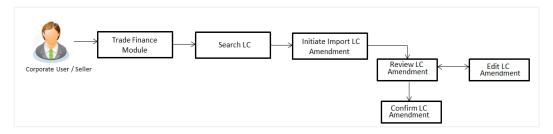
6. Initiate Islamic Import LC Amendment

Using this option, you can apply for amendment of an existing Islamic Letter of Credit (LC) in the application. You can reopen a closed LC using this screen too. You can also attach the scanned copies of the supporting documents for the amendment, file size should not be more than 5 MB. Supported file types: .jpeg, .png, .doc, .pdf, .txt, .zip. Multiple files can be uploaded at a time.

Pre-Requisites

- User must have a valid corporate party Id and login credentials in place
- At least a single Islamic Import LC should exist for the party ID and party must having view rights for it

Workflow



How to reach here:

OR

Dashboard > Toggle menu > Trade Finance > Letter of Credit > Import Letter of Credit > Amend Letter of Credit - Islamic

6.1 Search Islamic Import LC Amendments

User can search the list existing Islamic LC application using LC Number, Applicant Name, and Beneficiary Name and apply for amendments.

To search the LC Amendments:

1. From the **All Parties** list, select the appropriate option.

In the Search field, enter the LC Number/ Applicant Name/ Beneficiary Name/ LC Status/ LC

Amount and click $^{\bigcirc}$. Based on search criteria the list of existing LC appears. OR

Click \forall to filter the Letter of Credit based on following criteria.



Filter Import Letter Of Credit

(Calculu	uro boon k					Search		0	Viewer	Filter		
IP TUTU	ura bank							Q (000	Beneficiary Name		
Is	lamic Import LO	C Amendment								FIXNETIX		
G	OODCARE PLC	***044								Customer Reference N	imber	
	All Parties	\rightarrow					Search					
	LC Number 🗘	Applicant Name ု	Beneficiary Name	Customer Reference Number	0	Amount ©	Equivalent Amount	lssue Date ≎	Expiry Date	LC Status Active		
	PK1ILIN211252001	NATIONAL FREIGHT CORP	SHIVA CORP			GBP 10,000.00	GBP 10,000.00	5/5/21	8/3/21			
	PK1ILIN211252003	NATIONAL FREIGHT CORP	SHIVA CORP			GBP 10,000.00	GBP 10,000.00	5/5/21	8/3/21	All T 100	10	00
	PK1ILIN211252004	NATIONAL FREIGHT CORP	SHIVA CORP			GBP 18,000.00	GBP 10,000.00	5/5/21	8/3/21			
	PK1ILIN211252002	NATIONAL FREIGHT CORP	SHIVA CORP			GBP 10,000.00	GBP 10,000.00	5/5/21	8/3/21	5/5/21	8/31/22	
	PK1ILIN211251501	NATIONAL FREIGHT CORP	FIXNETIX			GBP 10,000.00	GBP 10,000.00	5/5/21	8/3/21	-, -, -, -		
	PK1ILIN211252005	NATIONAL FREIGHT CORP	SHIVA CORP			GBP 18,000.00	GBP 10,000.00	5/5/21	8/3/21	Expiry Date		
	PK1ILIN211252502	NATIONAL FREIGHT CORP	SHIVA CORP			GBP 16,000.00	GBP 10,000.00	5/5/21	8/3/21	5/5/21 🖮	8/31/22	
	PK1ILIN211252503	NATIONAL FREIGHT CORP	SHIVA CORP			GBP 16,000.00	GBP 10,000.00	5/5/21	8/3/21	Aurth Court		
	PK1ILIN211254001	NATIONAL FREIGHT CORP	SHIVA CORP			GBP 10,000.00	GBP 10,000.00	5/5/21	8/3/21	Apply Cance	l Clea	r

Field Name	Description
Beneficiary Name	The name of beneficiary party.
Customer Reference Number	The option to search import LC contract via customer reference number.
LC Status	The status of LC currently.
	The options are:
	Active
	Closed
LC Currency	The currency for the LC.
LC Amount Range	The start and end value of the amount range used for searching the Islamic LC.
Issue Date From	The start date of the issue date range used for searching the Islamic LC.
Issue Date To	The end date of the issue date range used for searching the Islamic LC.
Expiry Date From	The start date of the expiry date range used for searching the Islamic LC.
Expiry Date To	The end date of the expiry date range used for searching the Islamic LC.



 Enter the required filter parameters, and then click Apply. The searched results are shown based on the parameters provided. OR Click Clear to reset the search criteria. OR

Click **Cancel** to cancel the close the filter overlay screen.

Islamic Import LC Amendments - Search Result

GOODCARE PLC ***04		endment			NAMONON N			
Related Party		→						
146 Record(s)					▼ Filters	Download 🔻	Manage Colu	umns
Filter		⊗						
LC Number 💲	Applicant Name	Beneficiary Name 🗘	Customer Reference ≎ Number	LC Amount	Equivalent LC ≎ Amount	lssue ộ Date	Date of Strain S	LC Statu
PK2ILUN221108027	GOODCARE PLC	MARKS AND SPENCER	CUSTREF	USD 1,000.00	GBP 405.27	4/20/2022	7/19/2022	Active
PK2ILUN221108033	GOODCARE PLC	MARKS AND SPENCER		GBP 10,000.00	GBP 10,000.00	4/20/2022	7/19/2022	Active
PK2ILUN221108049	GOODCARE PLC	WELLS FARGO LA	CUSTREFTE	GBP 1,000.00	GBP 1,000.00	4/20/2022	7/19/2022	Active
PK2ILSN221107018	GOODCARE PLC	MARKS AND SPENCER		GBP 30,000.00	GBP 30,000.00	4/19/2022	4/20/2022	Active
PK2ILUN221108054	GOODCARE PLC	MARKS AND SPENCER		GBP 30,000.00	GBP 30,000.00	4/20/2022	7/19/2022	Active
PK2ILUN221108057	GOODCARE PLC	NATIONAL FREIGHT CORP	CUSTREF	USD 1,000.00	GBP 405.27	4/20/2022	7/19/2022	Active
PK2ILSN221107022	GOODCARE PLC	MARKS AND SPENCER		GBP 10,000.00	GBP 10,000.00	4/20/2022	7/19/2022	Acti
PK2ILSN221107023	GOODCARE PLC	MARKS AND SPENCER		GBP 10,000.00	GBP 10,000.00	4/20/2022	7/19/2022	Activ
PK2ILUN221109011	GOODCARE PLC	MARKS AND SPENCER		USD 30,000.00	GBP 12,158.05	4/20/2022	4/20/2023	Activ
PK2ILSN221107134	GOODCARE PLC	MARKS AND SPENCER	REFERENCE TC01	GBP 100.00	GBP 100.00	4/20/2022	12/28/2022	Activ
PK2ILUN221108050	GOODCARE PLC	MARKS AND SPENCER	CUSTREFSANITY	GBP 1,000.00	GBP 1,000.00	4/20/2022	7/19/2022	Acti
PK2ILUN221108056	GOODCARE PLC	MARKS AND SPENCER		GBP 30,000.00	GBP 30,000.00	4/19/2022	4/20/2022	Activ
PK2ILSN221107135	GOODCARE PLC	MARKS AND SPENCER	REFERENCE TC01	GBP 100.00	GBP 100.00	4/20/2022	12/28/2022	Acti
Displayed Local curre	ncy amount is indicat	tive and actual amount may diffe	er.					

Field Name	Description
Search	
All Parties	Select the specific party to filter the search result based on specific party.
Search	Specify the LC Number/ Applicant Name/ Beneficiary Name of LC for whom amendments to be made.
Search Result	



Field Name	Description
LC Number	The LC reference number generated while creating Islamic LC.
Applicant Name	The Islamic LC applicant name based on the selected party ID.
Beneficiary Name	The name of the beneficiary of the Islamic LC.
Customer Reference Number	The user provided customer reference number for the transaction.
LC Amount	The amount for the Letter of Credit along with the currency under which the Islamic LC issued.
Equivalent LC Amount	The equivalent amount for the Letter of Credit along with the currency under which the Islamic LC issued.
Issue Date	The date of the issue date of the Islamic LC.
Date of Expiry Date	The date of the expiry date for the Islamic LC.
LC Status	The status of LC.

3. Click on the desired <u>LC Number</u> for whom amendments to be made. The Initiate Import LC Amendment screen appears. OR

Click the **Download** icon to download all or selected columns in the Import LC Amendment details list. You can download the list in PDF or CSV formats.

4. Click on the Manage Column icon to setup a column preference by rearranging or removing columns.

Note: 1. When the user clicks LC Number link, a warning message 'You are going to amend a Back to Back LC", if the LC is a back to back LC.

2. If there is a Relationship pricing maintained for the customer, the same would be reflected in the charges instead of the standard pricing.



	What would you like to do today?		Û
↑ Initiate Islamic Im GOODCARE PLC ***044	port LC Amendment		
LC Reference No. PK2ILIN221103598	Product Islamic Import LC - Sight Non Revolving	Date Of Issue 4/20/2022	
⊘ LC Details	LC Details	View L	imits
Goods and Shipment Details	Applicant Name GOODICARE PLC		
O Documents and Conditions			
⊘ Instructions	Address HDBANK65XXX		
⊘ Linkages	lane no 4 London		
⊘ Takaful	Country United Kingdom		
Charges, Commissions and Taxes	40A		
Taxes	Type of Documentary Credit		
	 Transferable Non Transferable 		
	LC Type Usance		
	31D		
	Date of Expiry 4/20/2023		
	-1/20/2023 - SKI		
	59		
	Beneficiary Name MARKS AND SPENCER		
	Address Marks and Spencer		
	87 knights street		
	Country United Kingdom		
	32B		
	LC Amount USD 30,000.00		
	LC Amount Telerance Under (%) 10 LC Amount Telerance Above (%) 10		
	Total Exposure USD 33,000.00		
	39C		
	Additional Amount Covered		
	Customer Reference Number		
	41A		
	Credit Available By Vegotiation		
	Negotiation		
	42P		
	Negotiation/Deferred Payment Details 42p		
	Credit Available Web		
	SWIFT Code Bank Address		
	Bank Details ANY BANK		
	42C		
	Tenor Credit Days From Draw	ee Bank 🗘 Draft Amount 🗘 Actio	ons
	0 10 Der	mo Bank USD 100.00 📾	
	Add Another Draft		
	Next Cancel		

Initiate Islamic Import LC Amendment

- 5. Update the LC details in editable field.
- 6. Select the Terms and Conditions check box to accept the Terms and Conditions.
- 7. Click **Submit** to initiate the LC Amendment.

OR Click **Back**. The **Initiate Import LC Amendment – Search** screen appears. OR Click **Cancel** to cancel the transaction, The **Dashboard** appears.



 The review screen appears. It displays all the sections with their respective fields with an option to edit them individually. Verify the details, and click **Confirm**. OR Click **Back** to go to previous screen. OR

Click **Cancel** to cancel the transaction, The **Dashboard** appears.

- 9. The success message initiation of LC Amendment appears along with the reference number.
- 10. Click **Go To Dashboard** to go to dashboard.

Note: Following are the fields which can be amended: Type of Documentary Credit, Date of Expiry, Place of Expiry, Beneficiary Address, LC Amount, LC Amount Tolerance, Additional Amount Covered, Credit Available By, Credit Available With, Bank Details, Draft Details, Partial Shipment, Transshipment, Place of Taking in Charge/ Dispatch From, Port of Loading/ Airport of Departure, Port of Discharge/ Airport of Destination, Place of Final Destination/ For Transportation, Shipment Date, Shipment Period, Goods, Description, Quantity, Cost/Unit, Gross/Amount, Original, Number of Copies, View/Edit Clause, Additional Conditions, Documents to be presented within /beyond days after the date of shipment but within validity of this credit, Incoterm, Special Payment Conditions for Beneficiary, Special Payment Conditions for Bank Only, Confirmation Instruction, Requested Confirmation Party, Sender to Receiver Information, Charges, Charges Borne by and Incoterms. For the description of above fields refer **Initiate Letter of Credit** section.

6.2 <u>Re-Open Closed LC</u>

The application has a facility for user to re-open a closed LC. The user can search the specific LC by providing the LC no directly, or by doing an advanced lookup to find the correct LC with the filters available.

The user can search the LC which are in 'Closed' status.

To Re-Open the closed LC:

1. Click \forall search the LC based on the filter criteria. The **Filter** overlay screen appears.



ulu	ıra bank					Searc	Beneficiary Name				
Isla	amic Import LO	C Amendment									
GO	ODCARE PLC	***044									
	All Parties	÷					Customer Reference Number				
	LC Number 🗘	Applicant Name	Beneficiary Name 🗘	Customer Reference Number	٥	Amoun	LC Status Closed		•		
	PK2ILIN211277012	GOODCARE PLC	PK2WALKIN1			USD 5,0					
	PK2ILIN211276014	GOODCARE PLC	PK2WALKIN1			USD 5,0	LC Amount Range	5000		1000000	
	PK2IRLI21125A6Y8	GOODCARE PLC	MARKS AND SPENCER			GBP 10	Issue Date				
	PK2IRLI211255004	GOODCARE PLC	MARKS AND SPENCER			GBP 10	2/1/21	i	5/30/21		
	PK2ILIN211320002	GOODCARE PLC	PK2WALKIN1			GBP 5,(Expiry Date				
	PK2ILIN211380005	GOODCARE PLC	PK2WALKIN1			GBP 5,0	2/1/21	riii 1	5/30/21		

Islamic Import LC Amendments - Filter

2. From the LC Status list, select the **Closed** option. The list of all the closed LC appears.

Import LC Amendments - Search Result

1	Islamic Im	port I C /	۱m	endment						
	GOODCARE PLC ***	044								
N N					1982 W N 1997		1946 6 10		111 111	
	Related Party			→						
1	Record(s)						V Filter	s 🕹 Dowr	N III V III	lanage Columns
	Filter			8						
	r nter			•						
	LC Number 0	Applicant Name	0	Beneficiary Name 💲	Customer Reference	\$ LC 0	Equivalent LC Amount	lssue 0 Date	Date of Expiry $\hat{~}$	LC Status
		Name			Number	Amount	LC Amount	Date	Expiry	Status
	PK2ILIN221104012	GOODCARE F	PLC	MARKS AND SPENCER		GBP 10,000.00	GBP 10,000.00	4/19/2022	4/20/2022	Closed

- Click on the desired LC Number for whom amendments to be made. The warning message of amendment of closed LC appears.
- Click Continue to continue the amendment of closed LC. The Initiate Import LC Amendment - LC Details screen appears. OR

Click **Cancel** to cancel the amendment process.

5. Repeat step 4 to 8 of Initiate Import LC Amendments section.

Home



7. View Import Letter of Credit - Islamic

Using this option, you can view the details of existing Islamic Import Letters of Credit (LC) in the application. You can search the required Islamic LC using different search criteria.

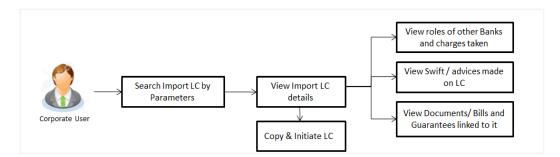
The Islamic LC details include LC amount, outstanding, date of issue, date of expiry, parties to the LC, bank details, payment terms, and shipment/goods/documents details. You can also view the Bills presented under the Islamic LC and Guarantees issued against Islamic LC.

Note: Whenever the API services are called by the OBDX, then OBTF pass only those incoming and outgoing SWIFT messages details that are flagged as External by the bank in the "Trade Finance Message Type Maintenance" screen.

Pre-Requisites

- User must have a valid corporate party Id and login credentials in place
- At least a single Import Islamic LC should exist for the party ID and party must having view rights for it

Workflow



How to reach here:

Dashboard > Toggle menu > Trade Finance > Letter of Credit > Import Letter of Credit > View Letter of Credit Islamic

To view Islamic Import LC:

- 1. The View Import Letter of Credit Islamic screen appears.
- 2. From the **All Parties** list, select the appropriate option. OR

In the Search field, enter the LC Number/ Beneficiary Name/ LC Status/ LC Amount and click

 $\ensuremath{\mathbb{Q}}$. Based on search criteria the list of existing LC appears.

OR

Click \checkmark to filter the Letter of Credit based on following criteria.



						Beneficiary Name		
View Import	_etter Of Credit-Islami	c				SHIVA CORP		
GOODCARE P	LC ***044					Customer Reference Number		
List of Recently Is	sued Letter of Credits					customer relevence romber		
All Parties					Sear			
All Parties	\rightarrow					LC Status		
LC Number 🗘	Applicant Name C	Beneficiary Name	Customer Reference ©	LC ©	Equivalent LC ©	All	•	
PK11LIN21125200	NATIONAL FREIGHT CORP	SHIVA CORP	Number	GBP 10,000.00	Amount GBP 10,000.00	LC Amount Range		
PK11LIN21125200	5 NATIONAL FREIGHT CORP	SHIVA CORP		GBP 10,000.00	GBP 10,000.00	All F	rom	То
PK1ILIN21125200	4 NATIONAL FREIGHT CORP	SHIVA CORP		GBP 18,000.00	GBP 10,000.00	LC Drawing Status		
PK1ILIN21125200	2 NATIONAL FREIGHT CORP	SHIVA CORP		GBP 10,000.00	GBP 10,000.00	All		
PK1ILIN21125150	NATIONAL FREIGHT CORP	FIXNETIX		GBP 10,000.00	GBP 10,000.00	Issue Date 3/1/21	= 5/3	21/21
PK1ILIN21125200	5 NATIONAL FREIGHT CORP	SHIVA CORP		GBP 18,000.00	GBP 10,000.00	5/1/21		21/21
PK1ILIN21125250	2 NATIONAL FREIGHT CORP	SHIVA CORP		GBP 16,000.00	GBP 10,000.00	Expired Status		
PK1ILIN21125250	5 NATIONAL FREIGHT CORP	SHIVA CORP		GBP 16,000.00	GBP 10,000.00	Expired Not Expired Expiry Date		
Page 1 of 3	8 (1-8 of 301 items) < 4	1 2 3 4 5	38 >>>			From	То	

Filter Import Letter of Credit - Islamic

Field Description

Field Name	Description					
Beneficiary Name	The name of beneficiary party.					
Customer Reference Number	The option to search import LC contract via customer reference number. er					
LC Status	The status of Islamic LC currently. The options are: • Hold • Active • Cancelled • Closed • Reversed					
LC Currency	The currency for the Islamic LC.					

LC Amount Range The start and end value of the amount range used for searching the Islamic LC.



Field Name	Description					
LC Drawing Status	The Islamic LC amount drawing status.					
	The options are:					
	Partial					
	• Full					
	Undrawn					
	Expired					
Issue Date From	The start date of the issue date range used for searching the LC.					
Issue Date To	The end date of the issue date range used for searching the Islamic LC.					
Expired Status	To select whether LC being searched is expired or not.					
	The options are:					
	Expired					
	Not Expired					
Expiry Date From	The start date of the expiry date range used for searching the Islamic LC.					
Expiry Date To	The end date of the expiry date range used for searching the Islamic LC.					

Click **Clear** to reset the search criteria.

OR

Click **Cancel** to cancel the close the filter overlay screen.



↑ View Imp GOODCARE PLC		Of Credit-Islamic					
	2010-202 N				146.640		
Related Party		→					
203 Record(s)					∀ Filters	↓ Download ▼	Manage Column
Filter		8					
LC Number 💲	Applicant 🗘	Beneficiary Name 🗘	Customer Reference ≎ Number	LC Amount ≎	Equivalent LC ≎ Amount	Outstanding Amount	Equivalent Outstanding ≎ Amount
PK2ILUN221108027	GOODCARE PLC	MARKS AND SPENCER	CUSTREF	USD 1,000.00	GBP 405.27	USD 1,000.00	GBP 405.27
PK2ILUN221108033	GOODCARE PLC	MARKS AND SPENCER		GBP 10,000.00	GBP 10,000.00	GBP 10,000.00	GBP 10,000.00
PK2ILUN221108049	GOODCARE PLC	WELLS FARGO LA	CUSTREFTE	GBP 1,000.00	GBP 1,000.00	GBP 970.00	GBP 970.00
PK2ILSN221107018	GOODCARE PLC	MARKS AND SPENCER		GBP 30,000.00	GBP 30,000.00	GBP 33,000.00	GBP 33,000.00
PK2ILUN221108054	GOODCARE PLC	MARKS AND SPENCER		GBP 30,000.00	GBP 30,000.00	GBP 30,000.00	GBP 30,000.00
PK2ILUN221108057	GOODCARE PLC	NATIONAL FREIGHT CORP	CUSTREF	USD 1,000.00	GBP 405.27	USD 0.00	GBP 0.00
PK2ILSN221107022	GOODCARE PLC	MARKS AND SPENCER		GBP 10,000.00	GBP 10,000.00	GBP 11,000.00	GBP 11,000.00
PK2ILSN221107023	GOODCARE PLC	MARKS AND SPENCER		GBP 10,000.00	GBP 10,000.00	GBP 11,000.00	GBP 11,000.00
PK2ILUN221109011	GOODCARE PLC	MARKS AND SPENCER		USD 30,000.00	GBP 12,158.05	USD 33,000.00	GBP 13,373.86
PK2ILSN221107134	GOODCARE PLC	MARKS AND SPENCER	REFERENCE TC01	GBP 100.00	GBP 100.00	GBP 100.00	GBP 100.00
PK2ILUN221108050	GOODCARE PLC	MARKS AND SPENCER	CUSTREFSANITY	GBP 1,000.00	GBP 1,000.00	GBP 0.00	GBP 0.00
PK2ILUN221108056	GOODCARE PLC	MARKS AND SPENCER		GBP 30,000.00	GBP 30,000.00	GBP 30,000.00	GBP 30,000.00
PK2ILSN221107021	GOODCARE PLC	MARKS AND SPENCER		GBP 30,000.00	GBP 30,000.00	GBP 0.00	GBP 0.00
					Total Equivalen	t Outstanding Amour Hey, I am here t	

View Import Letter of Credit - Islamic – Search Result

Field Description

Field Name Description

List of Recently Issued Letter of Credit

LC Number	This is the LC number of the Islamic LC application.
Applicant Name	The name of the applicant.
Beneficiary Name	The name of the Islamic LC beneficiary.
Customer Reference Number	The user provided customer reference number for the transaction.
LC Amount	The amount for which Islamic LC is created.



Field Name	Description
Equivalent LC Amount	The equivalent Islamic LC amount.
Outstanding Amount	The remaining amount to be given to the beneficiary.
Equivalent Outstanding Amount	The equivalent outstanding amount to be given to the beneficiary.
Issue Date	The issue date of the Islamic Import LC.
Date of Expiry	The date when the Islamic LC expires and holds no more valid.
LC Status	The Islamic Islamic Import LC status i.e. whether is active/closed etc.
Total Equivalent Outstanding Amount	Displays the total outstanding equivalent amount in local currency.

- 4. Click on the **LC Number** link to view the records under a selected LC. The **View Islamic Import Letter Of Credit LC Details** screen appears.
- 5. Click the **Download** icon to download all or selected columns in the Islamic Import LC details list. You can download the list in PDF or CSV formats.
- 6. Click on the Manage Column icon to setup a column preferences by rearranging or removing columns.

Note: If there is a Relationship pricing maintained for the customer, the same would be reflected in the charges instead of the standard pricing.

7.1 View Islamic Import Letter of Credit - LC Details

7. Click LC Details tab. The View Islamic Import Letter of Credit - LC Details screen appears.



	Futura Bank	Q What would you like	e to do today?			Û 🔤	0
	nport Bill Under LC TX ***153						:
Bill N	lumber	Linked to LC	c	Outstanding Amou	int Matu	ity Date	
PK1T	RNF211251004 ACTIVE	PK1ELAC2112560	02 0	GBP 4,000.00	6/4/2	1	
View Bill Details Discrepancies		Exporter & Importer Det	tails				
		Exporter Name FIXNETIX			orter Name IONAL FREIGHT CORP		
		Address PKBANK41XXX		Addr			
	Attached Documents	Country United Kingdom		Cour			
	Shipping Guarantee	Negotiating bank Address		Onic	ed Kingdoni		
		Customer Reference Numb NONE	er				
	Linkages	Bank Reference Number Product Details					
	Charges & Taxes	Payment Type			t Dispatch		
	SWIFT Messages	USANCE Product			ment Attached		
	Advice	INCOMING DOCUMENT		Yes			
		ACCEPTANCE Avalization/Co-Acceptance	Requested	A 1:	zed/Co-Accepted		
	Loans	Avalization/Co-Acceptance No Base Date Description	nequesteu	Avan No Teno			
		Maturity Date		30 Base			
		6/4/21 Bill Amount		5/5/			
		GBP 4,000.00 Goods & Shipment			- Berneni eedaenee ue		
		Place of Taking in Charge/ Port of Loading/ Airport of Goods			of Final Destination/ For Tran of Discharge/ Airport of Destin		
		Goods	Description	of Goods	Units	Price Per Un	iť
		BANNEDGOOD	View				
		Documents					
		Document Name	Original (First Mail)	Copies (First Ma	il) Original (Second Mail	Copies (Second Mail)	Vi
		Air Way Documents	0/0	0	0/0	0	Vi
		Insurance Documents	0/0	0	0/0	0	Vi
		Invoice Documents	0/0	0	0/0	0	Vi
		Sea Way Documents	0/0	0	0/0	0	Vi
		Other Docs	0/0	0	0/0	0	Vi
		Incoterms Instruction					
		Special Instructions Discount					
		Operation Type ACCEPTANCE					
		This application is not el	igible for discounting.	please contact bar	nk for further details.		
		Forex Deals					
		Forex Deals					
		Currently, there are no fo	orex deals attached wit	h this contract			
		Settle Back					
		Displayed Local cur	rrency amount is indica	ative and actual an	nount may differ.		9
						Help	

View Islamic Import Letter of Credit - LC Details



Field Name	Description
Party Name and ID	The name and ID of LC applying party.
LC Reference No.	Displays the reference number of the Islamic LC.
Product	The Islamic Import LC product name under which the LC is created.
LC Amount	The amount availed against the Islamic LC.
Date of Expiry	The date when the Islamic LC expires and holds no more valid.
LC Details	
Applicant	Displays the Islamic LC applicant name based on the selected party ID.
Address	Displays the Islamic LC applicant address.
Country	Displays the country of the Islamic LC applicant.
Date of Application	The LC issue date.
Date of Expiry	The expiry date of the Islamic LC.
	The expiry date must be later than the application date.
Place of Expiry	The place where Islamic LC would expire.
LC Amount	The amount availed against the Islamic LC.
Type of Documentary Credit	The type of documentary credit are:
	Transferable
	Revolving
Revolving Type	Indicates revolving type.
	This field appears if the SWIFT Code option is selected in the Credit Available With field.
Auto Reinstatement	Under a revolving Islamic LC, the amount is reinstated or renewed without any specific amendments to the LC. The credit becomes available for use again automatically.
Cumulative	Displays whether the frequency is cumulative for the LC.
Beneficiary Name	The name of the LC beneficiary.



Field Name	Description
Address	The address of the LC beneficiary.
Country	The country of the LC beneficiary.
Drafts section The number of drafts available.	
Tenor (In Days)	The number of days of its validity.
Credit Days From	Displays the date from which the Draft tenure shall be counted.
Drawee Bank	The name of drawee bank, which would represent draft for claiming money against LC.
Draft Amount	The amount which is seeked by beneficiary on representation of draft.
More Information Following fields appear if you clic Click the Hide Information link t	
LC Amount Tolerance Under %	The tolerance relative to the documentary credit amount as a percentage plus and/or minus that amount.
Total Exposure	Displays the total LC amount including the positive tolerance, with the currency.
Credit Available By	Indicates the manner in which credit is available when the bank is authorized to pay, accept, negotiate or incur a deferred payment undertaking for the credit.
Credit Available With	Indicates the details of Bank where credit would become available. It is captured by Bank's SWIFT code.
Mixed Payment Details	Indicates the details of mixed payment.
	This field is appears if the Mixed Payment option was selected in the Credit Available By field.
Additional Amounts Covered	This field specifies any additional amounts available to the beneficiary under the terms of the credit, such as insurance, freight, interest, etc.
Drafts At	The number of drafts available.
Goods & Shipment	
Partial Shipment	Displays whether partial shipments is allowed or not or is conditional.



Field Name	Description
Place of Taking in Charge/ Dispatch From	The place of receipt from where shipment will be done.
Port of Discharge/ Airport of Destination	The port of discharge or airport of destination to be indicated on the transport document.
Shipment	The period of shipment during which the goods are to be loaded on board /dispatched /taken in charge.
Transshipment	Displays whether transshipment is allowed or not or is conditional.
Port of Loading/ Airport of Departure	The port of loading or airport of departure to be indicated on the transport document.
Place of Final Destination/ For Transportation	The place of dispatch or taking in charge of the goods or loading on board.
Documents	
Document Name	Displays the lists of all the documents required to be represented.
Original	Displays the number "n" out of "m" original documents will be provided to bank.
Copies	Displays the number of copies that will be submitted as a set of documents for LC.
Clause	Displays the default description of clauses, however user can modify the same.

More Information

Following fields appear if you click the **More Information** link.

Click the **Hide Information** link to hide the fields.

Additional Conditions	The description of further conditions of the documentary credit.
Documents to be presented within /beyond days after the date of shipment but within validity of this credit	The number of days after the date of shipment when the documents will be presented to bank.
Instructions	

Advising Bank SWIFT ID Displays the SWIFT ID and address of the Advising Bank.



Field Na	me	Description
Special for Bene	Payment Conditions ficiary	User can input special payment conditions applicable to the beneficiary, for example, post financing request/ conditions.
Confirm	ation Instructions	The confirmation instructions for the requested confirmation party.
Special for Bank	Payment Conditions Conly	User can input special payment conditions applicable to bank without disclosure to the beneficiary, for example, post-financing request /conditions.
More Inf	ormation	
Following	g fields appear if you cli	ck the More Information link.
Click the	Hide Information link t	to hide the fields.
Sender t Informat	o Receiver ion	The additional information for the receiver.
Applicar Charges	nt Account for	The applicant account for charges.
Charges	;	The details specify charges to be borne by the beneficiary.
The V	the required link in the L /iew Import LC screen C Details tab appears.	_C Number column. appears with the details of the selected Import LC. By default,
9. Click	⁸ more options icon ar	nd then:
	itiate Amendment to in mendment screen app	nitiate the amendment. The Initiate Islamic Import LC ears.
		he details of LC and initiate the import letter of credit. The Credit s creen appears.
• In	itiate Tracers to imitate	e the tracer. The Tracers screen appears.
of C OR Clic OR	Credit screen appears. Ik Cancel to cancel the	o copy details of LC, and initiate a new LC. The Initiate Letter transaction. The Dashboard appears. k to previous screen.
OR Clic OR Clic	k the Initiate Amendm	e link to copy details of LC, and initiate a new LC. The Initiate



Note: 1) Repeat frequency and cumulative will come only in case of revolving LC. 2) When the user clicks Initiate Amendment link, a warning message 'You are going to amend a Back to Back LC", if the LC is a back to back LC.

7.1.1 View Islamic Import Letter Of Credit - Attached Documents

This tab displays the list of all documents uploaded by user. It allows the user to download the attachments done under the selected Import LC. It also has a provision to attach a new document to the Import LC.

```
12. Click Attached Documents tab to view the attached documents. OR
Click Back.
The View Import Letter Of Credit screen appears.
OR
Click Cancel to cancel the transaction. The Dashboard appears.
```

View Islamic Import Letter Of Credit – Attached Documents

futura bank Search		Q				Д ø р	Welcome, OBDX Last login 26 Nov 05:44	
View Import Letter Of Cre NATIONAL FREIGHT CORP ***153	dit						Copy & Init	ate
LC Reference No. PK2ILUN211256008 ACTIVE	Proc	duct port LC Usance Nor	n Revolving	LC Amount EUR110,000.0	0		of Expiry lay 2021	
LC Details	Attached D	ocuments						
Attached Documents	Sr No	Document Id	Document Category	Document Type 🔍	Remarks	ction		
Amendments	1	3 /PM_****64	IDPROOF	IDPROOF	id			
Bills	2	3 IPM_****49	IDPROOF	IDPROOF	doc			
Shipping Guarantee	Cancel	Back						
Linkages	① Displayed	I Local currency amo	unt is indicative and actua	amount may differ.				
Charges, Commissions & Taxes								
Swift Messages								
Advice								
Banks								

Field Name	Description
Sr No	The serial number of the attached document record.
Document ID	Displays the unique identification number for the attached document. Displays the link to download the attached document.



Field Name	Description
Document Category	Displays the category of the document uploaded.
Document Type	Displays the type of the document uploaded.
Remarks	Displays the notes added, if any, for attaching the document.
Action	Action to be taken that is to delete the attached document.
OR Click Attach M screen appear OR	quired link in the Document ID column to download the attached document. lore Documents link to attach more document. The Attach Document overlay rs

7.1.2 Amendments

7.1.2.1 Initiate Amendment

For more information on Initiate LC Amendment, refer Initiate Import LC Amendment transaction.

7.1.2.2 View Amendment

This tab displays the amendments done to the LC such as shipment date, LC amount etc.

Amendments

				Viewer V ATM & Branch Locator	English \vee
≡ @ f	utura bank Search	Q,		Last login 14 Feb 02:59 PM	/
	View Islamic Import Letter Of ***153	Credit	LC Amount	Initiate Amendment Copy & Initiate	
	0001LIP211251502	Import LC Sight Revolving	GBP10,000.00	04 Jun 2021	
	LC Details Attached Documents Amendments Bills Shipping Guarantee Linkages Charges, Commissions & Taxes	Amendments Amendment v Issue Date Number v Issue Date 1 05 May 20 Page 1 of 1 Initiate Amendment Back © Displayed Local currency amount is in	Date GBP20,000.00 NS) K I > X	Status V V ACCEPTED View	8
	Copyri	ght © 2006, 2020, Oracle and/or its affiliates. Al	rights reserved. SecurityInformation Terms and Condition	ns	



Field Description

Field Name	Description
Amendment Number	Displays the amendment number of the LC. Displays the link to view the details of the LC Amendment.
Issue Date	Displays the issue date of the LC Amendment.
Expiry Date	Displays the new expiry date of the LC.
LC Amount	Displays the new LC amount.
Status	Displays the status of raised amendment.

 Click the required link in the View column. The Import LC Amendment screen with detailed Issued Amendments appears. OR

Click the View link to view the export LC Amendment.

- Click Initiate Amendment to initiate an amendment. OR Click Cancel to cancel the transaction. The Dashboard appears. OR Click Back to navigate back to previous screen.
- 16. Click the **Bills** tab to attach the document. OR Click the Initiate Amendment link to initiate the amendment. OR Click the Copy and Initiate link to copy details of LC, and initiate a new LC. The **Initiate**

7.1.3Bills

This tab displays the list of Bills raised by the beneficiary.

Letter of Credit screen.

17. Click Bill tab. The summary of all the Inward Bills appears. OR Click Back. The View Import LC screen appears. OR Click Cancel to cancel the transaction. The Dashboard appears.

18. Click the Shipping Guarantee tab to view the shipping guarantee details.

OR

Click the Initiate Amendment link to initiate the amendment.

OR

Click the Copy and Initiate link to copy details of LC, and initiate a new LC. The **Initiate** Letter of Credit screen.



View Import Letter of Credit - Bills

				Viewer 🗸	ATM & Branch Locato	r English 🗸
≡ @ f	utura bank Search	Q,			/elcome, OBDX maker 1st login 14 Feb 10:27 AM	~
	View Islamic Import Letter	Of Credit		Initiate Amendme	nt Copy & Initiate	
	LC Reference No. PK1ILIN211252506	Product Islamic Import LC - Sight Non Revolving	LC Amount GBP10,000.00	Date of Ex 03 Aug 21		
	LC Details Attached Documents	Bills				
	Amendments	Inward Bill Number V Sequence No PK1IUIB211250506 1	✓ Date Received ✓ 05 May 2021	Bill Amount V GBP10.000.00		
	Bills		1 → →	GBFI0,0000		
	Shipping Guarantee Linkages Charges, Commissions & Taxes	Back				
	Swift Messages	① Displayed Local currency amount is indicative and act	ual amount may differ.			
	Banks					
						0
	Ci	opyright © 2006, 2020, Oracle and/or its affiliates. All rights reserv	ved. SecurityInformation Terms an	d Conditions		

Field Description

Field Name	Description
Inward Bill Number	Displays the Inward Bill number.
	Click on Inward Bill Number link to view the Bill details.
Bill Lodgement Sequence No	Indicates the sequence in which bill was lodged.
Date Received	Displays the date on which the Bill is received.
Bill Amount	Displays the Bill amount with currency for the LC.
Status	Displays the status of the Bill is received.

19. Click on Inward Bill Number to view the Bill details. The View Import Bill- General Bill details linked to the LC number screen appears. Refer View Import Bill. OR
OR
Click Cancel to cancel the transaction. The Dashboard appears. OR
Click Back.
The View Import LC screen appears.



20. Click the **Shipping Guarantee** tab to view Shipping Guarantee details. OR Click the Initiate Amendment link to initiate the amendment.

OR

Click the Copy and Initiate link to copy details of LC, and initiate a new LC. The **Initiate** Letter of Credit screen.

7.1.4 Shipping Guarantee

This tab displays the details of shipping guarantees attached to the Import LC. You can also initiate a shipment guarantee in the application.

21. Click **Shipping Guarantee** tab to view the shipping guarantee details.

OR Click **Back**. The **View Import LC** screen appears. OR Click **Cancel** to cancel the transaction. The **Dashboard** appears.

View Islamic Import Letter of Credit – Shipping Guarantee

				Viewer \checkmark ATM/Branch English \checkmark
E futura bank Search	Q,			Context Contex
View Import Letter Of Cro GOODCARE PLC ***044	edit			Copy & Initiate
LC Reference No. PK2ILSR211258501	Product Import LC Sight Revolving ad	dvance Periodic	LC Amount GBP100,000.00	Date of Expiry 31 May 2021
LC Details	Shipping Guarantee			
Attached Documents	Guarantee Reference No	Date	Amount	
Amendments	AT35GLC140010001	01 Jan 2014	£27,500.00	
Bills	Page 1 of 1 K < > X			
Shipping Guarantee	Initiate Shipping Gaarantee Cancel Back			
Linkages				
Charges, Commissions & Taxes				
Swift Messages				
Advice				
Banks				
	Copyright © 2006, 2020, Oracle and/or its affilia	tes. All rights reserved.	SecurityInformation Terms and Con	ditions

Field Name	Description
Guarantee Reference No	Displays the reference number of shipping guarantees linked to LC.
Date	Displays the date when guarantee was created.



Field Name	Description
Amount	Displays the amount and currency of the guarantee.
22. Click the repage appe	equired link in the Guarantee Reference Number column. The view guarantee ars.
Shipping (OR Click Cano OR Click Back The View I OR	 atiate Shipping Guarantee link to initiate the Shipping Guarantee. The Initiate Guarantee page appears. atel to cancel the transaction. The Dashboard appears. amport LC screen appears. atel to cancel the transaction. The Dashboard appears.
OR Click the Ir OR Click the <u>C</u>	inkages tab to view the charge details. itiate Shipping Guarantee link to initiate the Shipping Guarantee. <u>opy and Initiate</u> link to copy details of LC, and initiate a new LC. The Initiate credit screen.

7.1.5Linkages tab

This tab allows the user to view the linked deposit account.

25. Click Linkages tab to view the linked deposit account.

OR Click **Back**. The **View Import LC** screen appears. OR Click **Cancel** to cancel the transaction. The **Dashboard** appears.



E futura bank Search	Q		<u> </u>	Welcome, OBDX maker V Last login 14 Feb 08:22 PM	
View Islamic Import Lette GOODCARE PLC ***044	r Of Credit		Initiate Amen	dment Copy & Initiate	
LC Reference No. PK2IRLI21125AD4G	Product Import Non Revolving Sight	LC Amount GBP100,000.00		of Expiry ug 2021	
LC Details	Linkages				
Attached Documents Amendments	Sr. Account Number	Amount GBP0.00	Currency	ec 2021	
Bills Shipping Guarantee	Back				
Linkages Charges, Commissions & Taxes	\oplus Displayed Local currency amount is indicative and actu	ual amount may differ.			
Swift Messages Advice					
Banks					
					~

View Islamic Import Letter of Credit – Linkages tab

Field Description

Field Name	Description
Sr. No.	The serial number of the schedule record.
Account Number	The deposit account that has to be mapped to the transaction.
Amount	The amount that is to be linked for the transaction, and partial linkages to be supported.
Amount in Transactional Currency	The tentative equivalent amount in transactional currency.
Maturity Date	The maturity date of the deposit.

6. Click the Initiate Shipping Guarantee link to initiate the Shipping Guarantee. The Initiate Shipping Guarantee page appears.
OR
Click Cancel to cancel the transaction. The Dashboard appears.
OR
Click Back.
The View Import LC screen appears.
OR
Click Cancel to cancel the transaction. The Dashboard appears.



27. Click the Charges tab to view the charge details.

OR

Click the Initiate Shipping Guarantee link to initiate the Shipping Guarantee. OR

Click the <u>Copy and Initiate</u> link to copy details of LC, and initiate a new LC. The **Initiate** Letter of Credit screen.

7.1.6 Charges

This tab lists Charges against LC such as LC making, SWIFT or Amendment charges.

28. Click **Charges** tab to view the charges, commissions and taxes against LC. OR

Click Back. The View Import LC screen appears. OR Click Cancel to cancel the transaction. The Dashboard appears.



					ATM	။ & Branch Locator Eng
futura bank		Search		Q	4 1 50 oc	Welcome, Obdx chec Last login 11/22/22, 5:46 PM
View Islamic Import Letter GOODCARE PLC ***044	Of Credit				ŧ	
LC Reference No. PK2ILIN211612009 ACTIVE	Product Islamic Import LC - Sight Non I	LC An Revolving USD 9	nount 5,001.00	Date of E 7/23/21		
LC Details	Charges, Commissions & Ta	xes				
Attached Documents	Charges					
Amendments Bills	Account No	Description of Charges		Amount	Split Amou Borne by Y	int Split Amount Borne by Other Party
Shipping Guarantee	xxxxxxxxxx0017	LC Charges receivables		GBP 50.00	GBP 50.	00 GBP 0.00
Linkages	xxxxxxxxx0003	ARAP Charge		GBP 100.00	GBP 100.	00 GBP 0.00
Charges, Commissions & Taxes	***************************************	Courier CHARGES FOR LI AME	ENDMENT	GBP 50.00	GBP 50.	00 GBP 0.00
Swift Messages	xxxxxxxxxxx0017	SWIFT CHARGES FOR LI ISSUE	E	GBP 50.00	GBP 50.	
Advice	Total Charges			GBP 250.00	GBP 250.	00 GBP 0.00
Banks	Taxes					
	Account No	Description of Taxes	Value Date		Amount	Equivalent Amount
	xxxxxxxxxxxx0017	LITAX2	5/24/21		GBP 2.50	GBP 2.50
	Total Taxes				GBP 2.50	
	Commissions					
	Account No	Description of Commissions		Ап		Split Split Amount Amount iorne b Borne
	xxxxxxxxxxx0017	LC issuance Commission (Usance	e)-Non periodic	GBI	P 3.67 0	GBP 3.67 GBP 0.00
	xxxxxxxxxxxx017	LC issuance Commission (Commi	itment)-Non perio	dic GBP S	50.00 GB	P 50.00 GBP 0.00
	xxxxxxxxxxxx0003	ARAP Commission		GBP	55.01 GE	3P 55.01 GBP 0.00
	Total Commission			GBP 10	08.68	GBP GBP 0.00 108.68
	Back Displayed Local currency ar 	nount is indicative and actual amoun	t may differ.			
	Convertable (0.2006-2020, Ocerta and Jac	its affiliates. All rights reserved. SecurityInfo	emation/Torms and Co	anditions		

View Islamic Import Letter of Credit - Charges

Field Name	Description
Charges	
Account No.	Debit account number of the applicant.
Description of Charges	Displays the description charges applicable.



Field Name	Description
Amount	Displays the amount of charges.
Split Amount Borne by You	Displays the split charge amount which is to be paid by you.
Split Amount Borne by Other Party	Displays the split charge amount which is to be paid by other party.
Total Charges	Displays the total charge amount.
Taxes	
Account No.	Debit account number of the applicant.
Description of Taxes	Displays the description of taxes applicable.
Value Date	Displays the value date of the taxes.
Amount	Displays the amount of taxes.
Equivalent Amoun	t Displays the equivalent tax amount.
Total Taxes	Displays the total tax amount.
Commissions	
Split Required	Indicates whether split of commission is required or not.
Account No.	Debit account number of the applicant.
Description of Commissions	Displays the description of commissions.
Commission Amount	Displays the amount of commission.
Split Percentage Borne by You	Displays the split percentage that is to be paid by you.
Split Amount Borne by You	Displays the split commission amount which is to be paid by you.
Total Commissions	Displays the total commission amount.



Note: If there is a Relationship pricing maintained for the customer, the same would be reflected in the charges instead of the standard pricing.

24. Click the **Swift Messages** tab to view the swift message details.

OR

Click the Initiate Amendment link to initiate the amendment. OR

Click the Copy and Initiate link to copy details of Islamic LC, and initiate a new Islamic LC. The **Initiate Islamic Letter of Credit** screen.

7.1.7 SWIFT Messages

This tab lists and displays list of all SWIFT messages between both the parties. It allows the user to download the SWIFT messages generated for the selected Import LC.

25. Click **SWIFT Messages** tab. The summary of all the all SWIFT messages between both the parties appears.

OR Click **Back**. The **View Import LC** screen appears. OR Click **Cancel** to cancel the transaction. The **Dashboard** appears.

View Islamic Import Letter of Credit - SWIFT Messages

E lipfutura bank search	Q				<u>Д14</u>	Welcome, OBDX maker V Last login 14 Feb 03:40 PM
View Islamic Import Letter GOODCARE PLC ***044	r Of Credit				Initiate Ameno	dment Copy & Initiate
LC Reference No. PK2IRLI211257001 ACTIVE	Product Import Non Re	evolving Sight		LC Amount GBP2,234.00		of Expiry ec 2021
LC Details	Swift Messages					
Attached Documents	Message ID	Date	Description	Sending/Receiving Bank	Message Type	Action
Amendments	2812064750950679	16 Mar 2020	Amendment Instrument	CITIBANK IRELAND	707	Download
Bills	2282011074809375	16 Mar 2020	Amendment Instrument	CITIBANK ENGLAND	707	Download
Shipping Guarantee	2252037684736277	16 Mar 2020	L/C instrument	CITIBANK IRELAND	700	Download
	2282010841849657	16 Mar 2020	Amendment Instrument	CITIBANK IRELAND	707	Download
Linkages Charges, Commissions & Taxes	Page 1 of 1 (1-4 of	f 4 items) 🔣 K 🧹 K	1 > я			
Swift Messages						
Advice						
Banks						

Field Name	Description
Message ID	Unique identification number for the message.
Date	Date of sending advice.



Field Name	Description
Description	The SWIFT message detailed description.
Sending/ Receiving Bank	This displays the name of bank who has sent/received the message.
Message Type	This shows the type of message sent/received such as MT 700, MT 707 etc.
Action	The action to be taken that is to download the SWIFT details.

26. Click on the desired Message ID to view the respective SWIFT details. The SWIFT detail appears in popup window along with the event date and description. OR

Click the Download link in the Action column of the SWIFT record to download the SWIFT messages in selected format, like PDF, if required. This is a password protected document.

SWIFT Messages Details

≡ @futura bank					Q 🗹 2 V	Velcome, corp checker 🗸 Last login 23 Nov 02:16 PM
LC Details	Swift Message	S				
Attached Documents	Message ID	Date	Description	Sending/Receiving Bank	Message Type	Action
Amendments	281206475	View Swift Message		>	(107	Download
Bills	228201107	Event Date Event Description	16 Mar 2020 Initiation Of Amendmen		'07	Download
Shipping Guarantee	225203768-	{4::20:000ILUN20076BIOR:	21:NONRÉF:31C:200316:30:20	RRN}{3:{108:2812064750950679}} 0316:26E:3:59:0RACLE 3BP902456,:34B:GBP10000,:79:NEW	'00	Download
Charges, Commissions & 1	228201084	AMOUNT-}			'07	Download
	Page 1 c	of 1 (1-4 of 4 items) 🛛 🤘	< 1 > н			
Swift Messages	-					
Advice	Cancel	Back				
Banks						\sim

Field Description

Field Name	Description
Event Date	Displays the event date.
Event Description	Displays the description of the event.
Description	The details of the SWIFT message.
c. Click 🗙 to	close the window.

Note: Only SWIFT messages in which ACK has been received by bank is being displayed.



7.1.8 Advices

This tab denotes all the Advices being exchanged. It allows the user to view and download the advices generated for the selected Import LC.

27. Click Advices tab. The summary of all the Advices being exchanged.

OR Click **Back**. The **View Import LC** screen appears. OR Click **Cancel** to cancel the transaction. The **Dashboard** appears.

View Islamic Import Letter of Credit - Advices

≡ lip futura bank search	Q		<u> </u>	Welcome, OBDX maker V Last login 14 Feb 03:40 PM
View Islamic Import Lette GOODCARE PLC ***044	r Of Credit		Initiate Amer	ndment Copy & Initiate
LC Reference No. PK2IRLI211257001	Product Import Non Revolving Sight	LC Amount GBP2,234.00		of Expiry ec 2021
LC Details	Advice			
Attached Documents	Message ID Date	Description	Event Description	Action
Amendments	2382005558061712	Debit Advice	Booking LC or Guarantee Issue	Download
Bills	2382005568059608	Debit Advice	Booking LC or Guarantee Issue	Download
Shipping Guarantee	2382005568056883	Debit Advice	Booking LC or Guarantee Issue	Download
Linkages	2382005568054926	Debit Advice	Booking LC or Guarantee Issue	Download
Charges, Commissions & Taxes	2382005568051107	Debit Advice	Booking LC or Guarantee Issue	Download
Swift Messages	Page 1 of 2 (1-5 of 9 items) K < 1	2 > >		
Advice	Back			
Banks	① Displayed Local currency amount is indicative and	d actual amount may differ.		

Field Description

Field Name	Description
Message ID	Unique identification number for the message.
Date	Date of sending advice.
Description	The detail description of advice.
Event Description	The detail description of the event of the advice.
Action	The action to be taken that is to download the SWIFT details.

28. Click on the desired Message ID to view the respective advice details. The advice detail appears in popup window along with the event date and description.



- 29. From the Advice list, select the appropriate option.
- 30. Click **OK**. The advice detail appears in popup window along with the event date and description.
 - a. Click the **Download** link to download the advice in selected format like PDF or CSV formats, if required.
- 31. Click Back.

The View Import LC screen appears. OR

Click **Cancel** to cancel the transaction. The **Dashboard** appears.

7.1.8.1 Advices Details

≡ Infutura bank				Q 🖻	🕫 Welcome, rcorp Checker 🗸 Last login 28 Aug 11:28 PM
LC Reference No. 0001LUN20076BKC0 ACTIVE		Product OBDX ILUN Import LC Usance Non Revolving			
		Date of 31 Jul			
LC Details Ac Attached Documents	dvice Message ID	View Advice Event Date Event Date Booking LC or G Debit Advice	TIX PKBANK41XXX Dear Sir(s), 0 156 We have debited your accourt 001540018 LC Courier Charge G	it as follows :	Action
Amendments	2382005568	061712	Debit Advice	Booking LC or Guarantee Issue	Download
Bills	2382005568	059608	Debit Advice	Booking LC or Guarantee Issue	Download
Shipping Guarantee	2382005568	056883	Debit Advice	Booking LC or Guarantee Issue	here to help if you
Charges	2382005568	054926	Debit Advice	Booking LC or Guneed it! Issue	

Field Description

Field Name	Description
Event Date	Displays the event date.
Event Description	Displays the description of the event.
Description	The details of the advice.

b. Click \times to close the window.

7.1.9Banks

This tab provide the details of all the banks which are involved for other than issuing purpose like reimbursing, confirming, advise through bank etc.

 Click **Bank** tab. The summary of all the banks which are involved transactions other than issuing purpose. OR

Click Back.

The View Import LC screen appears.



OR

Click **Cancel** to cancel the transaction. The **Dashboard** appears.

View Islamic Ir	port Letter of	Credit - Banks tab
-----------------	----------------	--------------------

= log futura bank search	Q		Welcome, OBDX maker V Last login 14 Feb 03:40 PM
View Islamic Import Lette	r Of Credit		Initiate Amendment Copy & Initiate
LC Reference No. PK2IRLI211257001	Product Import Non Revolving Sight	LC Amount GBP2,234.00	Date of Expiry 13 Dec 2021
LC Details	Banks		
Attached Documents	Reimbursing Bank	Advise Through Bank	
Amendments Bills	SWIT: OATAGBODDOX Name OATS_AT_BANK_GBP Addres	Swift TRDBGB00XXX Name 000, TRADE BANK1 Address	
Shipping Guarantee	OATATBODXXX UK UNITED KINGDOM	TRDBNK00XXX LONDON UNITED KINGDOM	
Linkages	Gancel Back		
Charges, Commissions & Taxes	① Displayed Local currency amount is indicative	and actual amount may differ.	
Swift Messages			
Advice			
Banks			

Field Name	Description
Reimbursing Bar	nk
SWIFT	Displays the SWIFT Id of the Reimbursing Bank.
Name	Displays the name of the Reimbursing Bank.
Address	Displays the address of the Reimbursing Bank.
Country	Displays the country of the Reimbursing Bank.
Confirming Bank	
SWIFT	Displays the SWIFT Id of the Confirming Bank.
Name	Displays the name of the Confirming Bank.
Address	Displays the address of the Confirming Bank.
Country	Displays the country of the Confirming Bank.



Field Name	Description						
Advise Through Bank							
SWIFT	Displays the SWIFT Id of the Advise Through Bank.						
Name	Displays the name of the Advise Through Bank.						
Address	Displays the address of the Advise Through Bank.						
Country	Displays the country of the Advise Through Bank.						
 Click Cancel to cancel the transaction. Click Back. The View Import LC screen appears. 							

The **View Import LC** screen appears. OR Click **Cancel** to cancel the transaction. The **Dashboard** appears.

FAQs

1. Why are Bills showing attached to the LC?

These are those Bills which are linked to your Import LC and here you have the facility to view all such Bills.

2. Where can I see details of Bills and Guarantees linked to my LC?

You can click on the reference number of Bills or Shipping Guarantees and get the detailed view.

<u>Home</u>



8. View Import Bill - Islamic

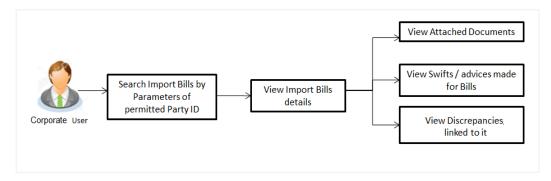
Using this option, you can view the details of existing Islamic Import Bills in the application. You can search the required Import Bills using different search criteria and download the Islamic Import Bill list in different file formats.

Note: Whenever the API services are called by the OBDX, then OBTF pass only those incoming and outgoing SWIFT messages details that are flagged as External by the bank in the "Trade Finance Message Type Maintenance" screen.

Pre-Requisites

- User must have a valid corporate party Id and login credentials in place
- At least a single Import Bill should exist for the party ID and party must having view rights for it

Workflow



How to reach here:

Dashboard > Toggle menu > Trade Finance > Import Letter of Credit > View Bills - Islamic

To view Import Bill:

1. The View Import Bill - Islamic screen appears.



View Import Bill - Islamic

💭 Futura	aBank	Filters								
							Bill Reference Numbe	r		
	Related Party						Status			•
							Exporter Name			
	Bill Reference No 78 Record(s)	umber				7 Filters	Currency 💌	Bill Amou	int From B	ill Amount To
	Filter Bill Reference Number	LC Reference	Customer Reference Number	\$ Exporter Name 🗘	Importer O Name	Released /	Bill Date From	Ē	Bill Date To	[iii]
	PK2ISLA221108507	PK2ILSN221107246	Humber	MARKS AND SPENCER	GOODCARE PLC	INCOMINC	Customer Reference 1	lumber		
	PK2ISLA221108034	PK2ILSN221107220		MARKS AND SPENCER	GOODCARE PLC	INCOMINC				
	PK2ISLA221108502	PK2ILSN221107230		MARKS AND SPENCER	GOODCARE PLC	INCOMINC	Discrepancy			•
	PK2ISLA221108514	PK2ILSN221107265		MARKS AND SPENCER	GOODCARE PLC	INCOMING	[
	PK2ISLA221108024	PK2ILSN221107188		MARKS AND SPENCER	GOODCARE PLC	INCOMINC	LC Reference Number	Hey, I am need it!	i here to help if y	NOU C

Field Name	Description					
Bill Reference Number	The Import Bill reference number.					
Status	The current status of the Bill.					
	The options are:					
	Active					
	• Hold					
	Cancelled					
	Reversed					
	Closed					
	Liquidated					
Exporter Name	The name of Exporter who has uploaded the Bill.					
Currency	The currency of the bill.					
Bill Amount Range - From	The start of the Bill amount range used for searching the Bill.					
Bill Amount Range - To	The end of the Bill amount range used for searching the Bill.					
Bill Date Range - From	The start date of the Bill date range used for searching the Bill.					
Bill Date Range - To	The end date of the Bill date range used for searching the Bill.					



Field Name	Description					
Customer Reference Number	The option to search import bill via customer reference number.					
Discrepancy	The option to search import bill via discrepancies identified by the bank in the Bill.					

- LC Reference Number The LC which is linked to the Bill.
- 2. Enter the search criteria.
- Click Apply. The View Import Bills - Islamic screen appears with the search results. OR Click Reset to reset the search criteria. OR Click Cancel to cancel the transaction. The Dashboard appears.
- 4. Click the **Download** icon to download all or selected columns in the Import Bill details list. You can download the list in PDF or CSV formats.
- 5. Click on the Manage Column icon to setup a column preferences by rearranging or removing columns.
- 6.



↓ View Imn	ort Bill-Islaı	mic						
GOODCARE PLC *	**044							
		1	744777777				46.0	
Related Party			→					
Sill Reference No 5 Record(s)	umber						V F	Filters 🛃 Download 👻 🛄 Manage Columns
s Record(s)								
Filter		•	3					
Bill Reference 🗘	LC Reference Number	Ref	tomer erence nber	٥	Exporter Name 💲	Importer Name	٥	Released Against 💲
PK2IUL1221106552	PK2ILUN2211080	51			MARKS AND SPENCER	GOODCARE	PLC	INCOMING DOCUMENTARY USANCE BILLS UND
PK2IUL1221106554	PK2ILUN2211080	46 CUS	STREF		MARKS AND SPENCER	GOODCARE	PLC	INCOMING DOCUMENTARY USANCE BILLS UND
PK2IUL1221106555	PK2ILUN2211080	046 CU	STREF		MARKS AND SPENCER	GOODCARE	E PLC	INCOMING DOCUMENTARY USANCE BILLS UND
PK2IUL1221106556	PK2ILUN2211080	057 CU	STREF		MARKS AND SPENCER	GOODCARE	E PLC	INCOMING DOCUMENTARY USANCE BILLS UND
PK2ISLA221108014	PK2ILSN2211071	56			MARKS AND SPENCER	GOODCARE	E PLC	INCOMING CLEAN SIGHT BILLS UNDER LC ON A
PK2IUL1221106547	PK2ILUN2211080)49			WELLS FARGO LA	GOODCARE	E PLC	INCOMING DOCUMENTARY USANCE BILLS UND
PK2ISLA221108008	PK2ILSN2211071	36			MARKS AND SPENCER	GOODCARE	E PLC	INCOMING CLEAN SIGHT BILLS UNDER LC ON A
PK2ISLA221108015	PK2ILSN2211071	57			MARKS AND SPENCER	GOODCARE	E PLC	INCOMING CLEAN SIGHT BILLS UNDER LC ON A
PK2IUL1221106544	PK2ILUN2211080	046 CU	STREF		MARKS AND SPENCER	GOODCARE	E PLC	INCOMING DOCUMENTARY USANCE BILLS UND
PK2IUL1221106553	PK2ILUN2211080	051 CU	STREFSANITY	Y	MARKS AND SPENCER	GOODCARE	E PLC	INCOMING DOCUMENTARY USANCE BILLS UND
							Tot	tal Equivalent Outstanding Amount GBP 130,416.7

View Import Bill - Islamic - Search Result

Field Name	Description
Bill Reference Number	The Bill reference number.
	Displays the link to view the Import Bill details.
LC Reference Number	The LC which is linked to the Bill.
Customer Reference Number	The user provided customer reference number for the transaction.
Exporter Name	The name of the Exporter of the Import Bill.
Importer Name	The name of the Importer of the Import Bill.
Release Against	The product name of the Import Bill.
Transaction Date	The transaction date of the Import Bill.
Bill Amount	The Import Bill amount.



Field Name	Description			
Equivalent Bill Amount	The equivalent Bill amount.			
Outstanding Amount	The outstanding amount of the Import Bill.			
Outstanding Equivalent Amount	The outstanding equivalent amount of the Import Bill.			
Discrepancy	Displays the list of discrepancies identified by the bank in the Bill			
Status	The status of the Import Bill.			

- Click the required link in the Bill Reference Number column. The View Import Bills screen appears with the details of the selected Import Bill. By default, the View Bill Details – General Bill Details tab appears.
- 8. Click the **Download** icon to download all or selected columns in the Import Bill details list. You can download the list in PDF or CSV formats.
- 9. Click on the Manage Column icon to setup a column preferences by rearranging or removing columns.

Note: If there is a Relationship pricing maintained for the customer, the same would be reflected in the charges instead of the standard pricing.

8.1 View Bill Details

10. The View Bill Details tab appears.

11. Click [°] more options icon and then:

- Modify Bills to modify the bills The Modify Islamic Bills screen appears.
- Settle Bill link to settle the bills. The Settlement of Bills screen appears.
- Initiate Tracers to imitate the tracer. The Tracers screen appears.



- F	utura Bank	Q What would you like	e to do today?			Û	0		
	11111010				14.60		11		
	mport Bill Under LC-Islami CORP ***153	c							
Bill N	Bill Number Linked to LC			Outstanding Amount	Maturi	ty Date			
PK1TRNF211251004		PK1ELAC2112560	02 0	GBP 4,000.00 6/4/21					
View Bill Details		Exporter & Importer Det	ails						
Discrepancies Attached Documents		Exporter Name FIXNETIX		Importer Name NATIONAL FREIGHT CORP					
		Address PKBANK41XXX Country		Address PKBANK71XXX Country					
		United Kingdom Negotiating bank		United	Country United Kingdom				
	Shipping Guarantee Address Customer Reference Number		er						
	Linkages NONE Bank Referenc Product Deta		nce Number						
	Charges & Taxes	Payment Type	Payment Type Direct Dispatch						
	SWIFT Messages	USANCE Product INCOMING DOCUMENT/		No Docum Yes	ent Attached				
	Advice	USANCE BILLS UNDER L ACCEPTANCE	LC UN						
	Finances	Avalization/Co-Acceptance No	Requested	Avalized No	I/Co-Accepted				
		Base Date Description		Tenor 30					
		Maturity Date 6/4/21		Base Da 5/5/21 Bill Lod					
Bill Amount Bill Lodgement Sequence No GBP 4,000.00 Goods & Shipment									
		Place of Taking in Charge/ Port of Loading/ Airport of Goods	Place of Taking in Charge/ Dispatch from Place of Final Destination/ Fo Port of Loading/ Airport of Departure Port of Discharge/ Airport of Goods						
		Goods	Description	of Goods	Units	Price Per Un	iť		
		BANNEDGOOD View							
	Documents								
		Document Name	Original (First Mail)	Copies (First Mail)	Original (Second Mail)	Copies (Second Mail)	Vi		
		Air Way Documents	0/0	0	0/0	0	Vi		
		Insurance Documents	0/0	0	0/0	0	Vi		
		Invoice Documents	0/0	0	0/0	0	Vi		
		Sea Way Documents	0/0	0	0/0	0	Vi		
		Other Docs	0/0	0	0/0	0	Vi		
	Incoterms Instruction								
	Special Instructions Discount								
	Discount Operation Type								
	operation type ACCEPTANCE This application is not eligible for discounting, please contact bank for further details.								
		Forex Deals	isible for discounting,	picase contact bank	ior further details.				
		Forex Deals							
	Currently, there are no forex deals attached with this contract								
Settle Back									
		① Displayed Local cur	rency amount is indica	ative and actual amo	unt may differ.		9		

View Import Bill Under LC - Islamic – View Bill Details



Field Name	Description				
Bill Number	Displays the bill number of the LC.				
Linked to LC	Displays the reference number of the LC.				
Outstanding Amount	The outstanding amount of the Import Bill.				
Maturity Date	The maturity date of the Import Bill.				
Exporter & Importer Details					
Exporter Name	The name of the Exporter of the Import Bill. He is the one who uploads Bills.				
Address	The address of the Exporter of the Import Bill.				
Country	The country of the Exporter of the Import Bill.				
Negotiating Bank	The name of the negotiating bank of the Import Bill.				
Address	The address of the negotiating bank of the Import Bill.				
Application Date	The date of application of the Import Bill.				
Customer Reference Number	The user provided customer reference number for the transaction.				
Importer Name	The name of person who is receiving Bills to be settled.				
Address	The address of the Importer of the Import Bill.				
Country	The country of the Importer of the Import Bill.				
Bank Reference Number	The user provided bank reference number for the transaction.				
Negotiating Bank	The name of the negotiating bank of the Import Bill.				
Address	The address of the negotiating bank of the Import Bill.				
Country	The country of the negotiating bank of the Import Bill.				
Product Details					



Field Name	Description
Payment Type	The type of payment associated with the Bill. it can be: • Sight • Usance
Product	The product of the Import Bill.
Avalization/Co- Acceptance Requested	Indicates if the bill to be Avalized or not.
Avalized/Co-Accepted	Indicates if bill is Availized/Co Accepted by Collecting Bank
Base Date Description	It is the description of the chosen base date.
Maturity Date	The maturity date of the import bill.
Bill Amount	Displays the amount of the import bill.
Direct Dispatch	Indicates whether the bills to be dispatched directly or not.
Document Attached	It asks user if any documents a part of Bill. It can be: • Yes (Documentary) • No (Clean)
Tenor	The tenor of the Bill.
Base Date	The date to be considered as base date for Bill application. It is number of days for the tenor from the base date.
Bill Lodgement Sequence No	Indicates the sequence in which bill was lodged.
Bill Amount	Displays the amount of the Import Bill.
Outstanding Amount	The outstanding amount of the Import Bill.
Goods & Shipment	
Place of Taking in Charge/ Dispatch From	The Place of Receipt from where shipment will be done.
Place of Final Destination/	The place of delivery of goods.

For Transportation to



Field Name	Description			
Port of Loading/ Airport of The place of dispatch of the goods or loading on board. Departure				
Port of Discharge/ Air	port The port of discharge.			
Goods				
Section to view the good	ds for shipment.			
Goods	The type of good being shipped has to be chosen.			
Description of Goods	The description of goods.			
	Click the <u>View</u> link to view the description of goods.			
Units	The number of units of the goods			
Price Per Unit	The price per unit of the goods.			
Documents				
Document Name	Displays the lists of all the documents required to be represented.			
Original (First Mail)	Displays the number "n" out of "m" original documents of the first mail that will be provided to bank.			
Copies (First Mail)	Displays the number of copies of the first mail, that will be submitted as a set of documents for LC.			
Original (Second Mail)	Displays the number "n" out of "m" original documents of the second mail that will be provided to bank.			
Copies (Second Mail)	Displays the number of copies of the first mail, that will be submitted as a set of documents for LC.			
View Clause	Displays the default description of clauses, however user can modify the same.			
Incoterm	Displays the INCO terms for the LC application			
Price Per Unit	The price per unit of the goods.			
Instructions				
Special Instructions	Any instructions provided to bank for creation of LC is mentioned here.			



Field Name	Description	
Discount		
Operation Type	Indicates the operation type required in the contract.	
Financing Amount	The financing amount.	
Profit Rate	The slider to increase or decrease profit rate.	
	This field appears, if the operation type is "Discount".	
Profit Amount	Displays the profit amount.	
Forex Deal		
Forex Reference Number The deal reference number of the forex deal.		
Expiry Date	The expiry date of the forex deal.	
Exchange Rate	The exchange rate for the forex deal.	
Sell Amount	The selling amount of the deal.	
Buy Amount	The buying amount of the deal.	
Linked Amount	The amount to be linked in the forex deal.	
Total Selected Deals	Displays the total selected deals.	
Total Linked Amount	Displays the total Linked Amount.	

 Click Settle to initiate a settlement of Bill. For more details refer Settlement of Bills OR Click the <u>Settle Bill</u> link to settle the bills. The Settlement of Bills screen appears. OR

Click **Back** to navigate back to previous screen.

8.2 **Discrepancies**

Displays the list of discrepancies identified by the bank in the Bill. It is available only for Bills under LC.

13. Click Discrepancies tab
The Discrepancies details appears in the View Import Bill Under LC - Islamic screen.
OR
Click Settle to initiate a settlement of Bill. For more details refer Settlement of Bills.
OR
Click Back.
The View Import Bill screen appears.



OR

Click **Cancel** to cancel the transaction. The **Dashboard** appears.

😑 🛢 Futura Bank	Q What would you like to do today?			Û ∞ oc
View Import Bill Under LC-Islamic SHIVA CORP ***153			1998 - 1999 1997 - 1997 - 1998 - 1997 -	
Bill Number PK2ISLP211256502 <mark>1 Active</mark>	Linked to LC PK2ILUN211254012	Outstanding Amount GBP 1,000.00	Maturity Date 5/5/21	
View Bill Details Discrepancies	Discrepancies Received Date Description		Status	
Attached Documents Shipping Guarantee Linkages Charges & Taxes SWIFT Messages Advice Finances	5/5/21 AIRCRAFT CARRIE	RER ORIGINAL DOCUMENT DETAILS NOT :		
	Copyright © 2006, 2023, Oracle and/or its affiliates. All I	rights reserved. SecurityInformation Terms and Conditi	ons	

View Import Bill Under LC - Islamic – Discrepancies tab

Field Name	Description
Received Date	Displays the date on which the discrepancy has been identified and received by the host.
Description	Displays the description of discrepancy like name.
Status	Displays the whether the discrepancy is resolved or not as on current date.
Resolved Date	Displays the resolved date if the discrepancy is resolved.
Approved Date	Displays the approved date of the discrepancy.



8.3 Attached Documents

This tab displays the list of all documents uploaded by user. It allows the user to download the attachments done under the selected Import bill.

14. Click Attached Documents tab to view the attached documents.

OR Click **Back**. The **View Import Bill** screen appears. OR Click **Cancel** to cancel the transaction. The **Dashboard** appears.

View Import Bill Under LC - Islamic – Attached Documents

				Viewer 👻 ATM &	Branch Locator English 👻
\Xi 🕼 futura bank		Search	h	Q. Q. Welcome, Last login 8/2	Obdx checkr v 6/22, 11:50 AM
View Import Bill Un SHIVA CORP ***153	der LC-Islamic			I	
Bill Number PK1IUIB211250505 (Active	Linked to LC PK1ILIN211252505	Outstanding Ar GBP 10,000.0		Maturity Date 6/4/21	
View Bill Details	Attached Documents				
Discrepancies	Sr No Document Id	Document Category	Document Type	Remarks	
Attached Documents	1 3.IPM_****13	IDPROOF	IDPROOF XT. ZIP. Multiple files can be uploar	Adhar card 🔟	
Charges & Taxes	Settle Back	here an dheer of the set in a firm of the set of			
SWIFT Messages	Displayed Local currency amount is	s indicative and actual amount may diff	fer.		
Advice					
Finances					
	Copyright © 2006, 2020, Oracle	and/or its affiliates. All rights reserved. Securit	tyInformation Terms and Conditions		

Field Name	Description
Sr No	The serial number of the attached document record.
Document ID	Displays the unique identification number for the attached document. Displays the link to download the attached document.
Document Category	Displays the category of the document uploaded.
Document Type	Displays the type of the document uploaded.
Remarks	Displays the notes added, if any, for attaching the document.
Action	Action to be taken that is to delete the attached document.



15. Click the required link in the **Document ID** column to download the attached document. OR

to delete the attached document record. Click

Shipping Guarantee tab 8.4

This tab allows the user to view the linked Shipping Guarantee details. System displays the multiple records of the linked Shipping Guarantees as multiple Shipping Guarantees can be linked to the bill.

View Import Bill Under LC - Islamic – Shipping Guarantee tab	
--	--

=	🗧 뾑 Futura Bank	Q What would you like to do today?			Û 😁 OC
1					
	View Import Bill Under LC-Islamic KBC LTD ***044				NARSSELSESS
	Bill Number PK2IULL211400001 ACTIVE View Bill Details	Linked to LC PK2ILUN211400005 Shipping Guarantee	Outstanding Amount GBP 10,000.00	Maturi 6/19/2	
	Discrepancies	Reference Number	Available Amount	Linked Amount	
	Attached Documents Shipping Guarantee	PK2SGLC21164AOOY Settle Back	GBP 500.00	GBP 500.00	
	Linkages Charges & Taxes	① Displayed Local currency amount	t is indicative and actual amount	may differ.	
	SWIFT Messages				
	Finances				
	(Copyright © 2006, 2023, Oracle and/or its affiliates. Al	Il rights reserved. SecurityInformation Term	s and Conditions	

Field Name	Description		
Reference Number	The shipping guarantee reference number.		
	Click the Reference Number link to view the View Shipping Guarantee screen.		
Available Amount	The available amount for shipping guarantee.		
Linked Amount	The amount that is linked for the transaction.		



 Click the <u>Reference Number</u> link to view the View Shipping Guarantee screen. OR Click Back.

The View Import LC screen appears.

17. Click Linkages tab to view the linkage details. OR
Click Settle to initiate a settlement of Bill. The Bill Settlement screen appears. OR
Click Back.
The View Import Bill screen appears.

8.5 Linkages tab

This tab allows the user to view the limit details, Cash Collateral applicable for the Import Bill and Deposit Linkages under the View Import Bill Under LC screen.

Total Linkage Amount comprises of the sum of Total Limit Amount, Total Collateral Amount and Total Amount in Local Currency. Multiple lines for Limit details to be supported as multiple lines can be used.

View Import Bill Under LC - Islamic – Linkages tab

≡	📑 Futura Bank	Q What w	ould you like to do today?			Ô OC
1						
2 195	View Import Bill Under LC-Islamic SHIVA CORP ***153				anna ann an 1979. Ann an 1979 an	
	Bill Number PK2ISLA21125A4MW		ked to LC 2ILSN211259508	Outstanding Amount GBP 33,000.00	Maturity Date 5/5/21	
	View Bill Details	Linkages				
	Discrepancies	Limit Linka			Contribution Among	
	Attached Documents	Sr No	Linkage Reference No	Contribution Percentage	Contribution Amo	
	Shipping Guarantee	1	0010441	100		GBP 0.0
		Cash Collat	eral Linkages			
	Charges & Taxes	Currency GBP		Description Default adjustment amount in colla currency	Outstanding Collateral Amount ateral GBP 0.00	
	SWIFT Messages	Percent 20		Transferred Collateral Amount GBP 2,000.00	Utilized Collateral Amount GBP 2,000.00	
	Advice	Total Collat	eral Amount		GBP 2,000.00	
	Finances	Settle	Back			
		① Display	ed Local currency amount	is indicative and actual amount may	differ.	

Copyright © 2006, 2023, Oracle and/or its affiliates. All rights reserved. |SecurityInformation|Terms and Conditions



Field Name	Description
Limit Linkages	
Sr. No	The serial number of the limit linkage record.
Linkage Reference No	The linkage reference number for the limit linkages.
Contribution Percentage	Percentage of the total limit percentage maintained under the LC.
Contribution Amount for Limit	The contribution amount reflects the utilization of LC limits under Bill as per the Percent value.
Total Limit Amount	The sum of all the contribution amount for the limit.
Cash Collateral Linkage	es
Currency	The contract currency of cash collateral as maintained at back office.
Description	The description of collateral linkage.
Percent	Percentage value is the total cash collateral percentage maintained under the LC.
Transferred Collateral	Displays the transferred collateral amount.
Amount	Data for transferred collateral amount is fetched from API.
Outstanding Collateral	Displays the outstanding collateral amount.
Amount	Data for outstanding collateral amount is fetched from API.
Utilized Collateral	Displays the collateral amount that is utilized.
Amount	Value for Utilized Collateral Amount field to be calculated on the UI bases on the below calculation.
	Utilized Collateral Amount = Transferred Collateral Amount - Outstanding Collateral Amount.
Total	The total collateral amount.
	It is the same value as the value in Utilized Collateral Amount field.
Deposit Linkages	
Deposit Number	The deposit account that has to be mapped to the transaction.



Field Name	Description
Linked Amount	The amount that is to be linked for the transaction, and partial linkages to be supported.
Linked Amount in Transactional Currency	The tentative equivalent amount in transactional currency.
Maturity Date	The maturity date of the deposit.
Total Amount in Local Currency	It is the sum of all the contribution amount for collateral.

18. Click Charges, & Taxes tab.

The **Charges, & Taxes** tab appears in the **View Import Bill** screen. OR Click **Settle** to initiate a settlement of Bill. The **Bill Settlement** screen appears. OR Click **Back**. The **View Import Bill** screen appears.

8.6 Charges & Taxes

This tab lists charges, Commission and Taxes against bill.

19. Click Charges, & Taxes tab.

The Charges, & Taxes tab appears in the View Import Bill Under LC - Islamic screen. OR

Click **Settle** to initiate a settlement of Bill. For more details refer Settlement of Bills OR Click **Back**.

The View Import Bill screen appears.



=	👕 Futura Bank	Q What would you like to do to	day?			Û m o
1						
211	View Import Bill Under LC-Islamic SHIVA CORP ***153					
	Bill Number PK2IULL21125APUM LIQUIDATED	Linked to LC PK2ILUN21125BFP5	Outstanding GBP 0.00	g Amount	Maturity Date 6/4/21	
	View Bill Details Discrepancies Attached Documents Shipping Guarantee	Charges & Taxes Charges				
		Account No	Account No Description of Charges			
			BC COURIER CHARGES			
	Linkages		BC SWIFT CHARGES			
	Charges & Taxes	BILL OPENING CHARGES				GBP 300.00
	SWIFT Messages		BC LIQUIDATION CHARGES			
	Advice	Total Charges				GBP 600.00
	Finances	Taxes				9
		Account No	Description of Taxes	Value Date	Amount	Equivalent Amount
		xxxxxxxxxx0017	LQTAX	6/4/21	GBP 50.00	GBP 50.00
		Total Taxes				
		Back				
Φ Displayed Local currency amount is indicative and actual amount may differ.						
		Copyright © 2006, 2023, Oracle and/or its affilia	ates. All rights reserved. SecurityInfo	rmation Terms and Conditio	ns	

View Import Bill Under LC - Islamic - Charges & Taxes

Field Name	Description
Charges	
Account No.	Debit account number of the applicant.
Description of Charges	Displays the description charges applicable.
Amount	Displays the amount of charges.
Total Charges	Displays the total charge amount.
Taxes	



Field Name	Description
Account No.	Debit account number of the applicant.
Description of Taxes	Displays the description of taxes applicable.
Value Date	Displays the value date of the taxes.
Amount	Displays the amount of taxes.
Equivalent Amount	Displays the equivalent tax amount.
Total Taxes	Displays the total charge amount.

Note: If there is a Relationship pricing maintained for the customer, the same would be reflected in the charges instead of the standard pricing.

8.7 SWIFT Messages

This lists and displays list of all SWIFT messages between both the parties.

20. Click SWIFT Messages tab.

The SWIFT Messages tab appears in the View Import Bill screen. OR

Click $\ensuremath{\textbf{Settle}}$ to initiate a settlement of Bill. For more details refer $\ensuremath{\textbf{Settlement}}$ of Bills OR

Click Back.

The View Import Bill screen appears.



=	Futura Bank	Q What would you like to do toda	y?		Ċ∞
	mport Bill Under LC-Islamic NAL FREIGHT CORP ***044			unuchuch, 	552210
	Number ULL21164AENT	Linked to LC PK2ILUN21164AZVP	Outstanding Amount GBP 500.00	Maturity Date 7/13/21	
	View Bill Details	SWIFT Messages			
	Discrepancies	Sr No. ♀ Message ID ♀	Date 🗘 Description 🗘	Sending/Receiving Bank	≎ ^{Messa} Type
	Attached Documents	1 1562319159093188	6/13/21 Acknowledgement Advice	CITIBANK IRELAND	410
	Shipping Guarantee				
	Linkages				
	Charges & Taxes				
	SWIFT Messages				
	Advice	Settle Back			
	Finances		unt is indicative and actual amount may differ.		9
	(Copyright © 2006, 2023, Oracle and/or its affiliates	. All rights reserved. SecurityInformation Terms and Condition	IS	Help

View Import Bill Under LC - Islamic – SWIFT Messages tab

Field Description

Field Name	Description
Message ID	Unique identification number for the message.
Date	Date of sending advice.
Description	The SWIFT message detailed description.
Sending/Receiving Bank	This displays the name of bank who has sent/received the message
Message Type	This shows the type of message sent/received such as MT 740 etc.
Action	The action to be taken that is to download the SWIFT details.

21. Click on the desired Message ID to view the respective SWIFT details. The SWIFT detail appears in popup window along with the event date and description.

22. Click the **Download** link against the SWIFT message to download the message in selected format like PDF or CSV formats, if required.



1.1.2 SWIFT Messages Details

\equiv (i) futura bank						Viewer 🗸	ATM/Branch Welcome, corp	
View Import Bill Un	der LC						Last rogin 23 re	0 00.30 PM
Bill Number 000IULL20076A1XHLIQUID/	ATED			Contract PG CUSTOMER-NAME ADDRESS1 MER ID : CUSTOMER ACCOUNT	×		Maturity Date 15 Apr 2020	
View Bill Details Discrepancies	SWIFT Messa Message ID	ACCOUNT OUR REFERENCE I HAVE EXECUTED THE FOLLOV VALUE DATE CCY SETTLEMEN	NO: CONTRACTREFNO WING TRANSACTION O TE CCY AMOUNT VT-AMT AMOUNTINWO	USER REFERENCE NO : USERREF N YOUR BEHALF:		lessage Type	Action	
Charges, Commissions & 1	228201261	100.00 FOR BRANCHNAME A				02 02	Downlo	
SWIFT Messages	Page 1 o	f 1 (1-2 of 2 items) K <	1 > ж					
Advice								

Field Description

Field Name	Description			
Event Date	Displays the event date.			
Event Description	Displays the description of the event.			
Description	The details of the SWIFT message.			
a. Click 🔀 to close the window.				

Note: Only SWIFT messages in which ACK has been received by bank is being displayed.

8.8 Advices

This denotes all the Advices being exchanged.

6. Click **Advices** tab. The summary of all the Advices being exchanged.

OR Click **Settle** to initiate a settlement of Bill. For more details refer **Settlement of Bills** OR

Click Back.

The View Import Bill screen appears.



😑 🐚 Futura Bank	Futura Bank Q What would you like to do today?					
					146.640	
View Import Bill Under LC-Islamic SHIVA CORP ***153						
Bill Number PK2IULL21125APUM <mark>LLQUIDATED</mark>		ed to LC ILUN21125BFP5		tanding Amount 0.00	Maturi 6/4/21	
View Bill Details	Advice					
Discrepancies	Sr No. ≎	Message ID 💲	Date 🗘	Description 🗘	Event Descriptior	n ≎ Action
Attached Documents	1	0352277647883306	5/5/21	Debit Advice	Initiation of a BC (Contract Download
Shipping Guarantee	2	0352277647888286	5/5/21	Debit Advice	Initiation of a BC (Contract Download
Linkages	3	0352277647891302	5/5/21	Debit Advice	Initiation of a BC (Contract Download
Charges & Taxes	4	0352277647879146	5/5/21	Debit Advice	Initiation of a BC (Contract Download
SWIFT Messages	5	0352277647886337	5/5/21	Debit Advice	Initiation of a BC (Contract Download
Advice	Back					
Finances © Displayed Local currency amount is indicative and actual amount may differ.						
	Copyright © 2006, 202	5, Oracle and/or its affiliates. All	rights reserved. Se	curityInformation]Terms a	nd Conditions	

View Import Bill Under LC - Islamic - Advice

Field Description

Field Name	Description
Message ID	Unique identification number for the message.
Date	Date of sending advice.
Description	The detail description of advice.
Event Description	Displays the description of the event.
Action	The action to be taken that is to download the SWIFT details.

 Click on the desired Message ID to view the respective advice details. The advice detail appears in popup window along with the event date and description.

8. Click the **Download** link against the advice to download the advice in selected format like PDF or CSV formats, if required.



8.8.1 Advice Details



Field Description

Field Name	Description
Event Date	Displays the event date.
Event Description	Displays the description of the event.
Description	The details of the advice.
X	

c. Click $\stackrel{\scriptstyle{\textstyle{\times}}}{\scriptstyle{\scriptstyle{\times}}}$ to close the window.

8.9 Finances

This denotes all the see all the linked finance account with the corresponding Finance amount.

9. Click **Finances** tab. The summary of all the linked finances account along with the amount appears.

OR Click **Settle** to initiate a settlement of Bill. For more details refer **Settlement of Bills** OR Click **Back**.

The View Import Bill screen appears.



				ATM 8	Branch Locator	English 🝷
≡ @futura bank		Search	Q	40 RA	Welcome, ritw Last login 5/25/23, 1	
View Islamic Import Etisalat ***213	Bill					
						1
Bill Number 032IULL223640005 UQUIDATED	Linked to LC 032ILSN223640053	Outstanding Amount AED 0			Maturity Date 1/31/23	
View Bill Details	Loans					
Discrepancies	Loan Account No	Loan Amount				
Attached Documents	xxxxxxxxxx0801	AED 11,000				
Shipping Guarantee	Back					
Linkages	 Displayed Local currency amount is indic 	cative and actual amount may differ.				
Charges & Taxes	,	,				
SWIFT Messages						
Advice						
Finances						9
						0
	Copyright © 2006, 2020, Oracle and/c	or its affiliates. All rights reserved. SecurityInformation Terms	and Conditions			

View Import Bill Under LC - Islamic - Finances

Field Description

Field Name	Description
Finance Account No.	The linked finances account.
Finance Amount	The finance amount of the linked finance account.

<u>FAQs</u>

1. Does this module cater to both DA and DP?

Yes, you can view your Bills in either of the cases, and when the condition is fulfilled, the changes are updated.

Home



9. Islamic Bill Discrepancies Acceptance

User can search amendments under Islamic Export Bills using various parameters like Beneficiary Name, Bill Number, Exporter Name and Importer Name.

Pre-Requisites

• User must have a valid corporate party Id and login credentials in place

How to reach here:

Dashboard > Toggle menu > Trade Finance > Letter of Credit > Import Letter of Credit > Bill Discrepancies Acceptance - Islamic

To search discrepancies in Import Bills:

- 1. Select the **Bill Discrepancy** option.
- 2. Enter the filter criteria, if required
- 3. The Islamic **Bill Discrepancy Acceptance** screen appears with the search results.

Islamic Bill Discrepancy Acceptance/Settlement - Search Result

😑 📮 Futura Bank	Q What would you like to do today?			Û	ос
↑ Islamic Bill Discrep	oancy Acceptance				
				10. 771 711 7	1999 N 19 19 19 19 19 19 19 19 19 19 19 19 19
Related Party	→				
1 Record(s)			🕹 Dow	mload 👻 🛄 Manage Col	umns
Filter	8				
Bill Reference Number $\widehat{}$ Pro	oduct Name 🗘	Beneficiary Name 💲	LC Reference Numbe	er 🌣 🛛 Bill Amour	it≎
PK2IBLA221100501 INC	COMING SIGHT BILLS UNDER LC ADVANCE	MARKS AND SPENCER	PK2ILIN221105001	GBP 5,00	0.00
				Help	

Field Name	Description
Filter	
All Importers	The filter criteria to search the record on the basis of Importer Name.
Search Result	



Field Name	Description
Bill Reference Number	The Import Bill reference number. Displays the link to view the Import Bill details.
Product Name	The product of the Import Bill.
Beneficiary Name	The name of the beneficiary of the Import Bill.
LC Reference Number	The LC which is linked to the Bill.
Bill Amount	The Import Bill amount.
	The Import Bill amount.

- 4. Click on the desired **Bill Reference Number** to view the Import Bill details. The discrepancy details appears.
- 5. Click the **Download** icon to download the Acceptance record in selected format like PDFor CSV formats, if required.
- 6. Click on the Manage Column icon to setup a column preferences by rearranging or removing columns.

Bill Discrepancy Acceptance - Discrepancy Details

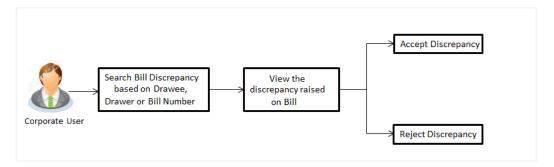
😑 📦 Futura Bank	Q What would you like to do today?				Ĉ⊠ oc
↑ Islamic Bill Discrep	oancy Acceptance				View Bill Details
GOODCARE PLC					
Party Name GOODCARE PLC More Information	Import Bill Reference No. PK2IBLA221100501	Product Name INCOMING SIGHT BILLS UNDER LO ADVANCE	Outstanding A GBP 5,000.0		
O Discrepancy Details	Bill No. PK2IBLA221100501 - Discre Details	pancy		Accept Al	II Reject All
 Settlement Details Forex Deals 	Sr No. ♀ Description ♀		Received 🗘 Ad Date	ction ¢	Remarks ≎
 Charges & Taxes Attachments 	1 BILL OF LADING NOT	SUBMITTED AS PART OF DOCUMENTS	4/20/2022	Reject	Remarks are mandato ry
-	Next Back				Help



9.1 Initiate customer acceptance for Islamic Bill Discrepancy

Using this option, you can accept discrepancies in Import Islamic Bills for further action from Bank or reject it.

Workflow



To initiate customer acceptance for Bill discrepancy:

- 1. Enter the search criteria, if required.
- 2. Click Search. The Islamic Bill Discrepancy Acceptance screen appears with the search result.
- 3. Click the required link in the **Bill Reference Number** column. The **Bill Discrepancy Acceptance** screen appears with the discrepancy details.

9.2 Bill Discrepancy Acceptance - Discrepancy Details

😑 👕 Futura Bank	Q What would you like to do today?				Ĉ⊠ oc
↑ Islamic Bill Discrep GOODCARE PLC ***044	ancy Acceptance				View Bill Details
GOODCARE PLC					
Party Name GOODCARE PLC More Information	Import Bill Reference No. PK2IBLA221100501	Product Name INCOMING SIGHT BILLS UNDER L ADVANCE	Outstandin C GBP 5,000		
⊘ Discrepancy Details	Bill No. PK2IBLA221100501 - Discrep Details	bancy		Accept	All Reject All
Settlement Details Forex Deals	Sr ≎ Description ≎ No.		Received 🗘 Date	Action 🗘	Remarks 🗘
 Charges & Taxes Attachments 	1 BILL OF LADING NOT S	UBMITTED AS PART OF DOCUMENTS	4/20/2022	Reject	Remarks are mandato ry
	Next Back				Help

Islamic Bill Discrepancy Acceptance - Discrepancy Details



Field Name	Description
Party Name	The name of the applicant is displayed.
Import Bill Reference No.	The import bill reference number.
Product Name	The import bill product name under which the LC is created.
Outstanding Amount	Displays the outstanding amount of the import bill.
Maturity Date	The maturity date of the import Bill.
	This field appears if the user click on More Information link.
Linked to LC	Displays the reference number of the LC.
	This field appears if the user click on More Information link.
Sr No.	The serial number of the discrepancy records.
Description	The reason for raising the discrepancy.
Received Date	Displays date on which the discrepancy has been identified and received.
Action	The resolution status of the discrepancy.
	The options are:
	Accept
	Reject
Remarks	The remarks if any.

- 4. From the **Action** column, enable/disable the option.
- 5. In the **Remarks** field, enter the remarks, if any.
- Click Next to go to the next tab. OR click the Settlement Details tab. The Settlement Details tab appears in the Bill Discrepancy Acceptance screen. OR

OR

Click **Cancel** to cancel the transaction, The **Dashboard** appears.



OR

Click **Accept All** to accept all discrepancies or click **Reject All** to reject the discrepancies. A pop screen appears, enter the remarks, if any and click **Submit**. The transaction accepted / rejected based on input.

9.3 Bill Discrepancy Acceptance – Settlement Details

In this section user can see and enrich the settlement details.



😑 🐚 Futura Bank	Q What would you like to do today?			Ĉ፼ oc
↑ Islamic Bill Discrep GOODCARE PLC ***044	pancy Acceptance			View Bill Details
GOODCARE PLC				
Party Name GOODCARE PLC More Information	Import Bill Reference No. PK2IBLA221100501	Product Name INCOMING SIGHT BILLS UNDER LC ADVANCE	Outstanding Amount GBP 5,000.00	
Ø Discrepancy Details	Settlement Details			
Settlement Details	Bill Reference Number PK2IBLA221100501			
 Forex Deals Charges & Taxes Attachments 	Bill Reference Number PK2IBLA221100501 Local Currency Value GBP 5,000,00	Maturity Date 4/20/2022 Outstanding Bill Amount GBP 5,000.00	Exporter Name MARKS AND SPENCER Payment Type SIGHT	
	The Local currency equilablent is based on curre Settlement Account xxxxxxxxxxX3012 Current Balance : GBP 997,382,239,96	ent dete exchange rate and the final value may vary.		
	Next Back			P

Bill Discrepancy Acceptance – Settlement Details

Field Name	Description
Party Name	The name of the applicant is displayed.
Import Bill Reference No.	The import bill reference number.
Product Name	The import bill product name under which the LC is created.
Outstanding Amount	Displays the outstanding amount of the import bill.
Maturity Date	The maturity date of the export Bill.
	This field appears if the user click on More Information link.
Linked to LC	Displays the reference number of the LC.
	This field appears if the user click on More Information link.
Settlement Details	
Bill Reference Number	The import bill reference number.
Bill Reference Number	The import bill reference number.



Field Name	Description
Maturity Date	The maturity date of the export Bill.
	This field appears if the user click on More Information link.
Exporter Name	The name of Exporter party.
Local Currency Value	The Bill value in local currency.
Outstanding Bill Amount	The outstanding amount for the settlement of Bill.
Payment Type	The type of payment associated with the Bill.
	The options are:
	Sight
	Usance
Pay with Collateral	The option to select whether collaterals are to be used.
	This option is enabled, if Collateral is available in the underlying bill.
	Click the View Collateral Details link to view the collateral details.
Settlement Account	The account number from the available settlement account and user can change it to any other settlement account linked to the customer.
Apply for Loans	The option to select whether loans are to be used for bill settlement.

8. Click the <u>View Collateral Details</u> link to view the collateral details. The **Collateral Details** overlay screen appears.

9. Select the Settlement Account option, if settlement account are to be used for bill settlement

- a. From the **Settlement Account** list, select the appropriate option.
- 10. Select the Apply for Loans option, if loans are to be used for bill settlement.
 - a. In the Settle Available Balance, select the appropriate option.
 - b. From the Loan Product field, change the product if required.
- 11. In the **Tenor** field, modify the value for tenor, if required.
- Click Next to save the details entered and proceeds to next level of details. OR Click Cancel to cancel the transaction, The Dashboard appears. OR

Click **Back** to go back to previous screen.



9.4 Bill Discrepancy Acceptance – Forex Deals

This tab allows the user to link forex deals.

Bill Discrepancy Acceptance – Forex Deals

😑 🛢 Futura Bank 🛛 🖸	Q What would you like to do tod	lay?	Ç⊠ oc
↑ Islamic Bill Discrepai GOODCARE PLC ***044	ncy Acceptance		View Bill Details
GOODCARE PLC Party Name GOODCARE PLC More Information	Import Bill Reference No. PK2IULL221104501	Product Name Outstanding A INCOMING DOCUMENTARY USANCE BILLS GBP 100,000 UNDER LC ON ACCEPTANCE	
 Discrepancy Details Settlement Details Forex Deals 	Forex Deals Deal Reference Number	Exchange Rate	
 Charges & Taxes Attachments 	Link Forex Deals Total Bill AmountUSD 970.00	[Q Forex Reference Number
	Forex Reference O Number	Expiry ⊖ Exchange ⊖ Sell ⊖ Buy ≎ Lin Date Rate Amount ≎ Amount ≎ Lin	Ave ked Amount For Cor
	Total Selected Deals O	Total Linked Amount	USD 0.00
	Next Cancel Back		

Field Name	Description
Total Bill Amount	Displays the total bill amount.
Forex Reference Number	The deal reference number of the bill.
Expiry Date	The expiry date of the forex deal.
Exchange Rate	The exchange rate of the forex deal.
Sell Amount	The selling amount of the forex deal.
Buy Amount	The buying amount of the forex deal.
Linked Amount	The amount to be linked in the forex deal.

Field Name	Description
Available Forex Contract Number	Displays the available forex contract number.
Total Selected Deals	Displays the total selected deals.
Total Linked Amount	Displays the total Linked Amount linked in the forex deal.

13. Enter the **Forex Reference Number** in the search field and click . The searched **Deal Reference Number** record details appear. OR

Click the check box to select the required searched Deal Reference Number record.

- 14. In the Linked Amount field, enter the linked amount.
- 15. Click Next to save the details entered and proceeds to next level of details. OR
 Click Cancel to cancel the transaction, The Dashboard appears. OR
 Click Back to go back to previous screen.

9.5 Bill Discrepancy Acceptance - Charges

This tab lists charges and Taxes against bills.

 Click Charges tab. The charges and taxes in the Modify Bills screen. OR Click Back. The Modify Bills screen appears.

Bill Discrepancy Acceptance - Charges



↑ Islamic Bill Discrep	oancy Acceptance		View Bill Details
GOODCARE PLC			
Party Name GOODCARE PLC More Information	Import Bill Reference No. PK2IULL221104501	Product Name Outstanding Amount INCOMING DOCUMENTARY USANCE BILLS GBP 100,000.00 UNDER LC ON ACCEPTANCE	
Discrepancy Details	Charges and Taxes		
Settlement Details	-		
Sorex Deals	Account No	Description of Charges	Amount
⊘ Charges & Taxes	xxxxxxxxxx1039	▼ BILL AMEND CHARGES	GBP 10.00
⊘ Attachments	Total Charges		GBP 10.00
	Taxes		
	Account No	Description of Taxes	Amount
	No data to display.		
	Note : Charges, Taxes & Commissions mentio	ned here are indicative values and are subject to change at the time of transaction.	
	Next Back		

Field Description

Field Name	Description
Charges	
Account Number	Debit account number of the applicant.
Description of Charges	Displays the description of charges applicable.
Amount	Displays the amount of charges.
Total Charges	Displays the total charge amount.
Taxes	
Account Number	Debit account number of the applicant.
Description of Taxes	Displays the description taxes applicable.
Amount	Displays the amount of taxes.
Total Taxes	Displays the total tax amount.
	· · · · · · · · · · · · · · · · · · ·

17. From the Account No. list, select the applicant account.



18. Click **Next** to save the details entered and proceeds to next level of details. OR

Click **Cancel** to cancel the transaction, The Dashboard appears.

OR Click **Back** to go back to previous screen.

Note: If there is a Relationship pricing maintained for the customer, the same would be reflected in the charges instead of the standard pricing.

9.6 Bill Discrepancy Acceptance - Attachments tab

Displays the list of documents attached under the Import bills application. User can add multiple documents though it should be under the specified limits and supported formats.



Islamic Bill Discrepancy Acceptance GOODCARE PLC GOODCARE PLC Product Name GOODCARE PLC Import Bill Reference No. Prty Name Product Name GOODCARE PLC Product Name More Information Product Name Discrepancy Details Attachments Settlement Details Settlement Details Forex Deals Settlement Details Charges & Taxes File size should not be more than 5 MB. Supported files: JPEG, PNG, DOC, PDF, TXT, Multiple files can be uploaded at a time.	00
Party Name GOODCARE PLC Import Bill Reference No. PK2ISDP221103002 Product Name INCOMING SIGHT BILLS UNDER LC ON PAYMENT Outstanding Amount GBP 5,000.00 Import Bill Reference No. PK2ISDP221103002 Attachments Import Bill Reference No. PAYMENT Import Bill Reference No. PAYMENT Import Bill Reference No. PK2ISDP221103002 Attachments Import Bill Reference No. PAYMENT Import Bill Reference No. PAYMENT Import Bill Reference No. PK2ISDP221103002 Import Bill Reference No. PK2ISDP221103002 Import Bill Reference No. PAYMENT Import Bill Reference No. PAYMENT Import Bill Reference No. PK2ISDP221103002 Attachments Import Bill Reference No. PAYMENT Import Bill Reference No. PAYMENT Import Bill Reference No. PK2ISDP221103002 Import Bill Reference No. PK2ISDP221103002 Import Bill Reference No. PAYMENT Import Bill Reference No. PAYMENT Import Bill Reference No. PK2ISDP221103002 Import Bill Reference No. PK2ISDP21103002 Import Bill Reference No. PAYMENT Import Bill Reference No. PAYMENT Import Bill Reference No. PK2ISDP21103002 Import Bill Reference No. PK2ISDP21103002 Import Bill Reference No. PAYMENT Import Bill Reference No. PAYMENT Import Bill Reference No. PK2ISDP21103002 Import Bill Reference No. PAYMENT Import Bill Reference No. PAYMENT Import Bill Reference No. PK2ISDP21103002 Import Bill Reference No. PAYMENT Import Bill Reference No. PAYMENT	Details
GOODCARE PLC PK2ISDP221103002 INCOMING SIGHT BILLS UNDER LC ON GBP 5,000.00 More Information Discrepancy Details Attachments Image: Settlement Details Drag and Drop Image: Forex Deals Setect or drop files here.	
 Settlement Details Forex Deals Drag and Drop Select or drop files here.	
Forex Deals Select or drop files here.	
Attachments The characters that are available to be used for Document name (alphanumeric, dot, underscore and space) Please click on Upload to attach the documents. Document Time	
GUARANTEE All	
✓ Laccept the Terms & Conditions Submit Back Hey, Lam here to help if you need it	ļ

Bill Discrepancy Acceptance - Attachments tab

Field Name	Description
Drag and Drop	Click to browse and select the file to be uploaded or drag and drop the file to be uploaded.
Document	Displays the attached documents.
Attached	Displays the link to download the attached document.
Document Category	Displays the category of the document uploaded.
Document Type	Displays the type of the document uploaded.
Add Remarks	Displays the notes added, if any, for attaching the document.
	Click the icon to remove the attached document-



Field Name	Description
Special Instructions	Any instructions provided to bank for bills is mentioned here.

- 19. Click **Drag and Drop** to browse and select the required document present on your computer. The **Attach Document** popup window appears.
- 20. Select the required document present on your computer to upload.
- Click Upload to upload document. The Attach Documents tab appears along with list of attached documents. OR

Click i to remove the attached document.

- 22. OR Click **Delete** All to delete all the attachments.
- 23. Select the Kindly Go through all the Standard Instructions, check box.
- 24. Click the <u>Standard Instructions</u> link to view the customer instructions maintained by bank from back office.
- 25. Select the I accept Terms and Conditions check box to accept the Terms and Conditions.
- 26. Click **Submit**. The **Bill Discrepancy Acceptance** review screen appears. Verify the details, and click **Confirm**.

OR Click **Cancel** to cancel the transaction. The **Dashboard** appears.

OR

Click **Back** to go back to previous screen.

27. The success message initiation of Bill Discrepancy Acceptance appears. Click **Go to Dashboard**, to navigate to the dashboard.

Home



10. Settlement of Bills - Islamic

Once the goods are shipped and the Importer receives the trade documents, the Exporter draws out the Bills to be paid by the Importer. With the introduction of the 'Settlement of Bill' transaction, the Importer can now liquidate the Bills he has received under his Import LC, i.e. he can instruct the bank to pay the Bills he has received, from one of his accounts. The user can also use one of his booked forward deals while settling the Bill.

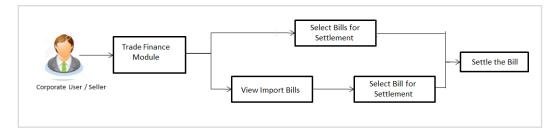
The user can settle either multiple bills from his account, with or without a forex deal, or apply for a finance to settle the bills.

Using this option, user can settle single as well as multiple Islamic Export Bills from the channel, as per the Sharia laws.

Pre-Requisites

- User must have a valid corporate party Id and login credentials in place
- At least a single Import Bill should exist for the party ID and party must having view rights for it

Workflow



These are explained in detail underneath.

How to reach here:

Dashboard > Toggle menu > Trade Finance > Letter Of Credit > Import Letter of Credit > Settlement of Bills - Islamic

10.1 Single Bill Detailed Settlement Instruction - Islamic

This facility allow the corporate users, to settle single Islamic Import Bills so that transaction can be initiated directly from channel as per the laws.

To settle a single Bill:

1. Navigate to Settlement of Bills - Islamic transaction.



			View	er 🝷 ATM & Branch Locator	English 👻
≡ III futura bank		Search	Q. 400 (Welcome, Obdx checkr V Last login 8/26/22, 5:27 PM	t°
Bill Settlement-Islamic GOODCARE PLC ***044 Select the mode of settlement for your Bills. Single Bill Multible	Bill Beterence Number PK2BL21450001 Reset Bill Reference Number PK2BL21450001 Local Currency Value GBP 600,000.00 Amount to settle GBP 100,000 Process Particulateral CBP 100,00 Particulateral CBP 100,00 Amount to settle CBP 100,00 Amount t	2	Q AS C		f
	finance getting passed. Please contact Bank *Note : The Local currency equivalent is bas to process and initiate a finance, based on th	ed on current date exchange rate and the final	I value may vary.Bank will take up your request t guarantee of finance getting passed. Please		
	Copyright © 2006, 2020, Oracle and/or its aff	iliates. All rights reserved. [SecurityInformation] Te	erms and Conditions		

Single Bill Detailed Settlement Instruction - Islamic

Field Name	Description
Party ID	The party ID of applying party.
Lookup Bill Reference	The option to select Bill reference number, which is attached to the Bill.
Bill Reference Number	The import bill reference number, which is attached to the Bill.
Maturity Date	The maturity date of the export Bill.
Exporter Name	The name of Exporter party.
Local Currency Value	The Bill value in local currency.
Outstanding Bill Amount	The outstanding amount for the settlement of Bill.



Field Name	Description
Payment Type	The type of payment associated with the Bill.The options are:SightUsance
Amount to Settle	The bill settlement amount.
Pay With Collaterals	The user can select the collaterals linked for single import bill settlement. The user can click the View Collaterals link to view the collateral details.
Settlement Account	The user can select the CASA account that he wishes to use for settlement of bill.
	Note : The balance in CASA account should be equal or more than the equivalent amount of bill in bill's currency, which is being settled, in case of single bill being liquidated.
Apply for Finances	The user can select this option to apply for a finances directly from the page. Bank would be informed that the corporate user is looking for a loan.

2. Select the Single Bill Detailed settlement instruction tab.

3. From the **Lookup Bill Reference No** list, select the appropriate export bill reference number. OR

Click the Advanced Lookup link. The Advanced Lookup overlay screen appears.



Advanced Lookup

Bill Reference Number							
Importer Name							
All Parties							
Exporter Name PHIL HAMPTON							
Linked LC Number							
Bill Amount Range							
All	∽ From		То				
Bill Date Range From	Ē	То					
Apply Cancel	Clear						
Bill Reference	Exporter V	Importer Name 🗸 🗸	Release Against 🗸 🗸	Transaction 🗸	Bill	Equivalent Bill 🗸	Status
Number	- value						
	PHIL HAMPTON	NATIONAL FREIGHT CORP	INCOMING USANCE BILLS UNDER LC ACCEPTANCE	05 May 2021	GBP1,000.00	GBP1,000.00	ACTIV
Number							_
Number V PK2IBLL211250512	PHIL HAMPTON	CORP NATIONAL FREIGHT	ACCEPTANCE	05 May 2021	GBP1,000.00	GBP1,000.00	ACTIV
Number V PK2IBLL211250512 V PK2IBLL211250510 V	PHIL HAMPTON	CORP NATIONAL FREIGHT CORP NATIONAL FREIGHT	ACCEPTANCE INCOMING USANCE BILLS UNDER LC ACCEPTANCE INCOMING USANCE BILLS UNDER LC	05 May 2021 05 May 2021	GBP1,000.00 GBP1,000.00	GBP1,000.00 GBP1,000.00	ACTIV ACTIV ACTIV
Number V PK2IBLL211250512 PK2IBLL211250510 PK2IBLL211250505 PK2IBLL211250505	PHIL HAMPTON PHIL HAMPTON PHIL HAMPTON	CORP NATIONAL FREIGHT CORP NATIONAL FREIGHT NATIONAL FREIGHT	ACCEPTANCE INCOMING USANCE BILLS UNDER LC ACCEPTANCE INCOMING USANCE BILLS UNDER LC ACCEPTANCE INCOMING USANCE BILLS UNDER LC	05 May 2021 05 May 2021 05 May 2021	GBP1,000.00 GBP1,000.00 GBP1,000.00	GBP1,000.00 GBP1,000.00 GBP0.00	(ACTIV

Field Name	Description
Bill Reference Number	The bill reference number, which is attached to the Bill.
Importer Name	The name of Importer party.
Exporter Name	The name of Exporter party.
Linked LC Number	The LC number to whom the Bill is linked.
Bill Amount Range	The Bill amount range.
Currency	The currency of the bill.
Bill Date Range	The bill start date and end date.
List of Bills	
Bill Reference Number	The bill reference number.
Exporter Name	The name of Exporter party.



Field Name	Description
Importer Name	The name of Importer party.
Release Against	The type of LC against which the bill is released.
Transaction Date	The date of the transaction.
Bill Amount	The Bill amount.
Equivalent Bill Amount	The equivalent Bill amount.
Status	The status of the bill.

- 4. Enter the filter criteria to search the bill.
- Click Apply. The Advanced Lookup screen appears with the search results. OR Click Cancel to cancel the transaction. OR Click Clear to clear the filter criteria.
- 6. Click on the desired **<u>Bill Reference Number</u>** link.
- Click Verify. The parent Import LC details appear. OR Click Reset to clear the search.
- 8. In the Amount to Settle field, enter the bill settlement amount.
- 9. Select the option for mode of settlement.
 - a. Select **Pay With Collaterals** option, if you wish to settle the bills using collaterals linked. The user can click the **View Collaterals** link to view the collateral details.
 - b. Select the CASA Account option, if he wishes to use it for settlement of bill.
 - c. Select this **Apply for Finance** option to apply for a finance directly from the page.



Link Forex Deals

		Link Forex Deals					×	
🗮 🕼 futura bank Search		Link Forex Deals			Search		Q.	
Bill Settlement-Islamic		Total Bill Amount					USD1,200.00	
GOODCARE PLC ***044		Deal Reference Number \sim	Expiry Date 🗸	Exchange Rate 🗸	Sell Amount \smallsetminus	Buy Amount \smallsetminus	Linked Amount 🗸	
Select the mode of settlement for your Bills. Single Bill Multiple Bill		PK2FXF1200764508	16 Jul 2021	1.33	USD2,660.00	GBP2,000.00		
Tetaled antiennent instruction Settie multiple bills guicky Settlement De(ails Set	ettlement (PK2FXF1200767507	16 Jul 2021	1.33	USD2,660.00	GBP2,000.00		
Charges and taxes		PK2FXF1200766008	16 Jul 2021	1.33	USD101,080.00	GBP76,000.00	USD100.00	
Loo	okup LC Refer 21BLL211254	PK2FXF1200764003	26 Nov 2021	1.33	USD2,660.00	GBP2,000.00		
	Reference No 21BLL211254	PK2FXF1200764004	26 Nov 2021	1.33	USD42,560.00	GBP32,000.00		
Lee	cal Currency \	PK2FXF1200765505	26 Nov 2021	1.33	USD2,660.00	GBP2,000.00		
	cal Currency \ BP3,846.15	Page 1 of 1	(1-6 of 6 items)	K ← 1 → →				
	sount to settle 5D1,200.00 Selec	Total Selected Deals					Total Linked Amount USD100.00	
	Curre	Submit Close						

Field Description

Field Name	Description
Total Bill Amount	Displays the total bill amount.
Deal Reference Number	The deal reference number of the forex deal.
Expiry Date	The expiry date of the forex deal.
Exchange Rate	The exchange rate for the forex deal.
Sell Amount	The selling amount of the deal.
Buy Amount	The buying amount of the deal.
Linked Amount	The amount to be linked in the forex deal.
Total Selected Deals	Displays the total selected deals.
Total Linked Amount	Displays the total Linked Amount.

a. Enter the **Deal Reference Number** in the search field and click ^Q. The searched **Deal Reference Number** record details appear. OR Click the check box to select the required searched **Deal Reference Number**

record.



- b. In the Linked Amount field, enter the linked amount.
- c. Click **Submit**. The selected deal reference number appears. OR

Click Close to close the Link Forex Deals overlay screen.

29. Click **Next** to save the details entered and proceeds to next level of details. OR

Click $\ensuremath{\textbf{Cancel}}$ to cancel the transaction, The Dashboard appears. OR

Click **Back** to go back to previous screen.

10.1.1 Forex Deals

This tab allows the user to link forex deals. This tab allows the corporate user to provide a Deal Reference Number and the FX rate on the screen, when they do not have any pre-booked deal to be used or an existing deal. The user can pass these details to the bank.

Bill settlement using deal is available to maker and approver users in maker activity log and pending approval details section to re-initiate and approve the transactions respectively.

						ATM & Branch Locator E
futura bank			Search		Q. 418	Welcome, Obdx ch Last login 11/21/22, 11:19 A
Bill Settlement-Islamic						
Gloria Rodrigues ***044						
Select the mode of settlement for your Bills.						
Single Bill Multiple Bill Detailed settlement instruction Settle multiple bill	ls quickly					
Settlement Details	Forex Deals					
⊘ Forex Deals		5 J D J				
⊘ Charges and taxes	Deal Reference Number	Exchange Rate				
⊘ Attachments						
	Link Forex Deals			Search		Q,
	Total Bill Amount					USD 100.00
	Forex Reference Number	Expiry Date 🗘	Exchange Rate 🗘	Sell Amount 🗘	Buy Amount 🗘	Linked Amount 💲
	PK2FXF1200764512	6/30/21	1.33	GBP 75,187.97	USD 100,000.00	
	PK2FXF1200767005	9/24/21	1.43	GBP 286,000.00	USD 408,980.00	
	PK2FXF1200767007	8/27/21	1.43	GBP 699.30	USD 1,000.00	
	PK2FXF1200766507	7/29/21	1.43	GBP 97,202.80	USD 139,000.00	
	Total Selected Deals					Total Linked Amount USD 0.00
	Next Cancel B	lack				
	Copyright © 2006, 2020, Oracle and/o	r its affiliates. All rights r	eserved. SecurityInformatic	on Terms and Conditions		



Field Description

Field Name	Description
Deal reference Number	The deal reference number of the forex deal to be entered, when pre-booked deal is not available or the user do not want to use an existing deal.
Exchange Rate	The exchange rate for the forex deal.
Total Bill Amount	Displays the total bill amount.
Forex Reference Number	The deal reference number of the bill.
Expiry Date	The expiry date of the forex deal.
Exchange Rate	The exchange rate of the forex deal.
Sell Amount	The selling amount of the forex deal.
Buy Amount	The buying amount of the forex deal.
Linked Amount	The amount to be linked in the forex deal.
Available Forex Contract Number	Displays the available forex contract number.
Total Selected Deals	Displays the total selected deals.
Total Linked Amount	Displays the total Linked Amount linked in the forex deal.

- 30. In the Deal Reference Number field, enter the deal reference number.
- 31. In the Exchange Rate field, enter the exchange rate.
- 32. Enter the **Deal Reference Number** in the **Search** field and click ^Q. The searched **Deal Reference Number** record details appear. OR
 - Click the check box to select the required searched **Deal Reference Number record**.
- 33. In the Linked Amount field, enter the linked amount.
- 34. Click Next to save the details entered and proceeds to next level of details. OR
 Click Cancel to cancel the transaction, The Dashboard appears. OR
 Click Back to go back to previous screen.

10.1.2 Charges and Taxes tab

This tab captures the charges and taxes for the single bill settlement Instruction application process.





Charges and Taxes tab

E Ipfutura bank Search	Q			ل Welcome, OBDX make Last login IS Feb 02:54 PM
Bill Settlement-Islamic GOODCARE PLC ***044				
Select the mode of settlement for your Bills. Single Bill Octailed settlement instruction Settle multiple Bill	quistly			
 Settlement Details 	Charges and Taxes			
© Charges and taxes	Charges			
⊘ Attachments	Account No Description of Charges	Value Date	Amount	Equivalent Amount
	xxxxxxxxxxxx0017 V SWIFT CHARGES FOR LC ISSUE	05 May 2021	GBP50.00	GBP50.00
	xxxxxxxxxxxx00017 V COURIER CHARGES FOR LC ISSUE	E 05 May 2021	GBP50.00	GBP50.00
	xxxxxxxxxxx00000000000000000000000000	05 May 2021	GBP50.00	GBP50.00
			GBP150.00	
	Taxes			
	Account No Description of Taxes	Value Date	Amount	Equivalent Amount
	xxxxxxxxxxxxx017 > LCTAX1	05 May 2021	GBP4.00	GBP4.00
	xxxxxxxxxxxx017 >> LCTAX2	05 May 2021	GBP62.50	G8P62.50
	xxxxxxxxxxxx0017 V LCTAX	05 May 2021	GBP8,000.00	GBP8,000.00
			GBP8,066.50	
	Commissions			
	Account No Commission Value Date	e Percentage	Amount	Equivalent Amount
	No data to display.			
	Note : Charges, Taxes and Commissions mentioned here are inc	dicative values and are subject to c	hange at the time of trai	nsaction.
	Next Cancel Back			
Copyr	ight © 2006, 2020, Oracle and/or its affiliates. All rights re	served. SecurityInformation Te	erms and Conditions	

Field Name	Description
Charges	
Account No	The account which will be charged for the specific charge.
Description of Charges	The description of the charges.
Amount	The amount that is maintained under the charge.
Total Amount	Displays the total charge that will be levied in the transaction.
Taxes	
Account No.	The account to be earmarked for taking the Taxes.
Description of Taxes	Displays the description charges applicable.



Field Name	Description
Amount	Displays the amount of taxes.
Total Amount	Displays the total tax amount.
Commissions	
Account No.	The account from which the commission will be taken.
Commissions for	The commission component.
Percentage	The percentage of commission.
Amount	The commission amount.
Total Amount	Displays the total commission amount.

- 35. In the **Charges**, **Taxes**, and **Commissions** section, select the appropriate account, from the **Account No**. list
- 36. Click **Next** to save the entered details and proceed to the next level.

OR Click the **Attachments** tab. OR Click **Back** to go back to previous screen. OR Click **Cancel** to cancel the transaction. The **Dashboard** appears

Note: If there is a Relationship pricing maintained for the customer, the same would be reflected in the charges instead of the standard pricing.

10.1.3 Attachments tab

The user can attach documents to the application in this tab.

To Attach Documents:



Attachments tab

			View	er 👻 ATM & Branch Locator
futura bank		Search	Q. 200	Welcome, Obdx chee Last login 8/27/22, 4 21 PM
Bill Settlement-Islamic				
GOODCARE PLC ***044				
Select the mode of settlement for your Bills				
Single Bill Multip Detailed settlement instruction Settle n	le Bill ultiple bills quickly			
Settlement Details	Attachments			
Forex Deals	[
Charges and taxes	Drag and Drop Select or drop files here.			
⊘ Attachments	File size should not be more than 5 MB. Supported files: .JPE	EGPNG, .DOC, .PDF, .TXT, .ZIP. Multiple file	s can be uploaded at a time.	
	LetterofCredit.txt GUARA 🔻	Aadhar Card 👻 Ado	l Remarks	ជា
	Upload Delete All Special Instructions Instruction 1			
	I accept the Terms & Conditions			
	Preview			
	Submit Cancel Back			

Field Name	Description
Drag and Drop	Click to browse and select the file to be uploaded or drag and drop the file to be uploaded.
Document Name	Displays the name of the attached documents.
	Displays the link to download the attached document.
Document Category	Displays the category of the document uploaded.
Document Type	Displays the type of the document uploaded.
Add Remarks	Displays the notes added, if any, for attaching the document.
	Click the icon to remove the attached document-
Special Instructions	The special instructions that is to be passed to the bank.



- 37. Click **Drag and Drop** to browse and select the required document present on your computer. The **Attach Document** popup window appears.
- 38. Select the required document present on your computer to upload.
- 39. Click **Upload** to upload document. The Attach Documents tab appears along with list of attached documents.

OR

Click to remove the attached document. OR

Click Delete All to delete all the attachments.

- 40. In the Special Instructions field, enter the remarks/special instructions.
- 41. Select the **I accept the Terms and Conditions** check box to accept the Terms and Conditions.
- 42. Click **Preview** to have a preview of draft.
- 43. Click Submit.

OR Click **Cancel** to cancel the transaction, The **Dashboard** appears. OR

Click **Back** to go back to previous screen.

44. The review screen appears. Verify the details, and click Confirm.

OR

Click **Cancel** to cancel the transaction. The **Dashboard** appears. OR

Click Back to go back to previous screen.

45. The success message bill settlement appears. Click **OK** to complete the transaction.

10.2 <u>Multiple Bill Detailed Settlement Instruction - Islamic</u>

This facility allow the corporate users, to settle multiple Islamic Bills so that transaction can be initiated directly from channel as per the laws.

To settle multiple Bills:

1. Navigate to Settlement of Bills - Islamic transaction.

Select the Multiple Bill Settlement multiple bills quickly tab.

2. Click \bigtriangledown to filter based on the below criteria.



Filter

🗮 🕼 futura bank	Filter	
Bill Settlement-Islamic	Bill Reference no	
GOODCARE PLC ***044 Select the mode of settlement for your Bills. Single Bill Multiple Bill	Available For Finance Please Select.	
Detailed settlement instruction Settle multiple bit Bill Settlement Select the mode of settlement for your Bills.	Importer Name Select Multiple Parties	
Current and Savings Account Finance	Exporter Name	
Bill Reference O Exporter O Number	Linked LC Number	
PK1IUIB211250003 SHIVA CORP		
C PK1IUIB211250004 SHIVA CORP	Bill Amount Range All From To	
PK1IUIB211250001 SHIVA CORP	Bill Maturity Date Range	
PK1IUIB211250003 SHIVA CORP	1/1/21 🛱 6/30/21	
PK1IUIB211250004 SHIVA CORP	Payment Type	
PK1IUIB211250001 SHIVA CORP	Sight O Usance	
PK1IUIB211250502 SHIVA CORP	Apply Cancel Clear	

Field Name	Description					
Bill Reference No	The bill reference number, which is attached to the Bill.					
Available for Finance	Whether the bill is available for finance or not. The options are:					
	YesNo					
Importer Name	The name of Importer party.					
Exporter Name	The name of Exporter party.					
Linked LC Number	The LC number to whom the Bill is linked.					
All	The currency in which collection is to be settled.					
Bill Amount Range - From	The start of the amount range used for searching the bill.					
Bill Amount Range - To	The end of the amount range used for searching the bill.					



Field Name	Description			
Payment Type	The type of payment.			
	The options are:Sight			
	Usance			

1. Click **Apply**. The search results appear based on the filter criteria. By Default the screen displays list of the collection in the Custom tab.

Multiple Bill Detailed Settlement Instruction - Islamic

E futura bank Search			Q,					Welcome, OBDX maker Last login 21 Feb 10.23 AM
Bill Settlement-Isla								
GOODCARE PLC *	**044							
Select the mode of settlement for								
Single Bill Detailed settlement instruction	Multiple Bill Settle multiple bills	quickly						
Bill Settlement								
Select the mode of settlement	t for your Bills.							
Current and Savings Acco	ount Finance	Custom						
Select All Bills						Filter Applied	~	V
Bill Reference V Number	Exporter V Name	$_{\rm Type}^{\rm Payment} \sim$	Linked LC 🗸 🗸	Maturity V Date	Bill ~	Outstanding V Bill Amount	Outstanding Bill Amount in Local V Currency	Available For V Finance
PK1IUIB211250004	SHIVA CORP	USANCE	PK1ILIN211252005	04 Jun 2021	GBP10,000.00	GBP10,000.00	GBP10,000.00	No
PK1IUIB211250001	SHIVA CORP	USANCE	PK1ILIN211252001	04 Jun 2021	GBP11,000.00	GBP11,000.00	GBP11,000.00	No
PK1IUIB211250507	SHIVA CORP	USANCE	PK1ILIN211253001	04 Jun 2021	GBP10,000.00	GBP10,000.00	GBP10,000.00	No
PK1IUIB211250503	SHIVA CORP	USANCE	PK1ILIN211252503	04 Jun 2021	GBP10,000.00	GBP10,000.00	GBP10,000.00	No
PK1IUIB211250003	SHIVA CORP	USANCE	PK1ILIN211252004	04 Jun 2021	GBP10,000.00	GBP10,000.00	GBP10,000.00	No
PK1IUIB211250504	SHIVA CORP	USANCE	PK1ILIN211252504	04 Jun 2021	GBP10,000.00	GBP10,000.00	GBP10,000.00	No
Page 1 of 6	(1-6 of 34 iter	ms) («	1 2 3 4 5 6	н н				
Total Selected Bills						Total Settle	ement Amount in Local Curr	
0							GBPC	0.00
Select Account								
xxxxxxxxxxx0017 Balance : GBP9,999,961,216,736.	19							
Special Instructions								
Submit Cancel	Back							
*Note : The Local currency equi	ivalent is based on	current date exchar	ige rate and the final value r	may vary				

3. Select the checkbox against the **Bill Reference Number** which is to be settled. OR

Select the **Select All Bills** check box to select multiple bills to apply for the settlement.



Field Name	Description				
Current and Savings Account / Finance/Custom	 Option to select a CASA account or Finance account. Current and Savings Account: The user can select the Current and Savings account that he wishes to use for settlement of bill. Note: The balance in CASA account should be equal or more than the equivalent amount of bill in bill's currency, which is being settled, in case of single bill being liquidated. Finance: The user can select this option to apply for a finance directly from the page. Bank would be informed that the corporate user is looking for a finance. Custom: The user can select this option to apply for custom finance. 				
Select All Bills	The option to select multiple bills to apply for the settlement.				
Check Box (Account Selection)	The option against each bill, to select a CASA account which he wishes to use. The available balance in the casa account is also displayed so that he can take an informed decision.				
Bill Reference Number	The Bill reference number. Displays the link to view the Islamic Import Bill details.				
Exporter Name	The beneficiary name against whom Bill is to be created.				
Payment Type	The type of payment associated with the Bill. It can be: • Sight • Usance				
Linked LC Number	The LC number to whom the Bill is linked.				
Maturity Date	The date on which the Bill will gets matured.				
Bill Amount	Displays the amount of the Import Bill.				
Outstanding Bill Amount	The outstanding amount for the settlement of Islamic Bill.				
Outstanding Bill Amount in Local Currency	The outstanding amount for the settlement of Islamic Bill in local currency.				



Field Name	Description
Available for Finance	Displays whether the bill is available for finance or not.
Total Selected Bills	Displays the total selected bill.
Total Settlement Amount in Local Currency	Displays the total settlement amount in local currency.
Input Payment D	etails
Select Account	Source account from which the funds are to be transferred for settlement of Bill.
Balance	Net balance in the selected source account.
Special Instructions	The special instructions that is to be provided against the shipment.

4. Select the **Current and Savings Account** option, if he wishes to use it for settlement of bill. OR

Select the **Finance** option to apply for a finance directly from the page.

- 5. From the **Select Account** list, select the account from which the transfer needs to be made for settlement of Bill.
- 6. Select the **Custom Account** and click the <u>Link Forex Deal</u> link. The <u>Link Forex Deal overlay screen appears.</u>

≡ lifetura bank	Link Forex Deals					
Bill Settlement-Islamic GOODCARE PLC ***044	Deal Reference Number	Exchange Rate				
Select the mode of settlement for your Bills.						
Single Bill Detailed settlement instruction Settle multiple bills quickly						0
Bill Settlement	Link Forex Deals			Search		Q,
Select the mode of settlement for your Bills.	Total Bill Amount					USD 0
Current and Savings Account Finance Custom	Forex Reference O Number	Expiry Date 0	Exchange Rate 🗘	Sell Amount 🗘	Buy Amount 🗘	Linked Amount 0
	PK2FXF120076A006	9/30/21	1.33	USD 148,960.00	GBP 112,000.00	
PK2IBLL211254001 Drawer Name Maturity Date Lis MARKS AND SPENCER 6/4/21 PM	PK2FXF1200764508	7/16/21	1.33	USD 2,660.00	GBP 2,000.00	
Input Payment Details	PK2FXF1200767507	7/16/21	1.33	USD 2,660.00	GBP 2,000.00	
Current and Savings Account	PK2FXF1200766008	7/16/21	1.33	USD 101,080.00	GBP 76,000.00	
	Total Selected Deals					Total Linked A
	Submit Close					

- a. In the Deal Reference Number field, enter the deal reference number.
 - b. In the **Exchange Rate** field, enter the exchange rate.



c. Enter the **Forex Reference Number** in the search field and click . The searched **Deal Reference Number** record details appear. OR

Click the check box to select the required searched **Deal Reference Number record**.

- d. In the **Linked Amount** field, enter the linked amount.
- Select the check box against the required Deal Reference Number and click Submit, the selected Deal Reference Number appears in the Forward Deal Reference Number field.Click Submit to initiate the selected Bills settlement. The Bill Settlement - Islamic – Review screen appears.

OR

Click **Cancel** to cancel the transaction.

OR

Click **Back** to navigate back to previous screen.

8. Verify the details, and click **Confirm**.

OR

Click **Cancel** to cancel the transaction.

OR

Click **Back** to navigate back to previous screen.

9. The success message initiation of Bill settlement appears.

OR

Click View Bill Settlement Details to view the Bill settlement details.

OR

Click Trade Finance Overview to go to the Trade Dashboard screen.

Note:

1) Corporate user can select multiple Bills for settlement.

2) Click on **Show More** to view more Bills under selected LC.

<u>Home</u>



11. Modify Islamic Bills

Using this option, you can modify the details of existing bills. You can search the required bill using different search criteria and download the bill list in different file formats.

The user can change the tenor which is automatically reflected in Maturity Date of the transaction. The user can change whether collaterals are to be used and whether Advance by Loan is required or Not.

User can further attach or change FX Deals, View the simulated charges, attach documents and submit transaction to Bank.

This transactions should follow the transaction aspects:

- Approval
- Audit Logs
- Send to Modify
- Bi-Directional Communication with Mid-Office

Pre-Requisites

• User must have a valid corporate party Id and login credentials in place

How to reach here:

Dashboard > Toggle menu > Trade Finance > Letter of Credit > Import Letter of Credit > Modify Bills – Islamic > Modify Islamic Bill

To modify the Islamic Bill:

- 1. The Modify Islamic Bill screen appears.
- 2. Click \forall to filter based on the filter criteria. The Filter overlay screen appears.

Modify Islamic Bill

=	🖡 Futura Bank	Q What	would you like to do	today?	Filters	×
î	Modify Isla GOODCARE PLC ***				Bill Reference Number	
12 WH			·/////////////////////////////////////		Exporter Name	
Rela	ated Party				Currency Bill Amount From Bill Amount To	
5 Red	cord(s)		Ø		Bill Date From	1
Bill	Il Reference 🗘	Exporter Name 🗘	Importer Name	Released Against 🗘		
PK	2IUAL221105501	MARKS AND SPENCER	GOODCARE PLC	INCOMING DOCUMENTARY USANCE BILLS (Apply Cancel Reset	
PK	21UAL221105502	MARKS AND SPENCER	GOODCARE PLC	INCOMING DOCUMENTARY USANCE BILLS U		-
PK	2IUAL221105503	MARKS AND SPENCER	GOODCARE PLC	INCOMING DOCUMENTARY USANCE BILLS U	Help	•)
PK	211101 221105001	MARKS AND SPENCER		INCOMING DOCUMENTARY LISANCE BILLS I		_



Field Description

Field Name	Description
Bill Reference Number	The export bill reference number, which is attached to the Bill.
Importer Name	The name of Importer party.
Exporter Name	The name of Exporter party.
Currency	The currency of the bill.
Bill Amount Range From	The start of the bill amount range used for searching the bill.
Bill Amount Range To	The end of the bill amount range used for searching the bill.
Bill Date Range From	The start date of the bill date range used for searching the bill.
Bill Date Range To	The end date of the bill date range used for searching the bill.
2 Enter the secret ority	

3. Enter the search criteria.

 Click Search. The Modify Islamic Bill screen appears with the search results. OR Click Reset to reset the search criteria.



↑ Modify Isla GOODCARE PLC ***04	mic Bill ≝			
Related Party		→		
36 Record(s)			\bigtriangledown Filters $ ight)$ $ ightarrow$ Download	Manage Column
Filter		8		
Bill Reference Number	Exporter Name 🗘	Importer Name	Released Against 💲	Transaction 🗧 🗘
PK2ESUC221106501	MARKS AND SPENCER	GOODCARE PLC	OUTGOING DOCUMENTARY SIGHT BILLS UNDER LC ON COLLECTION	4/20/2022
PK2ESUC221107004	MARKS AND SPENCER	GOODCARE PLC	OUTGOING DOCUMENTARY SIGHT BILLS UNDER LC ON COLLECTION	4/20/2022
PK2EUUA221107501	MARKS AND SPENCER	GOODCARE PLC	OUTGOING DOCUMENTARY USANCE BILLS UNDER LC ON ACCEPTANCE	4/20/2022
PK2ESUC221107001	MARKS AND SPENCER	GOODCARE PLC	OUTGOING DOCUMENTARY SIGHT BILLS UNDER LC ON COLLECTION	4/20/2022
PK2ESUC221107010	MARKS AND SPENCER	GOODCARE PLC	OUTGOING DOCUMENTARY SIGHT BILLS UNDER LC ON COLLECTION	4/20/2022
PK2ESUC221107521	MARKS AND SPENCER	GOODCARE PLC	OUTGOING DOCUMENTARY SIGHT BILLS UNDER LC ON COLLECTION	4/20/2022
PK2ESUC221107524	MARKS AND SPENCER	GOODCARE PLC	OUTGOING DOCUMENTARY SIGHT BILLS UNDER LC ON COLLECTION	4/20/2022
PK2ESUC221107526	MARKS AND SPENCER	GOODCARE PLC	OUTGOING DOCUMENTARY SIGHT BILLS UNDER LC ON COLLECTION	4/20/2022
PK2ESUC221107033	MARKS AND SPENCER	GOODCARE PLC	OUTGOING DOCUMENTARY SIGHT BILLS UNDER LC ON COLLECTION	4/20/2022
PK2ESUC221107025	MARKS AND SPENCER	GOODCARE PLC	OUTGOING DOCUMENTARY SIGHT BILLS UNDER LC ON COLLECTION	4/20/2022
PK2ESUC221107028	MARKS AND SPENCER	GOODCARE PLC	OUTGOING DOCUMENTARY SIGHT BILLS UNDER LC ON COLLECTION	4/20/2022

Modify Islamic Bill – Search Result

Field Description

Field Name	Description
List of Islamic Bills	
Bill Reference Number	The export bill reference number.
Importer Name	The name of Importer party.
Exporter Name	The name of Exporter party.
Release Against	The LC against which the bill is released.
Transaction Date	The date of the transaction.
Bill Amount	The Bill amount.
Equivalent Amount	The equivalent bill amount.

5. Click the **Download** icon to download the bill list. You can download the list in PDF or CSV formats.



- 6. Click on the Manage Column icon to setup a column preferences by rearranging or removing columns.
 - 7. Click the required link in the **Bill Reference Number** column. The **Modify Islamic Bill** details screen appears with the details of the selected Export Bill. By default, **Discount** tab appears.

Note: If there is a Relationship pricing maintained for the customer, the same would be reflected in the charges instead of the standard pricing.

11.1 Modify Islamic Bills - Settlement

User will be able to see the bill details along with the Base Date, Tenor and Maturity Date and will be allowed to change the tenor, which automatically would get reflected in Maturity Date of the transaction.

The user can change whether collaterals are to be used and Advance by Loan is required or not.

				Viewe	er 🝷 ATM & Branch Loca	ator English 🗸
\equiv 👰 futura bank		Search	Q,	4 00	Welcome, OBDX mal Last login 8/29/22, 1:55 PM	ker 🗸
Modify Islamic Bill GOODCARE PLC ***044					View Bill Details	
Party Name GOODCARE PLC	Import Bill Reference No. PK2IBLL211430001	Product Name INCOMING USANCE BILLS UNDER ACCEPTANCE		inding Amount		
More Information						
Settlement Details Forex Deals Charges Attachments	Settlement Details Base Date 5/23/21 Tenor 3 New Macuity Date will be: 6/22/21 C by with collateral Vew Collateral Details C Settlement Account C Settlement Account C Apply for Finances Balance: GBP 99999999797955,000.00 C Apply for Finances Balance: CBP 9999999997979555,000.00 C Apply for Finances C Barby Settlements C C Barby Settlements C C C C C C C C C C C C C C C C C C C		Limits Party (DEGODEA Limit	REPLC	Reset	
						<u> </u>
	Copyright © 2006, 2020, Oracle and/or its affiliates. All rig	ghts reserved. SecurityInformation Terms and C	onditions			

Modify Bills – Settlement Details

Field Name	Description
Party Name	The name of the applicant is displayed.
Import Bill Reference No.	The import bill reference number.
Product Name	The export bill product name under which the LC is created.



Field Name	Description
Outstanding Amount	Displays the outstanding amount of the export bill.
Maturity Date	The maturity date of the Bill.
	This field appears if the user click on More Information link.
Linked to LC	Displays the reference number of the LC.
	This field appears if the user click on More Information link.
Settlement Details	
Base Date	The date that is considered as base date for Bill application.
Tenor	The tenor of the Bill.
Pay with Collateral	The option to select whether collaterals are to be used.
	Click the View Collateral Details link to view the collateral details.

Settlement Account The settlement account number.

Apply for Finances The option to select whether finances are to be used.

- 8. In the **Tenor** field, enter the value for tenor.
- 9. Select the **Pay with Collateral** option, if collaterals are to be used for bill settlement.
 - a. Click the <u>View Collateral Details</u> link to view the collateral details. The **Collateral Details** overlay screen appears.
- 10. Select the **Settlement Account** option, if settlement account are to be used for bill settlement
 - a. From the **Settlement Account** list, select the appropriate option.
- 11. Select the **Apply for Finances** option, if finances are to be used for bill settlement.
- 12. Click **Next** to save the details entered and proceeds to next level of details. OR

Click **Cancel** to cancel the transaction, The Dashboard appears.

OR

Click **Back** to go back to previous screen.

11.1.1 Modify Islamic Bills – Forex Deals

This tab allows the user to link forex deals.

Modify Islamic Bills – Forex Deals



					View	ver 👻 ATM & Branch
🗏 🕼 futura bank			Search		۹ ۵۰	Welcome, OBDX Last login 8/29/22, 155
Modify Islamic Bill GOODCARE PLC ***044						View Bill Details
Party Name GOODCARE PLC	Import Bill Reference No. PK2IICD211400001		Product Name IMPORT DISCOUNT UNDER LC	USANCE BILL	Outstanding Amount USD 100,000.00	
More Information						
Settlement Details	Forex Deals					
Ø Forex Deals	Link Forex Deals			Search.		Q,
⊘ Charges	Total Bill Amount					USD 100,000.00
Ø Attachments	Forex Reference Number	Expiry Date	C Exchange C Rate	; Sell \$ Amount \$	Buy Amount	Linked Amount 0
	PK2FXF120076A006	9/30/21	1.33	USD 148,960.00	GBP 112,000.00	
	PK2FXF1200764508	7/16/21	1.33	USD 2,660.00	GBP 2,000.00	
	PK2FXF1200767507	7/16/21	1.33	USD 2,660.00	GBP 2,000.00	
	PK2FXF1200766008	7/16/21	1.33	USD 101,080.00	GBP 76,000.00	
	PK2FXF1200764003	11/26/21	1.33	USD 2,660.00	GBP 2,000.00	
	PK2FXF1200764004	11/26/21	1.33	USD 42,560.00	GBP 32,000.00	
	PK2FXF1200765505	11/26/21	1.33	USD 2,660.00	GBP 2,000.00	
	Page 1 of 1 (1-7 of	7 items)	$ \langle $			
	Total Selected Deals					Total Linked Amount USD 0.00
	Next Cancel Bac	k				
	Copyright © 2006, 2020, Oracle and/o	vrits affiliatos. A	l rights reserved. (Security) of or	nation Terms and Conditions		

Field Name	Description
Total Bill Amount	Displays the total bill amount.
Deal Reference Number	The deal reference number of the bill.
Expiry Date	The expiry date of the forex deal.
Exchange Rate	The exchange rate of the forex deal.
Sell Amount	The selling amount of the forex deal.
Buy Amount	The buying amount of the forex deal.
Linked Amount	The amount to be linked in the forex deal.



Total Selected Deals Displays the total selected deals.

Total Linked Amount Displays the total Linked Amount linked in the forex deal.

13. Enter the **Deal Reference Number** in the search field and click . The searched **Deal Reference Number** record details appear. OR

Click the check box to select the required searched **Deal Reference Number record**.

- 14. In the Linked Amount field, enter the linked amount.
- Click Next to save the details entered and proceeds to next level of details. OR Click Cancel to cancel the transaction, The Dashboard appears. OR

Click **Back** to go back to previous screen.

11.1.2 Modify Islamic Bills - Charges

This tab lists charges and Taxes against bills.

16. Click **Charges** tab. The **charges**, **Commissions and taxes** in the **Modify Islamic Bills** screen.

OR

Click Back. The Modify Islamic Bills screen appears.



Modify Islamic Bills - Charges

			Vi	ewer 👻 ATM & Branch Loo	ator English
= 🕼 futura bank		Search	Q 200	Welcome, Obdx che Last login 9/2/22, 3:30 PM	eckr 🧹
Modify Islamic Bill GOODCARE PLC ***044				View Bill Details	
Party Name GOODCARE PLC More Information	Import Bill Reference No. PK2IBLL211254001 Active	Product Name INCOMING USANCE BILLS UNDER LC ACCEPTANCE	Outstanding Amou USD 5,000.00	nt	
	Charges, Commissions & Taxes				
 Settlement Details Forex Deals 	Charges				
⊘ Charges	Account No	Description of Charges		Amount	
⊙ Attachments	8alance GBP 1,000,000,000,000,000,000.000	IB COURIER FEES		GBP 100.00	
	x000000000001039	IB SWIFT FEES		GBP 150.00	
	GBP 1000.000.000.000.000.000.000			GBP 550.00	
	Taxes				
	Account No	Description of Taxes		Amount	
	xxxxxxxxxx1039	BKTAX		GBP 39.45	
	Total Taxes			GBP 39.45	
	Next Cancel Back				
	Copyright © 2006, 2020, Oracle and/or its affiliates. All r	ights reserved. [SecurityInformation] Terms and Conditions			6

Field Name	Description
Charges	
Account Number	Debit account number of the applicant.
Description of Charges	Displays the description of charges applicable.
Amount	Displays the amount of charges.
Total Charges	Displays the total charge amount.
Taxes	
Account Number	Debit account number of the applicant.
Description of Taxes	Displays the description of taxes applicable.



Field Name	Description
Amount	Displays the amount of taxes.
Total Taxes	Displays the total tax amount.
Commissions	
Account Number	Debit account number of the applicant.
Description of Commissions	Displays the description of commissions applicable.
Amount	Displays the amount of commission.
Total Commissions	Displays the total commission amount.

- 17. From the **Account No.** list, select the applicant account.
- 18. Click **Next** to save the details entered and proceeds to next level of details. OR

Click $\ensuremath{\textbf{Cancel}}$ to cancel the transaction, The Dashboard appears. OR

Click **Back** to go back to previous screen.

Note: If there is a Relationship pricing maintained for the customer, the same would be reflected in the charges instead of the standard pricing.

11.1.3 Modify Bills - Attachments tab

Displays the list of documents attached under the Export bills application. User can add multiple documents though it should be under the specified limits and supported formats.



			Viewer 🗸	ATM & Branch Locator	English 🗸
😑 🕼 futura bank 🛛 Search	О,		Q We	elcome, OBDX maker 🧹 t login 21 Feb 10:37 PM	
Modify Islamic Bill GOODCARE PLC ***044					
Party Name GOODCARE PLC	Export Bill Reference No. PK2EBUC211252502		Outstanding Amount GBP1,100.00		
More Information					
Discount	Attachments				
Forex Deals	Drag and Drop	+			
© Charges	Select or drop files here.				
@ Attachments	File size should not be more than 5 MB. Sup LetterofCredit.txt	ported files: JPEG, PNG, DOC, PDF, TXT, ZIP. Multiple files can b	1		
	Upload Delete All				
	Standard Instructions Kindly go through all the Standard	Instructions			
	Special Instructions				
	I accept the Terms & Conditions				
	Submit Cancel Back				
	Copyright © 2006, 2020, Oracle and/or its affiliat	es. All rights reserved. SecurityInformation Terms and Con	nditions		

Modify Islamic Bills - Attachments tab

Field Description

Field Name	Description
Drag and Drop	Click to browse and select the file to be uploaded or drag and drop the file to be uploaded.
Document Attached	Displays the attached documents. Displays the link to download the attached document.
Document Category	Displays the category of the document uploaded.
Document Type	Displays the type of the document uploaded.
Add Remarks	Displays the notes added, if any, for attaching the document.
	Click the icon to remove the attached document-
Special Instructions	Any instructions provided to bank for bills is mentioned here.

19. Click **Drag and Drop** to browse and select the required document present on your computer. The **Attach Document** popup window appears.



- 20. Select the required document present on your computer to upload.
- 21. Click **Upload** to upload document. The Attach Documents tab appears along with list of attached documents.

OR

Click to remove the attached document.

OR

Click Delete All to delete all the attachments.

- 22. Select the Kindly Go through all the Standard Instructions, check box.
- 23. Click the <u>Kindly Go through all the Standard Instructions</u> link to view the customer instructions maintained by bank from back office.
- 24. Select the I accept Terms and Conditions check box to accept the Terms and Conditions.
- 25. Click **Submit**. The transaction is saved and the **Letter of Credit Initiation Review** screen appears.

OR Click **Back** to go back to previous screen. OR Click **Cancel** to cancel the transaction, The **Dashboard** appears.

- 26. The review screen appears. Verify the details, and click Confirm. OR Click Back to go back to previous screen. OR Click Cancel to cancel the transaction. The Dashboard appears.
- 27. The success message appears along with the reference number. Click **OK** to complete the transaction.

Home



12. View Islamic Export Letter of Credit

Using this option, you can view the details of existing Islamic Export Letters of Credit (LC) in the application. You can search the required Islamic LC using different search criteria and download the LC list in pdf.

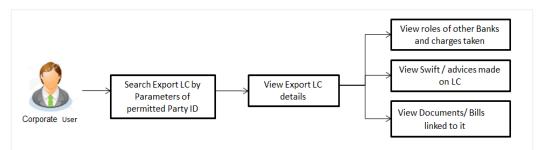
The Islamic LC details include LC amount, outstanding amount, date of issue, date of expiry, parties to the LC, bank details, payment terms, and shipment/goods/documents details. You can also view the Amendment details and the Bills presented under the LC. You can also download the Export Islamic LC list in pdf or CSV formats.

Note: Whenever the API services are called by the OBDX, then OBTF pass only those incoming and outgoing SWIFT messages details that are flagged as External by the bank in the "Trade Finance Message Type Maintenance" screen.

Pre-Requisites

- User must have a valid login credentials
- User must have certain Export LCs received by his bank under his party ID

Workflow



How to reach here:

Dashboard > Toggle menu > Trade Finance > Letter of Credit > Export Letter of Credit > View Islamic Export Letter of Credit

To view Islamic Export Letter of Credit:

The View Islamic Export Letter of Credit screen appears.



View Export Let	tter Of Credit-	Islamic							
GOODCARE PLC									
List of Recently Issue	ed Letter of Credits				Applicant Name				
All Parties									
	→				LC Status				
LC Number 0	Applicant O Name	Beneficiary Name \Rightarrow	Customer Reference ©	LC Amount	Eq All		•		
PK1ELIT211250001	PHIL HAMPTON	NATIONAL FREIGHT CORP	Number	GBP 10,000.00	LC Amount Range				
						From		То	
PK1ELIC211250503	SHIVA CORP	NATIONAL FREIGHT CORP		GBP 10,000.00	G LC Drawing Status				
PK1ELIC211250504	SHIVA CORP	NATIONAL FREIGHT CORP		GBP 10,000.00	G All		•		
PK1ELIC211250505	SHIVA CORP	NATIONAL FREIGHT CORP		GBP 10,000.00	G				
PK1ELIC211251001	SHIVA CORP	NATIONAL FREIGHT CORP		GBP 10,000.00	G Issue Date	Ē			(iii)
PK1ELIC211251502	SHIVA CORP	NATIONAL FREIGHT CORP		GBP 10,000.00	G 3/1/21 Expired Status		6/8/21		
PK1ELIC211251503	SHIVA CORP	NATIONAL FREIGHT CORP		GBP 10,000.00	G O Expired O Not Exp	ired			
PK1ELIC211250501	SHIVA CORP	NATIONAL FREIGHT CORP		GBP 10,000.00	G Expiry Date				
Page 1 of 29	(1-8 of 228 items)	< ∢ 1 2 3 4 5			From	i	То		Ē
		re listed here. Others will be liste		lease contact the bank i					
					Transfer Status				
					All		•		

View Islamic Export Letter of Credit

Field Name	Description
Customer Reference Number	The option to search export LC via customer reference number.
Applicant Name	The name of applying party.
LC Status	The status of Islamic LC currently. The options are: • Hold • Active • Cancelled • Closed • Reversed
LC Amount From	The start of the amount range used for searching the Islamic LC. Select the currency for the Islamic LC.
LC Amount To	The end of the amount range used for searching the Islamic LC.



Field Name	Description
LC Drawing	The Islamic LC drawing status.
Status	The options are:
	Partial
	• Full
	Undrawn
	Expired
Issue Date From	The start date of the issue date range used for searching the Islamic LC.
Issue Date To	The end date of the issue date range used for searching the Islamic LC.
Expiry Status	Select whether Islamic LC being searched is expired or not.
	The options are:
	• Expired
	Non Expired
Expiry Date From	The start date of the expiry date range used for searching the Islamic LC.
Expiry Date To	The end date of the expiry date range used for searching the Islamic LC.
Transfer Status	The transfer status.
	The options are:
	• All
	Transferable
	Transferred

1. From the **All Parties** list, select the appropriate option.

 Click Search. The View Islamic Export Letter of Credit screen appears with the search results. OR

Click $\ensuremath{\overleftarrow{\nabla}}$ to filter based on the above criteria.

3. Click the **Download** icon to download all or selected columns in the Islamic Export LC details list. You can download the list in PDF or CSV format.



List of Recently Issu	ed Letter of Credi	ts					1
Related Party	_→				ζ Search	Dow	nload
LC Number 🗘	Applicant Name	Beneficiary Name 🗘	Customer Reference ≎ Number	LC Amount ≎	Equivalent LC ≎ Amount	Outstanding Amount	Ou
PK1ELIC211250501	SHIVA CORP	NATIONAL FREIGHT CORP		GBP 10,000.00	GBP 10,000.00	GBP 11,000.00	
PK1ELIC211250504	SHIVA CORP	NATIONAL FREIGHT CORP		GBP 10,000.00	GBP 10,000.00	GBP 0.00	
PK1ELIC211250505	SHIVA CORP	NATIONAL FREIGHT CORP		GBP 10,000.00	GBP 10,000.00	GBP 11,000.00	
PK1ELIC211251001	SHIVA CORP	NATIONAL FREIGHT CORP		GBP 10,000.00	GBP 10,000.00	GBP 10,000.00	
PK1ELIC211250503	SHIVA CORP	NATIONAL FREIGHT CORP		GBP 10,000.00	GBP 10,000.00	GBP 11,000.00	
PK1ELIC211250506	SHIVA CORP	NATIONAL FREIGHT CORP		GBP 10,000.00	GBP 10,000.00	GBP 0.00	

View Export Letter of Credit – Search Result

Field Name	Description
LC Number	The Islamic LC number. Displays the link to details of the Export LC.
Applicant Name	The name of the Islamic LC applicant.
Beneficiary Name	The name of the Islamic LC beneficiary.
Customer Reference Number	The user provided customer reference number for the transaction.
LC Amount	The Export Islamic LC amount.
Equivalent LC Amount	The equivalent Islamic export LC amount.
Outstanding Amount	The Islamic Export LC outstanding amount.
Equivalent Outstanding Amount	The equivalent Islamic Export LC outstanding amount.
Issue Date	The issue date of the Islamic Export LC.



Field Name	Description
Date of Expiry	The Islamic Export LC expiry date.
LC Status	The Islamic Export LC status.
Total Equivalent Outstanding Amount	Displays the total outstanding equivalent amount in local currency.

 Click the required link in the LC Number column. The View Islamic Export Letter of Credit screen appears with the details of the selected LC.

By default, the **LC Details** tab appears.

5. Click **LC Details** tab.

Note: If there is a Relationship pricing maintained for the customer, the same would be reflected in the charges instead of the standard pricing.

12.1 LC Details

6. Click **LC Details** tab.

The LC Details tab appears in the View Islamic Export Letter of Credit screen. OR Click Back. The View Islamic Export Letter of Credit screen appears.

OR

Click **Cancel** to cancel the transaction, The **Dashboard** appears.



=	fedure beels -	Q,				Viewer V ATM &	Branch Locator English ∿
= (9)	futura bank Search	~				Last login 21 Feb 11:01 AM	
	View Islamic Export Letter C MARKS AND SPENCER +***153	f Credit					
	LC Reference No.	Product			LC Amount	Date of Expiry	
	PK2ELCI21125AD4U		Export LC Revolving		GBP1,000.00	03 Aug 2021	
	LC Details	LC Details					
	Attached Documents						
		51A Applicant MARKS AND SPENCER			40A Type of Documentary Credit		
	Amendments	MARKS AND SPENCER Address MARGUS2SXXX			Non Transferable Revolving Revolving Type		
	Bills	87 knights street			Time Repeat Frequency		
	Charges, Commissions & Taxes	Country United Kingdom Date of Application			Time Repeat Frequency 30 Days Auto Reinstatement		
	Swift Messages	05 May 2021			N0 Cumulative		
	Advice				Yes		
	Banks	31D Date of Expiry Pla 03 Aug 2021 TES	ce of Expiry		59 Beneficiary Name NATIONAL FREIGHT CORP		
	Assignment	310			Address PKBANK71XXX		
		LC Amount GBP1,000.00			Country GB		
	Transferred LC						
		10 10	ove (%)		39C Additional Amount Covered		
		Total Exposure GBP1,100.00					
		41A Credit Available By Sight Payment Credit Available With			42C Drafts At		
		TEST					
		Drafts No					
		Hide Information					
		Goods & Shipment					
		43P Partial Shipment Not Allowed			43T Transshipment Not Allowed		
		44A			44E		
		Place of Taking in Charge/Dis 44F Port of Discharge/Airport of I			Port of Loading/Airport of D 44B Place of Final Destination/Fo		
		44C/44D Shipment					
		≎ Goods ≎	Descriptio	n of Goods 🗘	Units 🗘	Price Per Unit	
		1 FURNITURE	VARIETY C	F FURNITURES			
					Total Amount		
		Hide Information					
		Documents					
		Document Name 🗸	Original 🗸	Copies 🗸	Clause 🗸		
		AIRDOC	0/0	0	View Clause		
		BOL	0/0	0	View Clause		
		INSDOC	0/0	0	View Clause		
		INVDOC	0/0	0	View Clause		
		MARDOC	0/0	0	View Clause		
		Page 1 of 2	(1-5 of 7 items)	K (1)2	→ >l		
		58A Additional conditions					
		48 Documents to be presented days after the date of shipm validity of this credit 0	within/beyond ent but within		Incoterms Cost, Insurance and Freight (na	med destination port)	
		Hide Information					

View Islamic Export Letter of Credit – LC Details



	Instruction		
	Issuing Bank WFBIUSOS WELLS FARGO LA WFBIUSOS	Advising Through Bank SWIFT ID	
	496 Special Payment Conditions for Beneficiary	49H Special Payment Conditions for Bank Only	
	49 Confirmation Instructions Without		
	722 Sender to Receiver Information Applicant Account for Charges	710 Charges	
	Special Instructions		
	Hide Information		
	Back		
	Displayed Local currency amount is indicative and actual amount m	ay differ.	
Copyrigh	nt © 2006, 2020, Oracle and/or its affiliates. All rights reserved. [Securityir	formation Terms and Conditions	

Field Name	Description
Party Name and ID	The name and ID of LC applying party.
LC Reference No.	Displays the reference number of the LC.
Product	The export LC product name under which the LC is created.
LC Amount	The amount availed against the LC.
Date of Expiry	The date when the LC expires and holds no more valid.
Applicant	The name of LC applicant.
Address	Displays the LC applicant address.
Country	Displays the country of the LC applicant.
Date of Application	The date of LC application.
Date of Expiry	Displays the expiry date of the LC.
Place of Expiry	Displays the place of LC expiry.
LC Amount	Displays the amount and currency of the LC.
Type of Documentary Credit	The type of documentary credit are:Transferable/ Non TransferableRevolving/Non Revolving
Revolving Type	Indicates revolving type.



Field Name	Description
Auto Reinstatement	Under a revolving LC, the amount is reinstated or renewed without any specific amendments to the LC. The credit becomes available for use again automatically.
Cumulative	Displays whether the frequency is cumulative for the LC. The unused amount would be used in the new LC in case of cumulative LC.
	The options are:
	• Yes
	• No
Transferable	Displays the form of the LC, either transferable/ non-transferable.
Beneficiary Details	
Beneficiary Name	The name of the LC beneficiary.
Address	The address of the LC beneficiary.
Country	The country of the LC beneficiary.
Product Details	
Product	The Export LC product under which the LC is created.
More Information	
Following fields appear if yo	ou click the More Information link.
Click the Hide Information	link to hide the fields.
LC Amount Tolerance Under %	Displays the tolerance of the LC, if tolerance is allowed.
Total Exposure	Displays the total LC amount including the positive tolerance, with the currency.



Field Name	Description					
Credit Available By	Indicates the manner in which credit is available when the bank is authorized to pay, accept, negotiate or incur a deferred payment undertaking for the credit.					
	The options are:					
	Acceptance					
	Def Payment					
	Mixed Payment					
	Negotiation					
Credit Available With	Indicates the bank where credit is currently available with.					
Negotiation/ Deferred	Indicates the details of mixed payment.					
Payment Details	This field is appears if the Mixed Payment option was selected in the Credit Available By field.					
Additional Amounts Covered	This field specifies any additional amounts available to the beneficiary under the terms of the credit, such as insurance, freight, interest, etc.					
Drafts At	The number of drafts available.					
Drafts section						
The number of drafts avai	ilable.					
Tenor (In Days)	The number of days of its validity.					
Credit Days From	Displays the date from which the Draft tenure shall be counted.					
Draft Amount	The amount which is seeked by beneficiary on representation of draft.					
Drawee Bank	The name of drawee bank, which would represent draft for claiming money against LC.					
Partial Shipment	Displays whether or not partial shipments are allowed under the documentary credit.					
Transshipment	Displays whether or not transshipment is allowed under the documentary credit.					
Place of Taking in Charge/ Dispatch From	The place of receipt from where shipment will be done.					



Field Name	Description				
Port of Discharge/ Airport of Destination	The port of discharge or airport of destination to be indicated on the transport document.				
Port of Loading/ Airport of Departure	The port of loading or airport of departure to be indicated on the transport document.				
Place of Final Destination/ For Transportation	The place of dispatch or taking in charge of the goods or loading on board.				
Shipment	Displays the latest date for loading on board/ dispatch/ taken in charge.				
More Information					
Following fields appear if yo	u click the More Information link.				
Click the Hide Information	link to hide the fields.				
Sr No	Serial Number.				
Goods	The type of good being shipped has to be chosen.				
Description of Goods	The description of goods.				
Units	The number of units of the goods				
Price Per Unit	The price per unit of the goods.				
Documents List					
Documents list have the list submitted and clauses they	st of documents along with the number of original or copies cater too.				
Document Name	Document Name				
Original	Original				
Copies	Copies				
Clause	Clause				

More Information

Following fields appear if you click the **More Information** link.

Click the **Hide Information** link to hide the fields.

Additional Conditions



Field Name	Description					
Documents to be presented within /beyond	The number of days after the date of shipment when the documents will be presented to bank.					
days after the date of shipment but within validity of this credit	On adding these days to the date of application, it should be within validity period.					
Instructions						
Issuing Bank	The name of the issuing bank.					
Issuing Bank Address	The address of the issuing bank.					
Advising Through Bank SWIFT ID	Displays the SWIFT ID and address of the Advising Bank.					
Special Payment Conditions for Beneficiary	User can input special payment conditions applicable to the beneficiary, for example, post financing request/ conditions.					
Special Payment Conditions for Bank Only	User can input special payment conditions applicable to bank without disclosure to the beneficiary, for example, post-financing request /conditions.					
Confirmation Instructions	The confirmation instructions for the requested confirmation party.					
Confirmation Expiry Date	The updated confirmation expiry date for the LC.					
More Information						
Following fields appear if you	u click the More Information link.					
Click the Hide Information	link to hide the fields.					
Sender to Receiver Information	The additional information for the receiver.					
Applicant Account for Charges	The applicant account for charges.					
Charges, Commissions & Taxes	The details of charges.					

7. Click the **View Clause** link to view the already maintained clause.

12.2 Attached Documents

This tab displays the list of all documents uploaded by user. It allows the user to download the attachments done under the selected Islamic Export LC.



8. Click Attached Documents tab to view the attached documents. OR Click Back. The View Islamic Export Letter of Credit screen appears.

OR Click **Cancel** to cancel the transaction. The **Dashboard** appears.

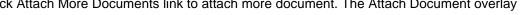
Attached Documents

								Viewer \checkmark	ATM & Branch Locator	English \vee
≡¢nfi	utura bank Search		Q						elcome, OBDX maker 🧹 at login 21 Feb 06:12 PM	
	View Islamic Export Letter MARKS AND SPENCER ***153	r Of Credi	it							
	LC Reference No. PK2ELIR21125A7PV		Product Islamic Export LC	Non Revolving	LC Amo GBP20,			Date of Ex 03 Aug 2		
	LC Details	Attach	ed Documents							
	Attached Documents	Sr No	Document Id	Document Category	Document Type	Remarks	Action	Attach Mo	re Documents	
	Amendments	1 New	7804	DOCUMENT1	Bill_of_lading		Ŵ			
	Bills	Back								
	Charges, Commissions & Taxes	① Displaye	d Local currency am	ount is indicative and actual	amount may differ.					
	Swift Messages									
	Advice									
	Banks									
	Assignment									
	Transferred LC									
										-
										\frown
	c	Copyright © 20	06, 2020, Oracle and	d/or its affiliates. All rights re	served. SecurityInformat	ion Terms and Co	onditions			

Field Description

Field Name	Description
Sr No	The serial number of the attached document record.
Document ID	Displays the unique identification number for the attached document. Displays the link to download the attached document.
Document Category	Displays the category of the document uploaded.
Document Type	Displays the type of the document uploaded.
Remarks	Displays the notes added, if any, for attaching the document.
Action	Action to be taken that is delete the attached document.

9. Click the required link in the **Document ID** column to download the attached document. OR Click Attach More Documents link to attach more document. The Attach Document overlay





Screen appears OR Click III to delete the attached document record.

Attach Documents

≡ Ipfutura bank		Attach Documents					×		
Test Corporate Inc ***165									
LC Reference No. Product 000ELAC20076ACCI ACTIVE Export LC sight Non Revolv		Drop files here or click here to Add Files $ riangle$							
		File size should not be OBTFPM.txt	Document Category	rted file s:	Document Type	¢, .PDF, .TXT,	ZIP. Multiple files can be	uploaded at a time.	
LC Details	Attached Documents								
Attached Documents Amendments	Currently, there are no documents attached Cancel Back	Upload Can	cel Clear						
Bills									
Charges, Commissions & T									
Swift Messages									

Field Description

Field Name	Description						
Drag and Drop	Click to browse and select the file to be uploaded.						
Attached Document The document uploaded.							
Document Catego	ry The category of the document uploaded.						
Document Type	The type of the document to uploaded.						
Remarks	The notes added, if any for attaching the document.						
Choose File to attach	Browse the file to be attached.						
attach	Note : File size should not be more than 5 MB. Supported file types: .jpeg, .png, .doc, .pdf, .txt, .zip. Multiple files can be uploaded at a time.						
Action	Action to be taken that is delete the attached document.						

10. Click **Drag and Drop** to browse and select the required document present on your computer. The **Attach Document** popup window appears.

11. Select the required document present on your computer to upload. A row with the attached document and its details appear.



 Click Upload to attach the document. The attached document is uploaded and row appears with the attached document details. OR

OR Click **Cancel** to cancel the transaction. OR Click **Clear** the selection. OR Click to delete the attached document record.

13. Click **Submit** to submit the newly attached document. This is getting displayed in case of new attached document.

OR Click **Cancel** to cancel the transaction. OR Click **Back** to navigate to the previous screen.

12.3 Amendments

This tab displays the amendments done to the LC such as shipment Date, LC value etc.

14. Click **Amendments** tab. The amendments detail appears.

OR Click **Back**. The **View Islamic Export Letter of Credit** screen appears. OR Click **Cancel** to cancel the transaction, The **Dashboard** appears.

View Islamic Export Letter of Credit – Amendments

						Viewer 🗸	ATM & Branch Locator	English 🗸
≡ @ f	utura bank Search	Q					ome, OBDX maker gin 21 Feb 06:12 PM	/
	View Islamic Export Letter MARKS AND SPENCER ***153	Of Credit						
	LC Reference No. PK2ELIR21125A7PV	Product Islamic Export LC Non	Revolving	LC Amoun GBP20,00		Date of Expiry 03 Aug 2021		
	LC Details	Amendments						
	Attached Documents	Amendment Number	Issue Date	Expiry Date	£230,000.00	Status	View	
	Amendments	Page 1 of 1 (1 of 1 items)						
	Bills Charges, Commissions & Taxes Swift Messages	Cancel Back ① Displayed Local currency a	mount is indicative and	actual amount may differ.				
	Advice Banks							
	Assignment							
	Transferred LC							
								<u> </u>
	Co	opyright © 2006, 2020, Oracle and/or its	affiliates. All rights rese	rved. SecurityInformation	Terms and Conditions			



Field Description

Field Name	Description
Amendment Number	Displays the amendment number of the LC. Displays the link to view the details of the LC Amendment.
Issue Date	Displays the issue date of the LC Amendment.
Expiry Date	Displays the new expiry date of the LC.
LC Amount	Displays the new LC amount.
Status	Displays the Status of LC Amendment.

- Click the required link in the View column. The Export LC Amendment screen with detailed Issued Amendments appears. OR Click Back.
 - The View Export LC screen appears.
 - OR

Click **Cancel** to cancel the transaction, The **Dashboard** appears.

12.3.1 View Amendment Details

This screen allows the user to view the details of the amendment done under selected amendment number.



Issued Amendment – Detailed

🗏 🕼 futura ba	nk			Q 26 Welcome, rcorp Checker √ Last login 04 Sep 09:46 AM
View Islamic Export I	Letter Of Credit			
SHIVA CORP +++153				
Reference No.		Product	LC Amount	Date of Issue
0ELAC20076AENU		Export LC sight Non Revolving	£200,000.00	16 Mar 2020
C Details				Compare with Previous Value
S1A Appleant Oracle Corp Adress ORAC6B2L000 ORAC6B2L000 new tech park plot mo 23 Country ORAC6 BRITAIN Date of Application 31D Modified Date of Exploy 16 Jun 2020 32B Modified LC Amount 2330,000.00 39A LG Amount Tolerance	Place of Expiry ghrggg		40A Type of Documentary Credit Revolving No Cumulative No Transferable No 99 Beneficiary Name DEV Org Address DEV CGB2L000 Gemini area no 21 Country BB 90 (Montool Additional Amount Covered soffdffdf	
Under (%) D Total Exposure E230,000.00 Payment Details 41A Credit Available By Mixed Payment Credit Available With CITIGB2LRRR Drafts	Above (%) O		42C Drafts At	
No				
oods & Shipment				Compare with Previous Value
43P Modified Partial Shipment Allowed 44A Place of Taking in Charge/Di deef 44F Modified Port of Discharge/Airport of off fvfg amend 44C/44D Modified Shipment Period			43T Modified Transshipment Allowed 44E Modified Port of Loading/Airport of Departure sdss fg vff amend 44B Place of Final Destination/For Transportation dfdgfg Shipment Period dfdf fggfgfg fvfgfgffg	
Sr No	Goods	Description of Goods	Units	Price Per Unit
	00000	becomption of 60000	or mo	



Documents					Compare with Previous Values
Document Name	Original	Copies			
AIRDOC	3/5	2	View Clause		
INSDOC	5/8	3	View Clause		
INVDOC	4/8	6	View Clause		
MARDOC	0/0	0	View Clause		
OTHERDOC	0/0	0	View Clause		
Page 1 of 1 (1-5 of 5 item	ns) K < 1	K <			
58A Additional conditions ddf ffgfahg As (Master) Documents to be presented within/b date of shipment but within validity o 19 Instruction	eyond (noOfDays) day If this credit.	s after the		Incoterms	Compare with Previous Values
					Compare with Previous values
Issuing Bank CITIGB2LNNN CITIBANK ENGLAND CITIGB2LNNN new tech area					
49G Special Payment Conditions for Bene dfffg fgffgggfgf amend	eficiary			49H Special Payment Conditions for Bank Only gfggf fgfggfggf amend	
49 Confirmation Instructions				78 Instructions to the Paying/Accepting/Negotiating Bank	
58A Requested Confirmation Party				Confirmation Expiry Date 03 Aug 2021	
72Z Sender to Receiver Information Mo TELEBEN sdfdfdfg	dified			710 ^{Charges} sdfdffgfg fgfgfgf amend	
Charges Borne By Applicant					
Back					
	Copy	rright © 2006, 2020, Ora	cle and/or its affiliates. All r	ights reserved. Security Information Terms and Conditions	Ŧ

Note: The previous values of LC are displayed in Red so that user knows what has been changed.

12.4 Bills

This tab displays the list of Bills raised by the beneficiary.

16. Click **Bill** tab. The summary of all the Export Bills appears.

OR Click **Back**. The **View Islamic Export Letter of Credit** screen appears. OR Click **Cancel** to cancel the transaction, The **Dashboard** appears.



= 🕼 futura bank Search	Q,		Viewer V ATM & Branch Locator	
View Islamic Export Letter MARKS AND SPENCER ***044	Of Credit		Lass regist a reso of our pres	
LC Reference No. PKZELIC21125A0RT Active	Product Islamic Export LC with Adding Confirmation	LC Amount GBP1,000.00	Date of Expiry 03 Aug 2021	
LC Details	Bills			
Attached Documents			🕀 Initiate Bill	
Amendments	Negotiation Ref No V Bill Lodgement V Sequence No	Negotiation Date $$	Status 🗸	
Bills	PKIECUC211253003 1	05 May 2021 GBP10,000.00	ACTIVE	
Charges, Commissions & Taxes	Page 1 of 1 (1-2 of 2 items) K	∎ × >I		
Swift Messages	Back			
Banks	$\textcircled{0}$ $% \label{eq:2.1}$ Displayed Local currency amount is indicative and actual an	mount may differ.		
Assignment				
Transferred LC				
	opyright © 2006, 2020, Oracle and/or its affiliates. All rights reserved. S			

View Islamic Export Letter of Credit - Bills

Field Description

Field Name	Description
Initiate Bill	Displays the link to initiate a new Bill linked to the Islamic Export LC.
Negotiation Reference No.	Displays the negotiation reference number of the Export Bill. Displays the link to view the Export Bill details. Refer View Export Bill .
Bill Lodgement Sequence No	Indicates the sequence in which bill was lodged.
Negotiation Date	Displays the date on which the Bill is negotiated.
Status	Displays the status of the Bill.
Bill Amount	Displays the Bill amount with currency for the LC.
17 Click on Nogot	intion Boforonce No. to view the lowerd Bill details The View Expert Bill

17. Click on Negotiation Reference No. to view the Inward Bill details The View Export Bill-General Bill details linked to the LC number screen appears. Refer View Export Bill. OR Click Initiate Bill to initiate a new Bill linked to the Export LC. OR Click Cancel to cancel the transaction, The Dashboard appears.



12.5 Charges Commission & Taxes

This tab lists Charges, Commission and Taxes against LC such as LC making, SWIFT or amendment charges.

18. Click Charges Commission & Taxes tab to view the charges against LC.

OR Click **Back**. The **Islamic Export Letter of Credit** screen appears. OR Click **Cancel** to cancel the transaction, The **Dashboard** appears.

View Islamic Export Letter of Credit - Charges

futura bank			Search		Q	4 100	OC	Welcome, Obdx of Last login 11/21/22, 11:19	
View Export Letter Of Cred	dit							CORTOGET 192.922, http	
LC Reference No.	Product			mount	Date of E	xpiry			
PK2ELAC21125AMDM	Export LC Usance Nor	Revolving	USD	100,000.00	8/3/21				
LC Details	Charges, Commissi	ons & Taxes							
Attached Documents	Charges								
Amendments	Account No	Description of Charges	Amount	Split Amount B	Borne by You	Split A	mount B	orne by Other Party	
Bills	xxxxxxxxxxxx5025	LC Advising Charges	GBP 50.00		GBP 50.00			GBP 0.00	
Charges, Commissions & Taxes	xxxxxxxxxxxx0001	LI ADVISING CHARGES	GBP 800.00		GBP 800.00			GBP 0.00	
Swift Messages	Total Charges		GBP 850.00		GBP 850.00			GBP 0.00	
Advice	Taxes								
Banks	Account No	Description of Taxes	Va	lue Date	Amount			Equivalent Amount	
Dariks	No data to display.								
Assignment									
Transferred LC	Commissions								
	Account No Des	cription of Commissions	Amount	Split Amount Bo	rne by You	Split A	mount B	orne by Other Party	
	No data to display.								
	Back								
	① Displayed Local co	urrency amount is indicative a	ind actual amoui	nt may differ.					

Field Description		
Field Name	Description	

Charges



Field Name	Description
Account No.	Displays the account number for levying Cancellation Charges / Export Advice Charges.
Description of Charges	Displays the reason/ narration of charges levied for various LC processes.
Amount	Displays the amount charged for the process.
Split Amount Borne by You	Displays the split charge amount which is to be paid by you.
Split Amount Borne by Other Party	Displays the split charge amount which is to be paid by other party.
Total Charges	Displays the total charge amount.
Taxes	
Account No.	Debit account number of the applicant.
Description of Taxes	Displays the description taxes applicable.
Value Date	Displays the value date of the taxes.
Amount	Displays the amount of taxes.
Equivalent Amount	Displays the equivalent tax amount.
Commission	
Account No.	Debit account number of the applicant.
Description of Commissions	Displays the description of commissions.
Amount	Displays the amount of commission.
Split Amount Borne by You	Displays the split commission amount which is to be paid by you.
Split Amount Borne by Other Party	Displays the split commission amount which is to be paid by other party.
Total Commissions	Displays the total commission amount.



Note: If there is a Relationship pricing maintained for the customer, the same would be reflected in the charges instead of the standard pricing.

12.6 SWIFT Messages

This tab lists and displays list of all SWIFT messages between both the parties. It allows the user to view and download the SWIFT messages generated for the selected Export LC.

19. Click **SWIFT Messages** tab. The summary of all the all SWIFT messages between both the parties appears.

OR Click **Back**. The **View Islamic Export Letter of Credit** screen appears. OR Click **Cancel** to cancel the transaction, The **Dashboard** appears.

View Islamic Export Letter of Credit - SWIFT Messages

						View	wer V ATM & Branch Locator	English 🗸
≡	futura bank Search		Q				C Welcome, OBDX maker	~
	View Islamic Export Let	ter Of Credit						
	LC Reference No. PK2ELCI211251001	Product Advisir	t ng of Islamic Export I	LC Revolving	LC Amount GBP10,000.00		ate of Expiry 3 Aug 2021	
	LC Details	Swift Messag	ēs					
	Attached Documents	Message ID	Date	Description	Sending/Receiving Bank	Message Type	Action	
	Amendments	2332001528314429	16 Mar 2020	Advise of a Third Bank	CITIBANK IRELAND	710	Download	
	Bills	2332001528317279	16 Mar 2020	ACK of import LC	CITIBANK ENGLAND	730	Download	
	Charges, Commissions & Taxes	Page 1 of 1 (1-2)	of 2 items) K <	1 > н				
	Swift Messages	Cancel Back						
	Advice							
	Banks	① Displayed Local curr	ency amount is indicat	ive and actual amount may	differ.			
	Assignment							
	Transferred LC							
								<u></u>
		Copyright © 2006, 2020), Oracle and/or its affi	liates. All rights reserved. S	ecurityInformation Terms and C	onditions		

Field Name	Description
Message ID	Unique identification number for the message.
Date	Date of sending advice.
Description	The SWIFT message detailed description.
Sending/Receiving Bank	This displays the name of bank who has sent/received the message.



Field Name	Description
Message Type	This shows the type of message sent/received such as MT700, MT 707 etc.
Action	The action to be taken that is to download the SWIFT details.

 Click on the desired Message ID to view the respective SWIFT details. The SWIFT detail appears in popup window along with the event date and description. OR

Click the Download link in the Action column of the SWIFT record to download the SWIFT messages in selected format, like PDF, if required. This is a password protected document.

12.6.1 <u>SWIFT Messages Details</u>

\equiv ($\hat{\mathbf{p}}$ futura bank	<				Q, 🖂 🔊 W	/elcome, rcorp Checker 🗸 Last login 04 Sep 05:10 PM
LC Details	Swift Messages					
Attached Documents	Message ID	Date	Description	Sending/Receiving Bank	Message Type	Action
Amendments	2442018577 <u>33634</u>	2 16 Mar 2020 v Swift Message	ACK of import LC	CITIBANK IRELAND	730	Download
Bills	247200900. Even	t Date	16 Mar 2020		730	Download
Charges	{1:F0	t Description)1AAEMNL21AXXX11111 :2442018577336342}}{4::	Booking Export LC-operation 11111}{2:1730CITIGB2LXRRRU 20:000ELAC20076AFFN:21:45	J1003}{3:		
Commissions	Cancel Back					
Swift Messages						
Advice						
Banks						0

Field Description

Field Name	Description
Event Date	Displays the event date.
Event Description	Displays the description of the event.
Description	The details of the SWIFT message.
a. Click 🗙 to cl	ose the window.

Note: Only SWIFT messages in which ACK has been received by bank is being displayed.



12.7 Advices

This tab denotes all the Advices being exchanged. It allows the user to view and download the advices generated for the selected Export LC.

25. Click Advices tab. The summary of all the Advices being exchanged.

OR Click **Back**. The **View Export LC** screen appears. OR Click **Cancel** to cancel the transaction, The **Dashboard** appears.

View Islamic Export Letter of Credit - Advices

E lof futura bank Search	Q,				elcome, OBDX maker 🧹 st login 21 Feb 07:02 PM	
View Islamic Export Letter MARKS AND SPENCER + *** 044	Of Credit					
LC Reference No. PKZELCI21125A84A	Product Advising of Islamic Export LC Revolving	LC Amount GBP10,000	.00	Date of Ex 03 Aug 2		
LC Details	Advice					
Attached Documents	Message ID Date	Description	Event Description	Action		
Amendments	2442018577344109	Debit Advice	Booking Export LC- operation Advice	Download		
Bills	2472069063441294	Amendment of Export Credit	Amendment	Download		
Charges, Commissions & Taxes	Page 1 of 1 (1-2 of 2 items) K < 1 > X					
Swift Messages	Cancel Back					
Advice	① Displayed Local currency amount is indicative and actu	al amount may differ.				
Banks						
Assignment						
Transferred LC						
Hansterred de						

Field Description

Field Name	Description
Message ID	Unique identification number for the message.
Date	Date of sending advice.
Description	The detail description of advice.
Event Description	Displays the description of the event.

26. Click on the desired Message ID to view the respective advice details. The advice detail appears in popup window along with the event date and description. OR Click the **Download** link in the **Action** column of the SWIFT record to download the SWIFT messages in selected format, like PDF, if required.



This is a password protected document.

12.7.1 Advices Details

futura bank					Last login 04 Sep 05:10 PM
LC Details	Advice				
Attached Documents	Message ID	Date	Description	Event Description	Action
Amendments	244201857	View Advice		LC-	Download
Bills		Event Date Event Description BO	oking Export LC-operation Advice		Download
Charges	Page 1	Debit Advice 11-JAN-20 FIX : 000ELAC20076AFFN LC Contract A Value Date : 16-MAR-20 Account De	NETIX FIXNETIX PKBANK41XXX Dea Amount : 24354 We have debited you bited : PK100001540018 Export Advi AUTHORISED SIGNATOR	r account as follows : ice charges GBP 50.00	
Commissions		ack	AUTIONICED OICHAIDR	·	
Swift Messages					
Advice					
Banks					

Field Description

Field Name	Description
Event Date	Displays the event date.
Event Description	Displays the description of the event.
Description	The details of the advice.

a. Click \times to close the window.

12.8 Banks

This tab denotes the banks which are involved for other than for issuing purpose like Negotiating Bank, Confirming Bank, Advising through Bank etc. Only the details of banks involved in transaction will appear here.

27. Click **Bank** tab. The summary of all the banks which are involved in transactions other than issuing purpose.

OR Click **Back**. The **View Islamic Export Letter of Credit** screen appears. OR Click **Cancel** to cancel the transaction, The **Dashboard** appears.



	Q.		Viewer V ATM & Branch Locator	Engli
= log futura bank search	4		Last login 21 Feb 07:02 PM	
View Islamic Export Lett MARKS AND SPENCER ***153	er Of Credit			
LC Reference No. PK2ELCI21125AD4V	Product Advising of Islamic Export LC Revolving	LC Amount GBP1,000.00	Date of Expiry 03 Aug 2021	
LC Details	Banks			
Attached Documents	Advise Through Bank			
Amendments	Swift CITIGB2LNNN			
Bills	Name CITIBANK ENGLAND			
Charges, Commissions & Taxes	Address			
Swift Messages	CITIGB2LNNN london park 33 new tech area			
Advice	Back			
Banks				
Assignment				
Transferred LC				
				(
	Copyright © 2006, 2020, Oracle and/or its affiliates. All rights reserved.	SecurityInformation Terms and Condit	ions	

View Islamic Export Letter of Credit – Banks tab

Field Name	Description
Reimbursing Bank	
SWIFT	Displays the SWIFT Id of the Reimbursing Bank.
Name	Displays the name of the Reimbursing Bank.
Address	Displays the address of the Reimbursing Bank.
Country	Displays the country of the Reimbursing Bank.
Confirming Bank	
SWIFT	Displays the SWIFT Id of the Confirming Bank.
Name	Displays the name of the Confirming Bank.
Address	Displays the address of the Confirming Bank.
Country	Displays the country of the Confirming Bank.
Advise Through Ba	nk

Field Name	Description
SWIFT	Displays the SWIFT Id of the Advise Through Bank.
Name	Displays the name of the Advise Through Bank.
Address	Displays the address of the Advise Through Bank.
Country	Displays the country of the Advise Through Bank.

28. Click Back.

The **View Export LC** screen appears. OR Click **Cancel** to cancel the transaction, The **Dashboard** appears.

12.9 Assignment

This tab denotes the assignee which receives proceeds from the issuing or confirming bank.

29. Click Assignment tab. The summary of all the banks which are involved in transactions other than issuing purpose.
OR
Click Back.
The View Islamic Export Letter of Credit screen appears.
OR
Click Cancel to cancel the transaction, The Dashboard appears

View Islamic Export Letter of Credit

= futura bank	Q		Viewer V ATM & Branch Locator Engle Welcome, OBDX maker V Lastlogn 21 Peb 04:53 PM	h 🗸
View Islamic Export Lett SHIVA CORP ***155	er Of Credit			
LC Reference No. PKIELIC211250501 (ACTIVE	Product Islamic Export LC with Adding Confirmation	LC Amount GBP10,000.00	Date of Expiry 03 Aug 2021	
LC Details	Assignment			
Attached Documents Amendments Bills	Assignee Name 🗸 🗸 Walkin customer	Account Number V	Amount V 2000	
ons Charges, Commissions & Taxes Swift Messages	Test Walkin RRC LIMITED	xxxxxxxxxx7018 xxxxxxxxxx00000000000000000000000000	3000	
Advice Banks	BANK CORP Page 1 of 1 (1-4 of 4 items) K	xxxxxxxxxxxxxxxxxxxxxxxxxxxxxxxxxxxxx	1550	
Assignment Transferred LC	Back Manage Assignment			
	① Displayed Local currency amount is indicative and active and active and active and active and active a	ual amount may differ.		•
	Copyright © 2006, 2020, Oracle and/or its affiliates. All rights reser	ed. SecurityInformation Terms and Conditi	ons	



Field Description

Field Name	Description
Assignee Name	The name of the assignee to whom the proceeds is to be assigned.
Account Number	The account number of the assignee.
Amount	The amount that was proceeds to the assignee.

30. Click Manage Assignments to manage the assignees.

12.10 Transferred LC

This tab denotes the list of transferred Islamic lc.

31. Click Transferred LC tab. The summary of all the banks which are involved in transactions other than issuing purpose.
OR
Click Back.
The View Islamic Export Letter of Credit screen appears.
OR
Click Cancel to cancel the transaction, The Dashboard appears.

View Islamic Export Letter of Credit – Transferred LC

= 🕼 futura bank Searce	:h Q,			Viewer V ATM & Branch L Q Welcome, OBDX maker V Last login 21 Feb 04:53 PM
View Islamic Ex NATIONAL FREIGHT COL	port Letter Of Credit RP ***153			
LC Reference No.	Product		LC Amount	Date of Expiry
PK2ELIR21125A2BG	ACTIVE Islamic Export LC No	n Revolving	GBP1,000.00	03 Aug 2021
LC Details Attached Documents	Transferred Letter of Credit LC Number ↓	Date of Transfer $\ \lor$	Date of Expiry $\ \lor$	LC Amount 🗸 🗸
Amendments	PK2ELIR21125A2BH	05 May 2021	03 Aug 2021	GBP100.00
Bills	PK2ELIR21125A2BI	05 May 2021	03 Aug 2021	GBP110.00
Charges, Commission	s & Taxes PK2ELIR21125A2BJ	05 May 2021	03 Aug 2021	GBP120.00
Swift Messages Advice	Page 1 of 1	(1-3 of 3 items) K 4	▶ Э	
Banks	Back			
Assignment	O Displayed Local currency	amount is indicative and actual amo	int may differ.	
Transferred LC				

Field Name	Description
LC Number	The parent LC number.



Field Name	Description
Date of Transfer	The date of transfer of the LC.
Expiry Date	The expiry date of the LC.
LC Amount	The currency under which the LC can be issued. Indicates the amount for the Letter of Credit.

32. Click Back.

The View Islamic Export Letter of Credit screen appears. OR Click Cancel to cancel the transaction, The Dashboard appears.

FAQs

1. Can I see LCs which has expired?

Yes, you can look details of LCs which are expired, active, closed or on hold.

2. Can I see Bills linked to my LC?

Yes, on clicking Bills section, you will have a summary and link to attach Bills under the LC.

3. Why only certain Incoterms, documents or clauses coming, not the others?

It depends on the LC product chosen while creating; all these are dependent on the LC product.

4. How many amendments are possible and how to keep track?

Application will show you all the fields with their values and the amendments done to it. The details of amendments are displayed in the amendment section.

Home



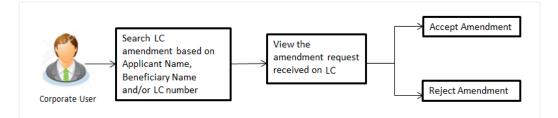
13. Islamic LC Customer Acceptance

User can search amendments under Islamic Export Letter of Credits using various parameters like Beneficiary Name, LC Number, and Applicant Name etc. The user can accept / reject LC Amendments. The amended value comes on the screen and the previous value is shown beneath the same field in red.

Pre-Requisites

User must have a valid corporate party Id and login credentials in place •

Workflow



How to reach here:

Dashboard > Toggle menu > Trade Finance > Letter of Credit > Export Letter of Credit > LC Amendment Acceptance - Islamic > Islamic LC Customer Acceptance

To search Islamic LC Amendments:

- 1. Select the LC Amendment option.
- 2. Enter the search criteria, if required
- 3. Click Search.

The **Islamic LC Customer Acceptance** screen appears with the search results. OR Click Reset to reset the search criteria.

OR

Click Cancel to cancel the transaction. The Dashboard appears.



Islamic LC Customer Acceptance

							Viewer 🗸	ATM & Branch Locator	English
🗏 🕼 futura ban	k Search	Q,					C We	elcorne, OBDX maker 🗸 t login 22 Feb 04:30 PM	
	Customer Acce E PLC ***044	ptance							
Pending Accep		<i>→</i>			s	earch		Q,	
Select 🗸	Amendment ~	Product Name 🗸 🗸	Applicant Name 🗸 🗸	LC Number 🗸	LC Amount 🗸				
	2	Export Letter Of Credit	PHIL HAMPTON	PK1ELIR211250001	GBP10,000.00	View			
0	1	Export Letter Of Credit	MARKS AND SPENCER	PK2ERLI21125A1JL	GBP11,000.00	View			
	3	Export Letter Of Credit	MARKS AND SPENCER	PK2ELCI211253008	G8P10,000.00	View			
	1	Export Letter Of Credit	MARKS AND SPENCER	PK2ELIC21125AORT	GBP5,000.00	View			
Page 1	1 of 1 (1-4 of 4 i	items) (+ 1 +	к						
Special Instructs	ons								
Approve	Reject Cancel								_
									6
	C.	opyright © 2006, 2020, Oracl	e and/or its affiliates. All righ	its reserved. [SecurityInfo	rmation Terms and C	onditions			

Field Name	Description
Search	
All Beneficiaries	The name of the beneficiary of the Export LC.
Search Result	
Amendment Number	The amendment number of the LC.
Product Name	The product of the LC for which amendment acceptance is required.
Applicant Name	The name of the LC applicant.
LC Number	The LC number against which amendment acceptance is required.
LC Amount	The amount of Export LC.
4 0 a b a b b b b b b b b b b	

- 4. Select the desired Amendment Number record.
- 5. In the **Special Instructions** field, enter the remarks/special instructions.
- 6. Click on the desired <u>View</u> link to view the amendment number of the LC. The amendment details appear.
- 7. Click **Approve** to accept the amendment. OR



Click **Reject** to reject the amendment. OR

Click **Cancel** to cancel the transaction. The **Dashboard** appears.

- 8. The success message initiation of LC Amendment Acceptance appears along with the reference number.
- 9. Click Go to Dashboard, to navigate to the dashboard.

View Export LC Acceptance Islamic - Amendment Details

				Viewer V ATM & Branch Locato	r Eng
🗏 🕼 futura bank Search	Q			Last login 22 Feb 04:30 PM	~
View Export LC Am GOODCARE PLC **					
LC Reference No. PK1ELIR211250001	Product Islamic Export LC Non Revolving	LC Amount GBP10,000.00	Date of Issue 05 May 2021		
LC Details				Compare with Previous Values	
514 Applicant PHIL HAMFTON Address Country United Kingdom Accountee Address Country Do May Application OS May Application State of Expry OS Aug 2021 250 May Application OS Aug 2021 250 May Application 250 May Applicati	Place of Expiry CHN Above (%) 0	40A Type of Documentary Credit Revolving No Notalithe No Transferable Yes 9 8 9 8 9 8 9 8 9 8 9 8 9 8 9 8 9 8 9			
414 (Mostene) Credit Available By Sight Payment Credit Available With BEN Drafts No Goods & Shipment		42C Drafts At			
		43T		Compare with Previous Values	
43P Partial Shipment Not Allowed 44A		Transshipment Not Allowed 44E			
Place of Taking in Charge/Dispati 44F	ch from	Port of Loading/Airport of Departu 44B	re		
Port of Discharge /Airport of Dest 44C/44D Medified	ination	Place of Final Destination/For Tran	sportation		
Shipment Goods	Description of Goods	Units	Price Per Uni	it.	
	a carrier or a carrier	51165	The Fer On		



Documents					Compare with Previous Values	
Document Name 🗸 🗸	Original 🗸	Copies 🗸				
			Manu Phones			
AIRDOC	0/0	0	View Clause			
BOL	0/0	0	View Clause			
INSDOC	0/0	0	View Clause			
INVDOC	0/0	0	View Clause			
MARDOC	0/0	0	View Clause			
Page 1 of 2	(1-5 of 7 items)	K ← [1] 2	→ >			
58A Additional conditions 48 Documents to be presented after the date of shipment bi 0 Instruction	within/beyond {noOff ut within validity of thi	Days} days s credit.		Incoterms Cost, Insurance and Freight (named destination port)	Compare with Previous Values	
Issuing Bank PKBANK41XXX					Compare with Previous Values	
PKBANK41XXX PKBANK41XXX PKBANK41XXX PKBANK41XXX						
496				49H		
Special Payment Conditions	for Beneficiary			Special Payment Conditions for Bank Only		
Confirmation Instructions Without						
Confirmation Instructions	ty					
Confirmation Instructions Without 58A						
Confirmation Instructions Without 58A Requested Confirmation Par 722 Sender to Receiver Informati 71D						
Confirmation Instructions Without 58A Requested Confirmation Par 722 Sender to Receiver Informati 710 Charges						
Confirmation Instructions Without SBA Requested Confirmation Par 722 Sender to Receiver Informati 710 Charges 71N Amendment Charge Payable	ion By					
Confirmation Instructions Without SBA Requested Confirmation Par 722 Sender to Receiver Informati 710 Charges 711 Amendment Charge Payable Charges , Commissions and	ion By					
Confirmation Instructions Without SBA Requested Confirmation Par 22 23 25 26 27 20 Charges 27 27 27 27 27 27 27 27 27 27	ion By	Description	of factors.			
Confirmation Instructions Without BBA Requested Confirmation Par Zender to Receiver Informati Pio Charges ZMN Amendment Charge Payable Charges Charges Account No	ion By	Description	of Charges		Amount	
Confirmation Instructions Without SBA Requested Confirmation Par 22 23 25 26 27 20 Charges 27 27 27 27 27 27 27 27 27 27	ion By	Description	of Charges		Amount	
Confirmation Instructions Without SBA Requested Confirmation Par Ze Sender to Receiver Informati 700 Charges 711 Amendment Charge Payable Charges, Commissions and Charges Account No	ion By	Description	of Charges		Amount	
Confirmation Instructions Without SBA Requested Confirmation Par 72 72 Sender to Receiver Informati 70 Charges 71 Charges, Commissions and Charges, Commissions and Charges Account No No data to display.	ion By		of Charges		Amount	
Confirmation Instructions Without SBA Requested Confirmation Par 722 Sender to Receiver Informati 710 Charges Charges, Commissions and Charges Account No No data to display. Taxes	ion By					
Confirmation Instructions Without BA Requested Confirmation Par 722 Sender to Receiver Informati 710 Charges Charges, Commissions and Charges, Commissions and Charges, Account No No data to display. Taxes Account No	ion By					
Confirmation Instructions Without Page State Confirmation Par 72 Sender to Receiver Informati 710 Charges Amendment Charge Payable Charges, Commissions and Charges, Commissions and Charges Account No No data to display.	ion By					
Confirmation instructions Without BBA Requested Confirmation Par Zender to Receiver Informati Charges Zm Amendment Charge Payable Charges, Commissions and Charges, Commissions and Charges, Commissions and Charges, Account No No data to display. Taxes Account No No data to display.	on : By d Taxes	Descriptio		Percentage	Amount	
Confirmation Instructions Without SBA Requested Confirmation Par 722 Sender to Receiver Informati 700 Charges 710 Ramendment Charge Payable Charges Charges Account No No data to display. Taxes Account No No data to display.	on : By d Taxes			Percentage		
Confirmation instructions Without Sea Requested Confirmation Par Zender to Receiver Informati Tro Charges Zm Amendment Charge Payable Charges, Charges, Account No No data to display. Taxes Account No No data to display. Commissions Commissions	on : By d Taxes	Descriptio		Percentage	Amount	
Confirmation instructions Without Sea Requested Confirmation Par Zender to Receiver Informati Tro Charges Zm Amendment Charge Payable Charges, Charges, Account No No data to display. Taxes Account No No data to display. Commissions Commissions	on : By d Taxes	Descriptio		Percentage	Amount	
Confirmation instructions Without SBA Requested Confirmation Par 72 Sender to Receiver Informati 700 Charges Account No No data to display. Taxes Account No No data to display. Commissions Account No No data to display.	on : By d Taxes	Descriptio		Percentage	Amount	
Confirmation instructions Without Sea Requested Confirmation Par Zender to Receiver Informati Tro Charges Zm Amendment Charge Payable Charges, Charges, Account No No data to display. Taxes Account No No data to display. Commissions Commissions	on : By d Taxes	Descriptio		Percentage	Amount	
Confirmation instructions Without SBA Requested Confirmation Par 72 Sender to Receiver Informati 700 Charges Account No No data to display. Taxes Account No No data to display. Commissions Account No No data to display.	on : By d Taxes	Descriptio		Percentage	Amount	

Note: For field details, refer section Initiate Islamic Letter of Credit tab.

10. Click Back. The Islamic LC Customer Acceptance screen with search result appears.

<u>Home</u>



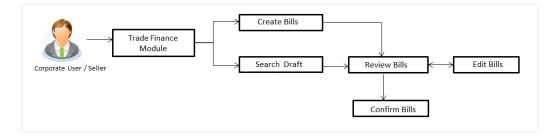
14. Initiate Bills - Islamic

Using this option, user can initiate Islamic Bill in the application. It will be linked to a Letter of Credit.

Pre-Requisites

User must have a valid corporate party Id and login credentials in place

Workflow



User has two options to initiate Bills

- a. Using existing Drafts
- b. Initiating Bills (New Application)

These are explained in detail underneath.

How to reach here:

Dashboard > Toggle menu > Trade Finance > Export Letter of Credit > Initiate Bills- Islamic

14.1 Search Bills Drafts

User can save Bills application as a Draft so that it can be used if required in future. User can search the saved Bill draft using Draft Name.

Note: Bill Application saved as Draft can be used only one time for Bill Application initiation.

To search the Islamic Bill draft:

- 1. In the **Search** field, enter the draft name.
- 2. Click $^{ ext{Q}}$. The saved Bill draft appears based on search criteria.



Bills Draft - Search Result

		Viewer 🗸 🛛 ATM & Branch Locator 🛛 English 🗸
= 🕼 futura bank Search	Q	ل Welcome, OBDX maker معلم المعلم المعلم معلم المعلم ا
Initiate Bills-Islamic		
Drafts		Initiate Bill-Islamic
Drafts		Search 🔍 🗰 🖿
D2 The second se	Test1 Updated on Yo Aug 2021 Beneficiary Name Marks and spencer OUTCONO CLEAN SIGHT BLUS NUDER LC ON COLLECTION Amount GBPE,000.00	
Copyright © 2006, 202), Oracle and/or its affiliates. All rights reserved.[Securityinformation]Terms and	Conditions

Field Description

Field Name	Description
Search Result	
Draft Name	The name of the Bill application saved as draft.
Updated On	The date on which the draft was saved.
Beneficiary Name	Displays the name of the beneficiary of the bill.
Product	Displays the product type as coming from Host.
Amount	Displays the bill amount.
3 Click Initiate Bills	to initiate the bill transaction

Click Initiate Bills to initiate the bill transaction.
 OR
 Click or to view the initiate LC draft as Card or Tabular view.

14.2 Initiate an Islamic Bill

Using this option, the user can initiate a Bill in the application. To initiate a Bill in the application, the user has to enter details such as LC number, Parties details, and Bill details etc. The user can also give specific instructions to bank.

There also an option to allow substitution of documents while initiating Bill. The user, who is the first beneficiary of Transferable LC, and has received a drawing under the transferred LC wishes to initiate a drawing under parent LC with substitution of the received documents.

To initiate an Islamic Bill:

1. Click Initiate Bills on Initiate Bills - Islamic screen.



Initiate Bills - Islamic

			Viewer V ATM & Branch	Locator English 🗸
= @futura bank Search	Q,		Welcome, OBDX m Last login 21 Feb 09:37 PM	aker 🗸
Initiate Bills-Islamic GOODCARE PLC ***044				
@ LC Details	LC Details			
⊘ Bill Details ⊘ Assignee Details ⊘ Forex Deals ⊘ Goods & Shipment Details	Do you with to substitute Documents • No • O Yes Lookup LC Reference PK/2EUR21125A83U Exporter & Importer Details			
⊘ Discount ⊘ Charges ⊘ Attachments	Exporter Name Address Country	Importer Name MARKS AND SPENCER Address MARCUS2SXXX 87 knights street County United Kingdom		
	Issuing Bank WFBUSOS Addens WELLS FARCO LA WFBUSOS Customer Reference Number Bank Reference No ddfd65577			
Convert	Next Save as Droft Cancel	nformation/Terms and Conditions		
copin	gin a sooo, soso, alaas alin, al na alinakes nii ngina teasi tea, jascariyi	Conditional and Conditional		

Field Name	Description
Party ID	The party ID of applying party.
Branch	The bank branch where the Bills contract is to be created.
Do you wish to substitute Documents	The option, whether to allow the substitution of documents under Transferred LC or not.
	The options are:
	• No
	• Yes
Lookup Import Bill Reference No.	The option to select import bill reference number, which is attached to the Bill.
	This field appears, if the user selects Yes option in Do you wish to substitute Documents field.
Parent Export LC No.	The parent export LC number, from which the user wishes to initiate a drawing with substitution of the received documents.
	This field appears, if the user selects Yes option in Do you wish to substitute Documents field.



Field Name	Description
Outstanding LC Amount	The outstanding LC amount.
	This field appears, if the user selects Yes option in Do you wish to substitute Documents field.
Lookup LC Reference	The option to select LC reference number, which is attached to the Bill.
	This field appears, if the user selects No option in Do you wish to substitute Documents field.
Exporter & Importer Detai	ls
Exporter Name	The name of Exporter party.
Address	The address of Exporter party.
Country	The country of Exporter party.
Importer Name	The name of Importer party.
Address	The address of Importer party.
Country	The country of Importer party.
SWIFT Code	The SWIFT code of issuing Bank.
Issuing Bank Name	The name of Bank who acts on behalf of Drawee.
Address	The address of Issuing Bank.
Country	The name of Issuing Bank's country.
Customer Reference Number	The user provided customer reference number for the transaction.
Bank Reference No	The user provided bank reference number for the transaction.

- 2. In the **Do you wish to substitute Documents** field, select the appropriate option.
- 3. If you select **Yes**;
 - From the Lookup Import Bill Reference No list, select the appropriate import bill reference number. OR

Click the Advanced Lookup link. The Advanced Lookup overlay screen appears.

Advanced Lookup



Advanced Lookup						>
Bill Reference Number						
Importer Name						
All Parties						
Exporter Name						
Bill Amount Range						
All	V From	То	0			
Bill Date Range 05 May 2021	iii	21 Feb 2022	2			
Apply Cancel	Reset					
List of Bills						Download
Bill Reference Number \sim	Exporter Name 🗸 🗸	Importer Name 🗸 🗸	Release Against 🗸	Transaction Date $~~\lor~$	Bill Amount 🗸	Status 🗸
PK2IBTR211253507	MARKS AND SPENCER	NATIONAL FREIGHT CORP	INCOMING USANCE BILLS UNDER LC ACC	CEPTANCE 05 May 2021	GBP110.00	ACTIVE
Page 1 of 1 (1	of 1 items) K + 1	н н.				
(DAll authorized and on hold tra	ansactions are listed here. Other	s will be listed once approved. Plea	se contact the bank for details.			

Field Name	Description
Bill Reference Number	The import bill reference number, which is attached to the Bill.
Importer Name	The name of Importer party.
Exporter Name	The name of Exporter party.
Bill Amount Range	The Bill amount range.
Currency	The currency of the bill.
Bill Date Range	The bill start date and end date.
List of Bills	
Bill Reference Number	The import bill reference number.
Exporter Name	The name of Exporter party.
Importer Name	The name of Importer party.
Release Against	The LC against which the bill is released.
Transaction Date	The date of the transaction.
Bill Amount	The Bill amount.
Status	The status of the bill.



- i. Enter the filter criteria to search the bill.
- ii. Click <u>Apply</u>. The Advanced Lookup screen appears with the search results. OR

Click **<u>Cancel</u>** to cancel the transaction.

OR

Click **<u>Clear</u>** to clear the filter criteria.

- iii. Click on the desired **Bill Reference Number** link.
- 4. Click **Verify**. The parent Islamic Export LC details appear. OR

Click **Reset** to clear the search.

- 5. In the **Do you wish to substitute Documents** field, if you select **No** option;
 - a. From the Lookup Import Bill Reference No. list, select the appropriate import bill reference number. OR

Click the Advanced Lookup link. The Advanced Lookup overlay screen appears.

Advanced Lookup

	Advanced Lookup						×
= Ipfutura bank Search	Importer Name						
Initiate Bills-Islamic GOODCARE PLC ***044	Exporter Name Please Select						
@ LC Details	Status						
⊗ Bill Details	Partial	\vee					
Ø Assignee Details	LC Amount Range						
⊘ Forex Deals	All	✓ 100	10	00			
⊘ Goods & Shipment Details	Apply Cancel	Reset					
(2) Discount	LC Number $$	Beneficiary Name \lor	Issue Date \lor	Date of Expiry \lor	LC Status 🗸	LC Amount 🗸	Outstanding Amount 🗸
⊘ Charges	PK2ELIR21125A2BG	NATIONAL FREIGHT CORP	05 May 2021	03 Aug 2021	ACTIVE	GBP1,000.00	GBP670.00
Attachments	PK2ELIC21125A0RT	GOODCARE PLC	05 May 2021	03 Aug 2021	ACTIVE	GBP1,000.00	GBP500.00
	PK2ELIT211250001	GOODCARE PLC	05 May 2021	26 Nov 2021	ACTIVE	GBP200.00	GBP100.00
	PK2ELIC21125A1XH	GOODCARE PLC	05 May 2021	03 Aug 2021	ACTIVE	GBP1,000.00	GBP900.00
	PK2ERLI211252501	GOODCARE PLC	05 May 2021	31 Dec 2021	ACTIVE	GBP1,000.00	GBP989.00
Сор	Page 1 of	1 (1-5 of 5 items)	< 1 →				

Field Name	Description	
Importer Name	The name of Importer party.	
Exporter Name	The name of Exporter party.	
Status	The status of the LC. The options are: Partial Full Undrawn	
Currency	The currency of the bill.	



Field Name	Description
LC Amount Range	The LC amount range.
Search Results	
LC Number	The LC reference number.
Beneficiary Name	The name of the beneficiary of the LC.
Issue Date	The issue date of the LC.
Date of Expiry	The expiry date for the LC.
Exporter Name	The name of Exporter party.
Importer Name	The name of Importer party.
LC Status	The status of the LC.
LC Amount	The LC amount.
Outstanding Amount	The outstanding amount against LC.

- i. Enter the filter criteria to search the bill.
- ii. Click <u>Apply</u>. The Advanced Lookup screen appears with the search results. OR Click <u>Cancel</u> to cancel the transaction.
 - OR
 - Click <u>Clear</u> to clear the filter criteria.
- iii. Click on the desired LC Number link.
- 6. Click **Verify**. The exporter and importer details appear. OR

Click Reset to clear the search.

- 7. In the **Issuing Bank** field, enter SWIFT code of Issuing Bank.
- Click Verify to verify the details. The Issuing bank details appears. OR Click Reset to cancel entered details.
- 9. In the **Customer Reference Number** field, enter the user provided customer reference number.
- Click Next or click the Bill Details tab. The Bill Details tab appears in the Initiate Bills screen. OR Click Save As Draft, system allows transaction details to be saved as a draft. (For more details, refer Save As Draft section.)



OR Click **Back** to go back to previous screen. OR Click **Cancel** to cancel the transaction, The **Dashboard** appears.

14.2.1 Initiate Bills - Bill Details tab

This tab captures the bill details of the initiate Bills application process.



😑 🌹 Futura Bank	Q What would you like to do today?			Û 💀	ос
↑ Initiate Bills-Islam	ic				
GOODCARE PLC ***044	Bill Details			925	Limits
LC Details	Payment Type			view	Linits
Ø Bill Details	● Sight ○ Usance				
Assignee Details	Direct Dispatch				
⊘ Forex Deals	○ Yes ● No				
Goods and Shipment Details	Document Attached				
Ø Discount	Yes (Documentary) O No (Clean)				
Ocharges and Taxes	Select Product OUTGOING DOCUMENTARY SIGHT BIL				
⊘ Attachments	Tenor				1
	O				
	Base Date Description	-			
	After Invoice Date				
	Base Date 4/20/2022	Ē			
	Bill Amount	Local currency equivalent			
	USD 11,000.00	GBP 4,343.53			
	Maturity Date 5/2/2022				
	Incoterms Carriage and Insurance Paid (To) (name	ed place of destination)			
	Documents required-as per LC				
	bocuments required-us per Le			Q Search by Document	Nar
	Name of Document	Document Reference Number	Originals Copies	Original(First Mail)	Ci M
	Bill of Lading details for the transctio		0/0 0	0 / 0	
	Additional documents				
	Name of Document	Document Reference Number	Original(First Mail)	Copies(First Mail)	0
	Document Name Insurance	5454545	0	0	
	+ Add Document			dau Lam bara ta bala ifuan	
	Next Save as Draft Cancel	Back		ley, I am here to help if you need it!	Ţ

Initiate Bills – Bill Details tab

Field Name	Description		
Payment Type	The type of payment associated with the Bill.		
	The options are:		
	Sight		
	Usance		
	•		
View Limit	Click the link to open the Facility Summary screen.		



Field Name	Description	
Direct Dispatch	The option allows the user to select whether the bills to be dispatched directly or not.	
	The options are:	
	• Yes	
	• No	
Document Attached	It asks user if any document is a part of Bill.	
	The options are:	
	Yes (Documentary)	
	No (Clean)	
	This field is enabled if No option is selected in Direct Dispatch field.	
Select Product	Indicates the product type as coming from Host based on the input parameters (Payment/ LC linkage /Customer ID).	
Tenor	The tenor of the Bill.	
	This field is enabled if Payment Type is Usance.	
Base Date Description	This depicts the base code and its description. It describes what the chosen base date for application is.	
Base Date	The date to be considered as base date for Bill application.	
Bill Amount	The Bill amount.	
Bill Currency	The base currency in which Bill is originated.	
Local Currency Equivalent	The Bill amount in local currency.	
Maturity Date	The tenor added to the base date, when the Bill ceases to exist.	
Incoterm	Indicates the INCO terms for the LC application.	
Below Tenor related fields field.	s appear if the user selects Multi Tenor option in Payment Type	
Serial No.	The serial number of the tenor record.	
Base Description	This depicts the base code and its description. It describes what the chosen base date for application is.	
Base Date	The date to be considered as base date for Bill application.	



Field Name	Description
Tenor Days	The tenor days of the Bill.
Transit Days	The transit days of the Bill.
Maturity Date	The tenor added to the base date, when the Bill ceases to exist.
Currency	The base currency in which Bill is originated.
Bill Amount	The Bill amount.
Documents required – a	as per LC
Below Document related Document Attached field.	I fields appear if the user selects Yes (Documentary) option in
Name of Document	Name of the document to be sent along with the LC.
Document Reference	Reference number of the document.

Original (First Mail)	The required number of original documents required for the selected document from first mail.
	It is provided as m/n, where mout of neverileble desuments would

Number

It is provided as m/n, where m out of n available documents would be submitted to bank.

- **Copies (First Mail)** The required number of copies required for the selected document from first mail.
- **Original (Second Mail)** The required number of original documents required for the selected document from second mail.

It is provided as m/n, where m out of n available documents would be submitted to bank.

- **Copies (Second Mail)** The required number of copies required for the selected document from second mail.
- Clause The clauses maintained in the bank application for each of the document. A document can have multiple clauses.
- View ClauseThe link to view the clause maintained in the bank application for
each of the document or to modify as per needs.



Field Name Description

View Clause

This section appears if you select a document and click the **View Clause** link. In this section a user can view already maintained clause or can modify them as per his needs. User can select the pre-maintained clause using the identifiers under each clause.

In a blank clause, corporate user can enter the details to have a clause customized to his/her requirement.

Clause	The name of the clause.
Clause Description	The description and number of the selected clause.
Incoterm	Indicates the INCO terms for the LC application.
Additional Documents	5
Click Add Document to	o add multiple additional documents.
Document Name	Displays the lists of all the documents required to be represented.
Original (First Mail)	Displays the number "n" out of "m" original documents of the first mail that will be provided to bank.
Copies (First Mail)	Displays the number of copies of the first mail, that will be submitted as a set of documents for Bill.
Original (Second Mail)	Displays the number "n" out of "m" original documents of the second mail that will be provided to bank.
Copies (Second Mail)	Displays the number of copies of the first mail, that will be submitted as a set of documents for Bill.
Clause	Displays the default description of clauses, however user can modify the same.

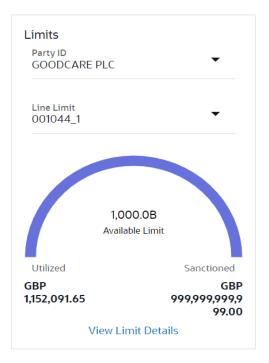
11. Select the appropriate option from Payment Type field.

From the Limits list, select the appropriate limit.
 OR
 Click the View Limit Details link to open the Facility Summary screen.
 OR

Click **Reset** to reset the limit details. The Reset popup appears.



Limits



Field Name	Description
Party ID	The party Id of the LC product.
Line Limit	Indicates the available limits for Accountee under the selected Line.

- a. From the Party ID list, select the appropriate party Id.
- b. From the **Line Limit** list, select the appropriate limit. The bottom graph appears.
- 13. Select the appropriate option from **Direct Dispatch** field.
- 14. Select the appropriate option from **Document Attached** field to confirm any documents a part of a Bill.
- 15. From the **Select Product** list, select the appropriate option.
- 16. If you select Sight and Usance option in Payment Type field;
 - a. From the **Base Date Description** list, select the appropriate option.
 - b. From the **Base Date** field, select the appropriate date.
 - c. In the Bill Amount field, enter the bill amount.
- 17. If you select **Multi Tenor** option in **Payment Type** field;
 - a. Click the Add Tenor link to add the tenor record.
 - b. From the **Base Date Description** list, select the appropriate option.
 - c. From the **Base Date** field, select the appropriate date.



- d. In the **Tenor Days** field, enter the tenor days. The Maturity Date appears.
- e. In the **Transit Days** field, enter the transit days.
- f. In the **Bill Amount** field, enter the bill amount.
- g. Click ^{IIII} to delete the record. OR

Click the Add Tenor link to add the tenor record.

18. Select the **Document List** check box to choose the number of original or copies submitted and clauses.

In the **Document List** section, select the required document to be a part of the Initiated LC.

- 19. In the Document Reference Number field, enter the reference number of the document.
- 20. In the **Original (First Mail)/ (Second Mail)** fields, enter the number of originals required for the selected document.
- 21. In the **Copies (First Mail)/ (Second Mail)** fields, enter the number of copies required for the selected document.
- 22. In the **Clauses** section, list of clauses for each document will be listed and a checkbox is available against various clauses, user can choose amongst various clauses. Select the required clauses for each selected document.
 - a. In the Clause Description field, enter/ modify the description of the clause, if required.
 - b. Click **OK**. The clause description are saved. OR
 Click Reset to reset and discard the changes.

From the Incotonic list, coloritation environments, anti-

- 23. From the **Incoterm** list, select the appropriate option.
- 24. Click **Next** to save the details entered and proceeds to next level of details. OR

Click Save As Draft, system allows transaction details to be saved as draft.

(For more details, refer Save As Draft section.)

OR

Click **Cancel** to cancel the transaction, The Dashboard appears.

OR

Click **Back** to go back to previous screen.

14.2.2 Initiate Bills – Assignee Details tab

This tab includes the assignee information. This will come as maintained in the parent LC.



Assignee Details tab

		vi	ewer V ATM & Branch Locator	English 🗸
= log futura bank Search	Q,		Welcome, OBDX maker V Last login 21 Feb 09:37 PM	
Initiate Bills-Islamic GOODCARE PLC ***044				
C Details	Assignee Details			
Bill Details	Assignee Details		0	
⊘ Assignee Details	Assignee Name	Assignee Amount		
@ Forex Deals	John Smith	GBP100.00		
⊘ Goods & Shipment Details	Add Assignee			
⊗ Discount				
⊘ Charges	Next Save as Draft Cancel Back			
⊘ Attachments				
Copyrig	ht © 2006, 2020, Oracle and/or its affiliates. All rights reserved. Security	Information Terms and Conditions		

Field Description

Field Name	Description	
Bill Amount	The Bill amount.	
Assignee Details		
Assignee Name	The name of assignee.	
Assignee Amount	The assignee amount.	
Below fields appear if the user click the View More link.		
Address	The address of assignee.	
Country	The country of assignee.	
Assignee Account	The account number of the assignee.	

25. Click Add Assignee, to add the assignee details. The Add Assignee overlay screen appears.



Add Assignee Details

		Assignee Details	
= lofutura bank search	Q	New O Existing	
Initiate Bills-Islamic GOODCARE PLC ***044		Name John Smith	
LC Details	Assignee Details	Account Type O Internal O External	
Bill Details	Currently, there are no assignee attached with this contract	Address	
⊖ Assignee Details	Add Assignee	20, Park Street	
⊘ Forex Deals		Sea View Complex, New York	
Ø Goods & Shipment Details		United States	
Ø Discount	Add Assignee	Account Number	
∅ Charges	Next Save as Draft Cancel Back	Confirm Account Number	J
∅ Attachments		123456	
		Amount In	
		Value Percentage Assignes Amount	
		GBP100.00	
		Bank Details	
		SWIFT Code Ο Name & Address	
		CITIBANK NY CITIUS33 Reset	
		Address CITIUS33	
Cor	pyright © 2006, 2020, Oracle and/or its affiliates. All rights reserved.[SecurityInfo	Save Close Reset	

Field Name	Description	
Assignee	Indicates assignee type.	
	The options are:	
	Existing	
	• New	
Following fields appear if you select Existing option from Assignee field.		
Assignee Name	The name of assignee.	
	This field allows you to select the assignee name.	
Name	The name is displayed according to the selected assignee.	
Account Type	The assignee account type is displayed as Internal or External.	
Account Number	The account number of the assignee is displayed.	
Currency	The currency of the assignee account.	
Address	The address of assignee is displayed.	
SWIFT Code	The SWIFT code of assignee Bank is displayed.	



Field Name	Description	
Bank Name	The assignee bank name is displayed.	
Bank Address	The bank address of the assignee Bank is displayed.	
Following fields appear if you select New option from Assignee field.		
Name	The name the assignee.	
Account Type	The assignee account type. The options are: Internal External 	
Address	The bank address of the assignee Bank. This field appears if you select External option from Account Type field.	
Country	The country of assignee. This field appears if you select External option from Account Type field.	
Account Number	The account number of the assignee.	
Confirm Account Number	Re-enter the account number to confirm the account.	
Address	The address of assignee.	
	This field is displayed, if you select Existing option from Assignee field.	
	This field appears if you select New option from Assignee field.	
Country	The country of assignee.	
SWIFT Code	The SWIFT code of assignee Bank.	
Bank Address	The bank address of the assignee Bank.	
Account Number	The account number of the assignee. This field is displayed, if you select Existing option from Assignee field.	



Field Name	Description	
Amount In	The amount in assignee account. The options are: • Value • Percentage	
Assignee Amount	The user can enter the amount. This field is appears if Value option is selected in the Amount In field.	
Percentage	The percentage of assignee amount. This field appears if Percentage option is selected in the Amount field.	
Bank Details	The option to select the bank details. The options are: • SWIFT Code • Name and Address This field appears if you select External option from Account Type field.	
Name & Address	The bank address of the assignee Bank.	
SWIFT Code	The SWIFT code of assignee Bank.	
Lookup SWIFT Code	Search and select the SWIFT code of the assignee bank, available in the application. This field is enabled if the SWIFT Code option is selected in the Bank Details field.	
SWIFT code Look up The following fields appear on a pop up window if the Lookup SWIFT Code link is clicked.		
Swift Code	The facility to lookup bank details based on SWIFT code.	
City	The facility to search for the SWIFT code based on city.	
Bank Name	The facility to search for the SWIFT code based on the bank name.	
SWIFT Code Lookup - Search Result		
Bank Name	The names of banks as fetched on the basis of the search criteria specified.	



Field Name	Description
Address	The complete address of each bank as fetched on the basis of the search criteria specified.
SWIFT Code	The list of SWIFT codes as fetched on the basis of the search criteria specified.
Name	The name of Bank who acts on behalf of Assignee.
	This field is enabled if the Name & Address option is selected in the Bank Details field.
Address	The address of Assignee Bank.
	This field is enabled if the Name & Address option is selected in the Bank Details field.
Country	The name of Assignee Bank's country.
	This field is enabled if the Name & Address option is selected in the Bank Details field.

26. In the **Assignee** field, select the appropriate option.

- a. If you select Existing option:
 - i. From the **Assignee Name**, select the appropriate option.
- b. If you select New option:
 - i. In the **Name** list, enter the name of the assignee.
 - ii. From the Account Type list, select the appropriate option, if you select External option enter the Address and Country and Bank Details/ SWIFT Code of the assignee.
 - iii. In the Account Number field, enter the account number.
 - iv. Re-enter the account number to confirm the account.
- 27. In the Amount In field, select the appropriate option:
 - i. If you have selected Values option, enter the value in Assignee Amount field.
 - ii. If you have selected **Percentage** option, enter the value in Percentage field.
- 28. Click **Next** to save the details entered and proceeds to next level of details.

OR

Click Save As Draft, system allows transaction details to be saved as draft.

(For more details, refer Save As Draft section.)

OR

Click **Cancel** to cancel the transaction, The Dashboard appears.

OR

Click **Back** to go back to previous screen.

14.2.3 Initiate Bills – Forex Deals

This tab allows the user to link forex deals.



= futura bank Search	Q				<u>Д</u> 16	Welcome, OBDX maker Last login 21 Feb 09:37 PM
Initiate Bills-Islamic						
GOODCARE PLC ***044						
LC Details	Forex Deals					
Bill Details	Link Forex Deals			Search		Q,
Assignee Details	Total Bill Amount					USD1,210,000.00
Service Forex Deals	Forex Reference 🗸	Expiry V	Exchange 🗸	Sell 🗸	Buy Amount	✓ Linked Amount ✓
Goods & Shipment Details	PK2FXF1200764512	30 Jun 2021	1.33	GBP75,187.97	USD100,000.0	00
Discount	PK2FXF1200767005	24 Sep 2021	1.43	GBP286,000.00	USD408,980.0	00
Charges	PK2FXF1200767007	27 Aug 2021	1.43	GBP699.30	USD1,000.00	12000
⊘ Attachments	PK2FXF1200766507	29 Jul 2021	1.43	GBP97,202.80	USD139,000.0	0
	PK2FXF1200766007	24 Dec 2021	1.43	GBP1,398,601.40	USD2,000,00	
	PK2FXF1200766508	30 Jun 2021	1.43	GBP92,307.69	USD132,000.0	
	PK2FXF1200766509	30 Jul 2021	1.43	GBP318,890.00	USD456,012.7	
	Page 1 of 1	(1-7 of 7 items)	(← 1 →			
	Total Selected Deals					Total Linked Amount USD0.00
	Next Save as Draft	Cancel	Back			
Consta	ht © 2006, 2020, Oracle ar		A11 - [-] -] -] -] -] -] -] -] -]	and 10 and 14 date		

Initiate Bills – Forex Deals

Field Name	Description
Total Bill Amount	Displays the total bill amount.
Forex Reference Number	The deal reference number of the forex deal.
Expiry Date	The expiry date of the forex deal.
Exchange Rate	The exchange rate for the forex deal.
Sell Amount	The selling amount of the deal.
Buy Amount	The buying amount of the deal.
Linked Amount	The amount to be linked in the forex deal.



Field Name	Description
Total Selected Deals	Displays the total selected deals.
Total Linked Amount	Displays the total Linked Amount.
Reference Number OR	ference Number in the search field and click . The searched Deal record details appear. to select the required searched Deal Reference Number record.
30. In the Linked Amou	unt field, enter the linked amount.
OR	he details entered and proceeds to next level of details. t, system allows transaction details to be saved as draft.
OR Click Cancel to can OR	efer Save As Draft section.) cel the transaction, The Dashboard appears. ck to previous screen.

14.2.4 Initiate Bills - Islamic - Goods & Shipment Details tab

This tab captures the **Goods & Shipment** details of the initiate Bills application process.

				Viewer	∨ ATM &	Branch Locator	English 🗸
= futura bank search	Q,			Q10	Welcome, Ol Last login 21 Feb	BDX maker 🧹 09.37 PM	
Initiate Bills-Islamic GOODCARE PLC ***044							
🖉 LC Details	Goods and Shipment Details						
Bill Details	Place of Taking in Charge/Dispatch from						
Assignee Details	Mumbai						
Forex Deals	Port of Discharge/Airport of Destination New York						
Ø Goods & Shipment Details	New TOTA						
⊘ Discount	Port of Loading/Airport of Departure Mumbai						
⊘ Charges	Port of Discharge/Airport of Destination						
⊘ Attachments	New York						
	Description of Goods & Services Goods	Goods Description	Quantity Co	ost/Unit	Gross Amount		
	1 TIMBER \checkmark	TIMBER	5 1	20	600	Î	
	+ Add Goods						
	Special Instructions						
	Advance acceptance and due date by swift						
	Standard Instructions						
	Kindly go through all the Standard Instru	ictions					
	Next Save as Draft Cancel	Back					
Copyri	ight © 2006, 2020, Oracle and/or its affiliates. All	rights reserved. SecurityInformation Terms a	nd Conditions				

Initiate Bills - Islamic - Goods & Shipment Details tab



Field Name	Description		
Place of Taking in Charge/ Dispatch from	The place from where shipment will be done.		
Port of Discharge/ Airport of Destination	The place where goods will be offloaded from ship.		
Port of Loading/ Airpo of Departure	rt The place of dispatch or loading on board of the goods.		
Port of Discharge/ Airport of Destination	The port of discharge of goods.		
Description of Goods	& Services		
Section to add or remov	e the goods for shipment.		
Sr No	The serial number of goods.		
Goods	The type of good being shipped has to be chosen.		
Goods Description	The description of goods.		
Quantity	The number of units of the goods		
Cost/ Unit	The price per unit of the goods.		
Gross Amount	The total price of the goods.		
Special Instructions	The special instructions that is to be provided against the shipment.		

- 32. In the **Place of Taking Charge/ Dispatch From** field, enter the name of the place where the goods are to be received.
- 33. In the **Port of Discharge/ Airport of Destination** field, enter the name of the place for delivery of goods.
- 34. In the **Port of Loading/ Airport of Departure** field, enter the place of dispatch or taking in charge of the goods or loading on board.
- 35. In the **Port of Discharge / Airport of Destination** field, enter the name of the place for delivery of goods.
- 36. In the Description of Goods & Services section,
 - a. From the **Goods** list, choose the desire goods being shipped.
 - b. In the Goods Description field, enter the description of the goods traded under the LC.
 - c. In the **Quantity** field, enter the number of units of the selected good.
 - d. In the **Cost/ Unit** field, enter the price per unit of the selected good.



e. Click the <u>Add Goods</u> link if you want to add more goods. OR

Click $\widehat{\square}$ delete the goods record.

- 37. In the Special Instructions field, enter special instructions if any.
- 38. Select the Kindly Go through all the Standard Instructions, check box.
- 39. Click the Standard Instructions link to view the customer instructions maintained by bank from back office.
- 40. Click **Next** to save the details entered and proceeds to next level of details. OR

Click Save As Draft, system allows transaction details to be saved as draft.

(For more details, refer Save As Draft section.) OR Click **Cancel** to cancel the transaction, The Dashboard appears. OR Click **Back** to go back to previous screen.

14.2.5 Initiate Bills - Islamic - Discount tab

This tab allows the corporate user to request for Confirmation and Discounting Pricing details.

Initiate Bills - Islamic - Discount tab

E futura bank Search	Q	↔ Welcome, OBDX maker Last login 21 Feb 10:00 PM
Initiate Bills-Islamic GOODCARE PLC ***044		
LC Details	Discount	
 Bill Details Assignee Details Forex Deals Goods & Shipment Details Ø Discount 	Operation Type DISCOUNT Discount Pricing Reference Number 224554 Financing Amount USD1,200.00 Interest Rate	Limits Party ID:GOODCARE PLC Limit:GUARANTEE_1 USD700.00K Available Limit
 Charges Attachments 	Interest Rate 6.2 Interest Amount USD74.40 Reset Next Save as Draft Cancel Back	Utilized Sanctioned USD700,001.00 USD550,000.00 View Limit Details
	Copyright © 2006, 2020, Oracle and/or its affiliates. All rights reserved. [Se	ecurityInformation Terms and Conditions



Field Description

Field Name	Description
Operation Type	Indicates the operation type required in the contract.
Discounting Reference Number	The discount reference number. This field appears, if the operation type is "Discount".
Financing Amount	The financing amount.
Below fields appear, it	f you click the Fetch Profit button.
Profit Rate	The slider to increase or decrease profit rate. This field appears, if the operation type is "Discount".
Profit Rate	The profit rate
Profit Amount	Displays the amount of Profit.

- 41. In the **Discounting Reference Number** field, enter the discounting reference number.
- 42. In the Financing Amount field, enter the financing amount.
- Click Fetch Profit. The Profit Rate and Profit Amount field appears. OR Click Reset to clear the entered details.
- 44. Move the **Profit Rate** slider to increase or decrease the profit rate.
- 45. Click **Next** to save the details entered and proceeds to next level of details. OR
 - Click Save As Draft, system allows transaction details to be saved as draft.
- 46. (For more details, refer Save As Draft section.)
 OR
 Click Cancel to cancel the transaction, The Dashboard appears.
 OR
 Click Back to go back to previous screen.

14.2.6 Initiate Bills - Charges tab

This tab includes the miscellaneous information such as Charges Borne By, and Remarks.



≡ @futura bank		Search	Q 400 🚾	Welcome, Obdx checkr Last login 9/2/22, 5:55 PM
Initiate Bills GOODCARE PLC ***044				
🕏 LC Details	Charges & Taxes			
Sill Details	Charges			
Assignee Details	Account No	Description of Charges		Amount
Forex Deals	xxxxxxxxxxxx0017 -			
ତ Goods ର Shipment Detail: ଡ Discount	Balance GBP 999,999,999,891,257,200.00	BC COURIER CHARGES		GBP 100.00
© Charges	xxxxxxxxxxx1039			
© Attachments	Balance GBP 1,000,000,000,000,000,000,000	BC SWIFT CHARGES		GBP 150.00
	xxxxxxxxxxxxxxxxxxxxxxxxxxxxxxxxxxxxxx			
	Balance GBP 999,999,891,257,200.00	BC SWIFT CHARGES		GBP 150.00
	XXXXXXXXXXXXXXXXXXXXXXXXXXXXXXXXXXXXXX			
	Total Charges			GBP 1,200.00
	Taxes			
	Account No	Description of Taxes		Amount
	xxxxxxxxxxxxxxxxxxxxxxxxxxxxxxxxxxxxxx	BCTAX1		GBP 3.00
	>>>>>>>>>>>>>>>>>>>>>>>>>>>>>>>>>>>>>>>	BCTAX2		GBP 2.00
	Total Taxes			GBP 5.00
	Next Save as Draft Cancel	Back		

Initiate Bills - Charges tab

Field Name	Description
Charges	
Account No.	The applicant charge account.
Description of Charges	The description of the charges.
Amount	The amount that is maintained under the charge.
Total Amount	Displays the total amount of charges.
Taxes	
Account No.	The applicant tax account.



Field Name	Description			
Description of Taxes	Displays the description of taxes applicable.			
Amount	Displays the amount of taxes.			
Total Taxes	Displays the total amount of taxes.			
47. From the Acco	unt No. list, select the applicant account.			
48. Click Next to save the details entered and proceeds to next level of details. OR				
•••	Draft, system allows transaction details to be saved as draft.			
(For more details, refer Save As Draft section.) OR				
Click Cancel to cancel the transaction, The Dashboard appears. OR				
Click Back to go back to previous screen.				

Note: If there is a Relationship pricing maintained for the customer, the same would be reflected in the charges instead of the standard pricing.

14.2.7 Initiate Bills - Attachments tab

Displays the list of documents presented under the Import Bill. The lists on this tab are populated as per the chosen product from the Product list on the **Initiate Bills** tab.

Initiate Bills - Attachments tab

		Viewer $ arsigma$ ATM & Branch Locator English $ arsigma$
E I futura bank Search	Q	Q Welcome, OBDX maker Last logn 21 Feb 10:00 PM
Initiate Bills-Islamic GOODCARE PLC ***044		
SLC Details	Attachments	
Bill Details Assignee Details Forex Deals Goods & Shipment Details	Drag and Drop + Select or drop files here. + File size should not be more than 5 MBL Supported files: JPEG., PNG, DOC, PDF, TXT, 2/P, Multiple files can be up LetterofCredRLat LetterofCredRLat GUARANTEE V Aadhar Card Add Remarks	ploaded at a time.
Discount Charges O Attachments	Upload Delete All	
		0
	Copyright © 2006, 2020, Oracle and/or its affiliates. All rights reserved. [SecurityInformation] Terms and Condition	ons



Field Description

Field Name	Description
Attachments	Click to browse and select the file to be uploaded or drag and drop the file to be uploaded.
	Note : File size should not be more than 5 MB. Supported file types: .jpeg, .png, .doc, .pdf, .txt, .zip. Multiple files can be uploaded at a time.

Documents List

Documents list have the list of documents.

Sr No	The serial number of the document attached record list.			
Document	The uploaded document. Displays the link to view the attached document.			
Document Category	The category of the document to be uploaded.			
Document Type	The type of the document to be uploaded.			
Add Remarks	Displays the notes added, if any, for attaching the document.			

- 49. Click **Drop Files** to browse and select the required document present on your computer. The Attach Document popup window appears.
- 50. Select the required document present on your computer to upload.
- 51. From the **Document Category** select the appropriate option.
- 52. From the **Document Type** select the appropriate option.
- 53. In the Add Remarks field add notes for attaching documents.
- 54. Select and click **Delete** to remove the required attached document.
- 55. Select the **I accept the Terms and Conditions** check box to accept the Terms and Conditions.
- 56. Click Submit. The transaction is saved and the Review Bills screen appears. It displays all the sections with their respective fields with an option to edit them individually.

OR

Click Save As Draft, system allows transaction details to be saved as draft.

(For more details, refer Save As Draft section.) OR Click **Cancel** to cancel the transaction, The Dashboard appears. OR

Click **Back** to go back to previous screen.

57. The success message initiation of Bills appears along with the reference number. Click **OK** to complete the transaction.



15. Modify Islamic Bills

Using this option, you can modify the details of existing bills. You can search the required bill using different search criteria and download the bill list in different file formats.

Pre-Requisites

• User must have a valid corporate party Id and login credentials in place

How to reach here:

Dashboard > Toggle menu > Trade Finance > Letter of Credit > Export Letter of Credit > Modify Bills – Islamic > Modify Islamic Bill

To modify the Islamic Bill:

1. The Modify Islamic Bill screen appears.

2.Click \checkmark to filter based on the filter criteria. The Filter overlay screen appears.

Modify Islamic Bill

📄 Futura Bank	Q What wou	ild you like to do today?	Filters		
↑ Modify Isla GOODCARE PLC ***	amic Bill		Bill Reference Numb	er	
			Importer Name		
Related Party			GBP -	Bill Amount From 100	Bill Amount To 10000
8 Record(s)		0	Bill Date From	Bill Dat	te To
Bill Reference 🗘	Exporter Name 🗘	Importer CReleased Against CReleased Against CReleased Against CRELEASE			
PK2EIPS221101502	MARKS AND SPENCER	GOODCARE PLC OUTGOING DOCUMENTARY USANCE BILL	Apply Cance	Reset	
PK2EBCA221102001	MARKS AND SPENCER	GOODCARE PLC OUTGOING CLEAN USANCE BILLS UNDER			
PK2EIPS221101001	NATIONAL FREIGHT CORP	GOODCARE PLC OUTGOING DOCUMENTARY USANCE BILL		Hey, I am here to he need it!	elp if you

Field Name	Description
Bill Reference Number	The export bill reference number, which is attached to the Bill.
Exporter Name	The name of Exporter party.
Importer Name	The name of Importer party.



Field Name	Description
Currency	The currency of the bill.
Bill Amount Range From	The start of the bill amount range used for searching the bill.
Bill Amount Range To	The end of the bill amount range used for searching the bill.
Bill Date Range From	The start date of the bill date range used for searching the bill.
Collection Date To	The end date of the bill date range used for searching the bill.
3. Enter the filter criteria	à.

 Click Apply. The Modify Islamic Bill screen appears with the search results. OR Click Reset to reset the search criteria.

Modify Islamic Bill – Search Result

futura bank Search		Q			<u></u> 110	Welcome, OBDX mak
Modify Islamic Bill	1					
GOODCARE PLC *	***044					
Search						
Bill Reference Number						
Exporter Name			Importer Name			
GOODCARE PLC ×						
Bill Amount Range			Bill Date Range			
All 100	1000		From	То		
Search						
List of Bills						Download
Bill Reference V	Importer V Name	Export V Name	Release Against 🗸	Transaction \checkmark Date	Bill ~	Equivalent Bill Amount
PK2EBUC211251001	MARKS AND SPENCER	GOODCARE	OUTGOING DOCUMENTARY USANCE BILLS UNDER LC ON COLLECTION	05 May 2021	GBP1,000.00	GBP1,000.00
PK2EBUC211250501	MARKS AND SPENCER	GOODCARE PLC	OUTGOING DOCUMENTARY USANCE BILLS UNDER LC ON COLLECTION	05 May 2021	GBP100.00	GBP100.00
PK2PRPB211251001	MARKS AND SPENCER	GOODCARE PLC	OUTGOING DOCUMENTARY SIGHT BILLS UNDER LC ON NEGOTIATION	05 May 2021	GBP100.00	GBP100.00
PK2EIUC21125A3H1	MARKS AND SPENCER	GOODCARE PLC	OUTGOING DOCUMENTARY SIGHT BILLS UNDER LC ON COLLECTION	05 May 2021	GBP100.00	GBP100.00
PK2EIUC211253001	MARKS AND SPENCER	GOODCARE PLC	OUTGOING DOCUMENTARY SIGHT BILLS UNDER LC ON COLLECTION	05 May 2021	GBP1,000.00	GBP1,000.00
PK2EIUC211254502	MARKS AND SPENCER	GOODCARE PLC	OUTGOING DOCUMENTARY SIGHT BILLS UNDER LC ON COLLECTION	05 May 2021	GBP1,000.00	GBP1,000.00
PK2EIUC211256503	MARKS AND SPENCER	GOODCARE PLC	OUTGOING DOCUMENTARY SIGHT BILLS UNDER LC ON COLLECTION	05 May 2021	GBP500.00	GBP500.00
PK2EIUC211256505	MARKS AND SPENCER	GOODCARE PLC	OUTGOING DOCUMENTARY SIGHT BILLS UNDER LC ON COLLECTION	05 May 2021	GBP1,000.00	GBP1,000.00
PK2EBCA211254501	MARKS AND SPENCER	GOODCARE PLC	OUTGOING CLEAN USANCE BILLS UNDER LC ON ACCEPTANCE	05 May 2021	GBP500.00	GBP500.00
PK2EBUN211252502	MARKS AND SPENCER	GOODCARE PLC	ISLAMIC OUTGOING DOCUMENTARY SIGHT BILLS UNDER LC ON NEGOTIATION	05 May 2021	GBP100.00	GBP100.00
Page 1 of 2	(1-10 of 12 items)	K (1)2	>)I			
OAll authorized and on hold Displayed Local currence			listed once approved. Please contact the bank for di nay differ.	etails.		
			and/or its affiliates. All rights reserved. SecurityInf			



Field Description

Field Name	Description			
List of Islamic Bills				
Bill Reference Number	The export bill reference number.			
Importer Name	The name of Importer party.			
Exporter Name	The name of Exporter party.			
Release Against	The LC against which the bill is released.			
Transaction Date	The date of the transaction.			
Bill Amount	The Bill amount.			
Equivalent Bill Amount	The equivalent bill amount.			
Status	The status of the bill.			
5. Click the Download icc	on to download the bill list. You can download the list in PDF or (

- 5. Click the **Download** icon to download the bill list. You can download the list in PDF or CSV formats.
- 6. Click the required link in the **Bill Reference Number** column. The **Modify Islamic Bill** details screen appears with the details of the selected Export Bill. By default, **Discount** tab appears.

Note: If there is a Relationship pricing maintained for the customer, the same would be reflected in the charges instead of the standard pricing.

15.1 Modify Islamic Bills - Discount



Modify Islamic Bills - Discount

		Viewer 🗸 🛛 ATM & Branch Locator 🛛 English 🥆
= 🏟 futura bank Search	Q	کر Welcome, OBDX maker من العند العن لمند العند الع مند العند ال
Modify Islamic Bill GOODCARE PLC ***044		
Party Name GOODCARE PLC	Export Bill Reference No. PK2EBUC211250501	Product Name Outstanding Amount OUTGOING DOCUMENTARY USANCE GBIPI00.00 BILLS UNDER LC ON COLLECTION
Maturity Date 25 May 2021 Less Information	Linked to LC PK2ELIC21125A0RT	
ØDiscount	Operation Type COLLECTION	Limits Parry ID:GOODCARE PLC Limitc0044_1 Reset
⊘ Forex Deals	Do you wish to apply for Discounting	
⊘ Charges	• Yes O No	USD0.00B
⊘ Attachments	Discount Pricing Reference Number 456	Available Limit
	Financing Amount GBP GBP50.00	Utilized Sanctioned GBP4,392,644.08 GBP99999999990 View Limit Details
	Profit Rate	
	Profit Amount GBP 0.58 Reset	
	Next Cancel Back	
Cop	oyright © 2006, 2020, Oracle and/or its affiliates. All r	ights reserved. [SecurityInformation Terms and Conditions

Field Name	Description				
Party Name	The name of the applicant is displayed.				
Export Bill Reference No.	The export bill reference number.				
Product Name	The export bill product name under which the LC is created.				
Outstanding Amoun	t Displays the outstanding amount of the export bill.				
Maturity Date	The maturity date of the export Bill. This field appears if the user click on <u>More Information</u> link.				
Linked to LC	Displays the reference number of the LC. This field appears if the user click on More Information link.				
Operation Type	Indicates the operation type required in the contract.				
Do you wish to apply for Discounting	Indicates the option, whether to apply for discounting or not.				



Field Name	Description			
Discounting Reference Number	The discount reference number. This field appears, if the operation type is "Discount".			
Financing Amount	The financing amount.			
Below fields appear, if	you click the Fetch Profit button.			
Profit Rate	The slider to increase or decrease profit rate. This field appears, if the operation type is "Discount".			
Profit Rate	The profit rate.			
Profit Amount	Displays the Profit Amount applicable.			

7. In the **Do you wish to apply for Discounting** field, select the appropriate option.

- 8. If you select Yes option:
 - a. In the **Discounting Reference Number** field, enter the discounting reference number.
 - b. In the **Financing Amount** field, enter the financing amount.
 - c. Click **Fetch Profit**. The Profit Rate and Profit Amount field appears. OR

Click **Reset** to clear the entered details.

9. Click **Next** to save the details entered and proceeds to next level of details. OR

Click $\ensuremath{\textbf{Cancel}}$ to cancel the transaction, The Dashboard appears. OR

Click **Back** to go back to previous screen.

15.1.1 Modify Islamic Bills – Forex Deals

This tab allows the user to link forex deals. This tab allows the corporate user to provide a Deal Reference Number and the FX rate on the screen, when they do not have any pre-booked deal to be used or an existing deal. The user can pass these details to the bank.

Bill settlement using deal is available to maker and approver users in maker activity log and pending approval details section to re-initiate and approve the transactions respectively.



futura bank			Search		Q	200 🕜	Welcome, Obdx chec Last login 11/21/22, 12:07 PM
Modify Islamic Bill Gloria Rodrigues ***044							View Bill Details
Party Name Gloria Rodrigues	Export Bill Reference No. PK2EBUC211430002	E	Product Name OUTGOING DOCUME BILLS UNDER LC ON		Outstand USD 10,0	ling Amour	ıt
More Information							
Discount	Forex Deals						
⊘ Forex Deals	Deal Reference Number	Exchange Rate					
⊘ Charges							
⊘ Attachments	Link Forex Deals			Search			Q
	Total Bill Amount						USD 10,000.00
	Forex Reference Output	Expiry Date 🗘	Exchange Rate 🗘	Sell Amount 🗘	Buy Amou	int 0	Linked Amount 🗘
	PK2FXF1200764512	6/30/21	1.33	GBP 75,187.97	USD 100,0	00.00	
	PK2FXF1200767005	9/24/21	1.43	GBP 286,000.00	USD 408,9	980.00	
	PK2FXF1200767007	8/27/21	1.43	GBP 699.30	USD 1,000	0.00	
	PK2FXF1200766507	7/29/21	1.43	GBP 97,202.80	USD 139,0	00.00	
	Total Selected Deals						Total Linked Amount USD 0.00
		ack					USD 0.00

Modify Islamic Bills – Forex Deals

Field Name	Description
Deal reference Number	The deal reference number of the forex deal to be entered, when pre-booked deal is not available or the user do not want to use an existing deal.
Exchange Rate	The exchange rate for the forex deal.
Total Bill Amount	Displays the total bill amount.
Forex Reference Number	The deal reference number of the bill.
Expiry Date	The expiry date of the forex deal.
Exchange Rate	The exchange rate of the forex deal.



Field Name	Description
Sell Amount	The selling amount of the forex deal.
Buy Amount	The buying amount of the forex deal.
Linked Amount	The amount to be linked in the forex deal.
Total Selected Deals	Displays the total selected deals.
Total Linked Amount	Displays the total Linked Amount linked in the forex deal.

- 10. In the **Deal Reference Number** field, enter the deal reference number.
- 11. In the Exchange Rate field, enter the exchange rate.
- 12. Enter the Forex Reference Number in the search field and click . The searched Deal Reference Number record details appear. OR

Click the check box to select the required searched Deal Reference Number record.

- 13. In the Linked Amount field, enter the linked amount.
- Click Next to save the details entered and proceeds to next level of details. OR Click Cancel to cancel the transaction, The Dashboard appears. OR Click Back to go back to previous screen.

15.1.2 Modify Islamic Bills - Charges

This tab lists charges and Taxes against bills.

 Click Charges tab. The charges, Commissions and taxes in the Modify Islamic Bills screen. OR

Click Back. The Modify Islamic Bills screen appears.



Modify Islamic Bills - Charges

				Viewer	ATM & Branch Loca	tor English 🕶
\Xi 🕼 futura bank		Search	Q, I	00 🕫	Welcome, Obdx check Last login 8/29/22, 4:26 PM	^{kr} ~
Modify Islamic Bill GOODCARE PLC ***044					View Bill Details	
Party Name GOODCARE PLC	PK2EBCA211257502 ACTIVE	Product Name OUTGOING CLEAN USANCE BILLS UNDER LC ON ACCEPTANCE	Outstanding GBP 10,000			
More Information						
Discount	Charges, Commissions & Taxes					
S Forex Deals	Charges					
⊘ Charges	Account No	Description of Charges			Amount	
⊘ Attachments	xxxxxxxxxxxxxxxxxxxxxxxxxxxxxxxxxxxxxx	B COURIER FEES			GBP 100.00	
	хохоооососох1039 Balance GBP 1,000,000,000,000,000,000,000	BILL OPENING FEES			GBP 300.00	
	xxxxxxxxxxxx1039	IB SWIFT FEES			GBP 150.00	
	Taxes					
	x000000000001039 ~	BCTAX2			GBP 2.00	
	Next Cancel Back					
	Copyright \oplus 2006, 2020, Oracle and/or its affiliates. All right	hts reserved.[SecurityInformation]Terms and Conditions				

Field Name	Description
Charges	
Account No.	Debit account number of the applicant.
Description of Charges	Displays the description charges applicable.
Amount	Displays the amount of charges.
Balance	Displays the balance in the debit account.
Total Charges	Displays the total amount of charges.
Taxes	
Account Number	Debit account number of the applicant.



Field Name	Description
Description of Taxes	Displays the description of taxes applicable.
Amount	Displays the amount of taxes.
Total Taxes	Displays the total tax amount.
Commissions	
Account Number	Debit account number of the applicant.
Description of Commission	Displays the description of commission applicable.
Amount	Displays the amount of commission.
Total Commissions	Displays the total commission amount.

16. From the Account No. list, select the applicant account.

17. Click **Next** to save the details entered and proceeds to next level of details. OR

Click **Cancel** to cancel the transaction, The Dashboard appears.

OR

Click **Back** to go back to previous screen.

Note: If there is a Relationship pricing maintained for the customer, the same would be reflected in the charges instead of the standard pricing.

15.1.3 Modify Bills - Attachments tab

Displays the list of documents attached under the Export bills application. User can add multiple documents though it should be under the specified limits and supported formats.



			Viewer 🗸	ATM & Branch Locator	English 🗸
= 🏟 futura bank Search	О,		Q We	elcome, OBDX maker 🧹 t login 21 Feb 10:37 PM	
Modify Islamic Bill GOODCARE PLC ***044					
Party Name GOODCARE PLC	Export Bill Reference No. PK2EBUC211252502		Outstanding Amount GBP1,100.00		
More Information					
Discount	Attachments				
Forex Deals	Drag and Drop	+			
© Charges	Select or drop files here.				
@ Attachments	File size should not be more than 5 MB. Sup LetterofCredit.txt	ported files: JPEG, PNG, DOC, PDF, TXT, ZIP. Multiple files can b	1		
	Upload Delete All				
	Standard Instructions Kindly go through all the Standard	Instructions			
	Special Instructions				
	I accept the Terms & Conditions				
	Submit Cancel Back				
	Copyright © 2006, 2020, Oracle and/or its affiliat	es. All rights reserved. SecurityInformation Terms and Con	nditions		

Modify Islamic Bills - Attachments tab

Field Description

Field Name	Description
Drag and Drop	Click to browse and select the file to be uploaded or drag and drop the file to be uploaded.
Document Attached	Displays the attached documents. Displays the link to download the attached document.
Document Category	Displays the category of the document uploaded.
Document Type	Displays the type of the document uploaded.
Add Remarks	Displays the notes added, if any, for attaching the document.
	Click the icon to remove the attached document.
Special Instructions	Any instructions provided to bank for bills is mentioned here.

18. Click **Drag and Drop** to browse and select the required document present on your computer. The **Attach Document** popup window appears.



- 19. Select the required document present on your computer to upload.
- 20. Click **Upload** to upload document. The Attach Documents tab appears along with list of attached documents.

OR

Click to remove the attached document.

OR

Click Delete All to delete all the attachments.

- 21. Select the Kindly Go through all the Standard Instructions, check box.
- 22. Click the <u>Kindly Go through all the Standard Instructions</u> link to view the customer instructions maintained by bank from back office.
- 23. Select the I accept Terms and Conditions check box to accept the Terms and Conditions.
- 24. Click **Submit**. The transaction is saved and the **Letter of Credit Initiation Review** screen appears.

OR Click **Back** to go back to previous screen. OR Click **Cancel** to cancel the transaction, The **Dashboard** appears.

- 25. The review screen appears. Verify the details, and click Confirm. OR Click Back to go back to previous screen. OR Click Cancel to cancel the transaction. The Dashboard appears.
- 26. The success message appears along with the reference number. Click **OK** to complete the transaction.

Home



16. View Export Bill - Islamic

Using this option, you can search, view and download the details of the Export Bills presented under LC (Advised / Non - Advised by Bank).

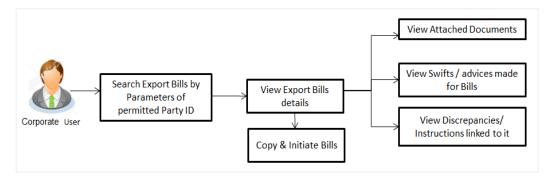
You can perform search on the Bill reference number, Exporter name, Importer name, Bill amount, etc. and view the details of an individual Export Bill. The individual Export Bill details are shown under various tabs. The system provides Export Bill details such as Bill amount, Bill documents, status, discrepancies, parties to the Bill, bank details, bank instructions, etc. You can also download the Export Bill list in pdf format.

Note: Whenever the API services are called by the OBDX, then OBTF pass only those incoming and outgoing SWIFT messages details that are flagged as External by the bank in the "Trade Finance Message Type Maintenance" screen.

Pre-Requisites

- User must have a valid login credentials
- User must have certain Export Bills presented under LC

Workflow



How to reach here:

Dashboard > Toggle menu > Trade Finance > Export Letter of Credit > View Bills - Islamic

To view Export Bill - Islamic:

1. The View Export Bill - Islamic screen appears.

2. Click \forall to filter based on the filter criteria. The Filter overlay screen appears.



View Export Bill - Islamic

📄 Futura Bank	Q Wha	at would you like to do today?			Filters	
					Bill Reference Number	
					Status	•
Related Party		→ 			Importer Name	
3 Record(s) Filter		0			Currency AED Bill Amount From 100 Bill Amount From 100	nount To 100
Bill Reference 🗘	LC Reference 🗘	Exporter Name 🗘	Importer 🗘	Released Aga	Bill Date From 🛗 Bill Date To	Ē
PK2DBPS221100501	PK2EIUN221105004	MARKS AND SPENCER	GOODCARE PLC	OUTGOING DO		
PK2DBPS221100501 PK2PRPB221100504	PK2EIUN221105004 PK2ELIR221104502	MARKS AND SPENCER	GOODCARE PLC		Customer Reference Number	
					Customer Reference Number	
PK2PRPB221100504	PK2ELIR221104502	MARKS AND SPENCER	GOODCARE PLC	OUTGOING DO		
PK2PRPB221100504 PK2DBPS221100501	PK2ELIR221104502 PK2EIUN221105004	MARKS AND SPENCER	GOODCARE PLC	OUTGOING DO		

Field Name	Description		
Bill Reference Number	The name of Exporter party.		
Status	The current status of the Bill.		
	The options are:		
	Active		
	Hold		
	Cancelled		
	Liquidated		
	Closed		
	Reversed		
Importer Name	The name of party who is Importer.		
Currency	The currency of the bill.		
Bill Amount From	The start of the Bill amount range used for searching the Bill.		
Bill Amount To	The end of the Bill amount range used for searching the Bill.		
Bill Date From	The start date of the Bill date range used for searching the Bill.		
Bill Date To	The end date of the Bill date range used for searching the Bill.		



Field Name Description

Customer Reference The option to search import bill via customer reference number. **Number**

LC Reference Number The LC which is linked to the Bill.

- 3. Enter the filter criteria.
- 4. Click Apply. The View Export Bills screen appears with the search results. OR Click Reset to reset the search criteria. OR Click Cancel to cancel the transaction.

5.

View Export Bill – Search Result

😑 📄 Futura Bank	Q What would you like to do today	?		Û 🛛 OC
↑ View Export Bill-I GOODCARE PLC ***044	Islamic			
Related Party	→			
62 Record(s)			▼ Filters L Down	load 🔻
Filter	8			
Bill Reference Number C LC Reference	ice 🗘 Exporter Name 🗘	Importer 🗘 Name	Released Against 🗘	
PK2ESUC221106501 PK2ELAT22	21106003 MARKS AND SPENCER	GOODCARE PLC	OUTGOING DOCUMENTARY SIGHT BILLS UN	DER LC ON COLLECTION
PK2ESUC221106503 PK2ELAT22	21106005 MARKS AND SPENCER	GOODCARE PLC	OUTGOING DOCUMENTARY SIGHT BILLS UN	DER LC ON COLLECTION
PK2ESUC221107014 PK2ELAT22	21106524 MARKS AND SPENCER	GOODCARE PLC	OUTGOING DOCUMENTARY SIGHT BILLS UN	DER LC ON COLLECTION
PK2EUUA221107502 PK2ELAN2	21109580 MARKS AND SPENCER	GOODCARE PLC	OUTGOING DOCUMENTARY USANCE BILLS U	UNDER LC ON ACCEPTANCE
PK2ESUC221106502 PK2ELAT22	21106004 MARKS AND SPENCER	GOODCARE PLC	OUTGOING DOCUMENTARY SIGHT BILLS UN	DER LC ON COLLECTION
PK2EUUA221107501 PK2ELAN2	21109578 MARKS AND SPENCER	GOODCARE PLC	OUTGOING DOCUMENTARY USANCE BILLS U	UNDER LC ON ACCEPTANCE
PK2ESUC221107002 PK2ELAT22	21106504 MARKS AND SPENCER	GOODCARE PLC	OUTGOING DOCUMENTARY SIGHT BILLS UN	DER LC ON COLLECTION
PK2ESUC221107005 PK2ELAT22	21106509 MARKS AND SPENCER	GOODCARE PLC	OUTGOING DOCUMENTARY SIGHT BILLS UN	DER LC ON COLLECTION
PK2ESUC221107006 PK2ELAC22	21109510 MARKS AND SPENCER	GOODCARE PLC	OUTGOING DOCUMENTARY SIGHT BILLS UN	DER LC ON COLLECTION
				ding Amount GBP 1,268,000.00
 All authorized and on hold transactio Displayed Local currency amount is in 	ons are listed here. Others will be listed o indicative and actual amount may differ.			ny, I am here to help if you ed it!



Field Description

Field Name	Description
Bill Reference Number	The Bill reference number. Displays the link to view the Export Bill details.
LC Reference Number	The LC which is linked to the Bill.
Customer Reference Number	The user provided customer reference number for the transaction.
Importer Name	The name of the Importer of the Export Bill.
Exporter Name	The name of the exporter of the Export Bill.
Release Against	The product name of the Export Bill.
Transaction Date	The transaction date of the Export Bill.
Bill Amount	The Export Bill amount.
Equivalent Bill Amount	The equivalent Export Bill amount.
Status	The status of the Export Bill.

- Click the required link in the Bill Reference Number column. The View Export Bills Under LC – Islamic screen appears with the details of the selected Export Bill. By default, the View Bill Details tab appears.
- 7. Click the **Download** icon to download all or selected columns in the Export Bill details list. You can download the list in PDF or CSV formats.
- 8. Click on the Manage Column icon to setup a column preferences by rearranging or removing columns.

Note: If there is a Relationship pricing maintained for the customer, the same would be reflected in the charges instead of the standard pricing.

16.1 View Islamic Bill Details

It shows linked to a LC with the LC number if the Bill is linked to LC, and also suggests the status of Bill (viz. Active)

9. Click View Bill Details tab.

OR

Click **Back** to navigate back to previous screen.



View Bill Details

futura bank			Search		Q (199	Welcome, Obdx che Last login 11/25/22, 4:57 PM
View Export Bill Und	der LC				8	
Bill Number PK2EUUD21125A338	Linked to LC PK2ELAC2112	5A5EL ACTIVE	Outstanding An USD 89,000.0			faturity Date 2/24/22
	Exporter & Importer Details					
View Bill Details	Exporter Name GOODCARE PLC			Importer Name		
Discrepancies	GOODCARE PLC Address 12 King Street			MARKS AND SPENCER Address MARGUS2SXXX		
Attached Documents	lane no 4 London			87 knights street Country		
Charges & Taxes	Country United Kingdom Issuing Bank			United Kingdom		
SWIFT Messages	Issuing Bank CITIGB2LRRR Address CITIBANK					
Advice	IRELAND CITIGB2LRRR					
Loans	Customer Reference Number NONE Bank Reference Number					
Assignment	ref					
	Product Details Payment Type			Direct Dispatch		
	USANCE Product			No Document Attached		
	OUTGOING DOCUMENTARY U UNDER LC ON DISCOUNT Base Date Description	JSANCE BILLS		Yes Tenor 295		
	Base Date Description After date of Bill Of Exchange Maturity Date 2/24/22			295 Base Date 5/5/21		
	Bill Amount USD 89,000.00			Bill Lodgement Sequence No 2		
	Local currency equivalent GBP 35	600.00				
	Place of Taking in Charge/ Dispat	ch from		Place of Final Destination/ F	or Transportation to	
	dfdf Port of Loading/ Airport of Depai Goods	ture		fdfdfdf Port of Discharge/ Airport of	Destination	
	Goods	De	scription of Goods	Uni	its	Price Per Unit
	1 CILLAFABRIC	CIL	LAFABRIC			
	Documents					
	Document Name	Original (First Mail)	Copies (First Mail)	Original (Second Mail)	Copies (Second Mail)	View Clause
	Air Way Documents	4/4	3	0/0	0	View Clause
	Insurance Documents	6/9	2	0/0	0	View Clause
	Invoice Documents	0/0	0	0/0	0	View Clause
	Sea Way Documents	0/0	0	0/0	0	View Clause
	Other Docs	0/0	0	0/0	0	View Clause
	Page 1 of 1 (1-5 of Incoterms Instruction	5 items) < ∢ [1 → >			
	Special Instructions					
	Discount					
	Operation Type DISCOUNT Interest Rate 4			Financing Amount USD 77,000.00 Interest Amount USD 256.67		
	Forex Deals					
	Forex Reference Number \$	Expiry Date 🗘	Exchange Rate 🗘	Sell Amount 🗘	Buy Amount 💲	Linked Amount
	PK2FXF1200766008	7/16/21	1.33	USD 0.00	GBP 100,980.00	USD 100.00
	Total Selected Deals					Total Linked Amount USD 100.00
	Back Displayed Local currency an 	nount is indicative and a	actual amount may differ.			



Field Name	Description
Party ID	The party ID of customer which is sending Export Bill.
Branch	The bank branch where your Export Bill was raised and LC was created.
Bill Number	Displays the bill number of the LC.
Linked to LC	Displays the reference number of the LC.
Outstanding Amount	The outstanding amount of the Import Bill.
Maturity Date	The maturity date of the Import Bill.
Exporter & Importer Detai	ls
Exporter Name	The name of the Exporter of the Export Bill. He is the creator of Bill.
Address	The address of the Exporter of the Export Bill.
Country	The country of the Exporter of the Export Bill.
Customer Reference Number	The user provided customer reference number for the transaction.
Importer Name	The name of the Importer of Bill.
Address	The address of the Importer of the Export Bill.
Country	The country of the Importer of the Export Bill.
Bank Reference Number	The user provided bank reference number for the transaction.
Product Details	
Payment Type	The type of payment associated with the Bill. it can be: • Sight • Usance
Product	The product of the Export Bill.



Field Name	Description		
Base Date Description	This depicts the base code and its description. It describes wh the chosen base date for application is.		
Maturity Date	The tenor added to the base date, when the Bill ceases to exist.		
Bill Amount	The Bill amount with base currency in which Bill is originated.		
Direct Dispatch	Indicates whether the bills to be dispatched directly or not.		
Document Attached	It asks user if documents are a part of Bill. It can be: • Yes (Documentary) • No (Clean)		
Tenor	The tenor of the Bill.		
Base Date	The date to be considered as base date for Bill application.		
Bill Lodgement Sequence No	Indicates the sequence in which bill was lodged.		
Bill Amount Details			
Issuing Bank			
SWIFT Code	The SWIFT code of issuing Bank.		
Issuing Bank Name	The name of Bank who acts on behalf of Drawee.		
Address	The address of Issuing Bank.		
Country	The name of Issuing Bank's country.		
Bill Amount	The Bill amount with base currency in which Bill is originated.		
Goods & Shipment			
Shipment From	The place from where shipment will be done.		
Shipment To	The place of delivery of goods.		
Port of Loading	The place of dispatch or loading on board of the goods.		



Field Name	Description	
Port of Discharge	The port of discharge of goods.	
Goods	The types of good which are sent and whose Bill are getting linked.	
Goods		
Section to add or remo	ve the goods for shipment.	
Goods	The type of good being shipped has to be chosen.	
Description of Goods	The description of goods.	
Units	The number of units of the goods	
Price Per Unit	The price per unit of the goods.	
Documents		
Document Name	Displays the lists of all the documents required to be represented.	
Original (First Mail)	Displays the number "n" out of "m" original documents of the first mail that will be provided to bank.	
Copies (First Mail)	Displays the number of copies of the first mail, that will be submitted as a set of documents for Bill.	
Original (Second Mail)	Displays the number "n" out of "m" original documents of the second mail that will be provided to bank.	
Copies (Second Mail)	Displays the number of copies of the first mail, that will be submitted as a set of documents for Bill.	
Clause	Displays the default description of clauses, however user can modify the same.	
Incoterm	Displays the INCO terms for the Bill application.	
Instructions		
Special Instructions	Any instructions provided to bank for creation of bills is mentioned here.	
Discount		
Operation Type	Indicates the operation type required in the contract.	



Field Name	Description
Financing Amount	Displays the financing amount
Profit Rate	The profit rate.
Profit Amount	Displays the Profit Amount applicable.
Forex Deals	
Forex Reference Num	ber The deal reference number of the forex deal.
Expiry Date	The expiry date of the bill.
Exchange Rate	The exchange rate for the bill.
Sell Amount	The selling amount of the deal.
Buy Amount	The buying amount of the deal.
Linked Amount	The linked amount of the forex deal.
Total Selected Deals	Displays the total selected deals.
Total Linked Amount	Displays the total Linked Amount.

10. Click ⁸ more options icon and then:

- Modify Bills to modify the bills The Modify Islamic Bills screen appears.
- Initiate Tracers to imitate the tracer. The Tracers screen appears.

16.2 **Discrepancies**

Displays the list of the list of identified discrepancies. It is applicable only if it is linked to an Islamic LC.

11. Click **Discrepancies** tab.

The **Discrepancies** tab appears in the **View Export Bills Under LC – Islamic** screen. OR Click **Back**. The **View Export Bills Under LC – Islamic** screen appears. OR Click **Cancel** to cancel the transaction.



futura bank Search		Q			Q Welcon Last login	ne, OBDX maker 🗸 122 Feb 11:04 AM
View Export Bill Under GOODCARE PLC ***044	er LC-Islamic				Modify Bills	
Bill Number PK2EBUC211252502	Linked PK2EL	I to LC LIC21125A669 ACTIVE	Outstanding a GBP1,100.00		Maturity Date 27 May 2021	
View Bill Details	Received Date	Description	Status 🗸	Resolved Date	Approved Date	
Discrepancies	22 Mar 2019	GATEDIS1	Unresolved			
Attached Documents	Cancel Back					
	① Displayed Local cut	rrency amount is indicative a	nd actual amount may diff	er.		
SWIFT Messages						
Advice						
Assignment						

View Export Bills Under LC – Islamic – Discrepancies tab

Field Description

Field Name	Description
Received Date	Displays the date on which the discrepancy has been identified and received by the host.
Description	Displays the description of discrepancy in the Bill.
Status	Displays the whether the discrepancy is resolved or not as on date.
Resolved Date	Displays the resolved date if the discrepancy is resolved.
Approved Date	Displays the approved date of the discrepancy.

16.3 Attached Documents

This tab displays the list of all documents uploaded by user. It allows the user to download the attachments done under the selected Islamic Export LC.

12. Click Attached Documents tab to view the attached documents.

OR Click **Back**. The **View Export Bills Under LC – Islamic** screen appears. OR Click **Cancel** to cancel the transaction. The **Dashboard** appears.



Attached Documents

					View	er 🝷 ATM & Branch Lo	ocator English -
\Xi 🕼 futura bank			Sea	rch	Q. 48	Welcome, Obdx ch Last login 8/26/22, 11:50 A	
View Import Bill SHIVA CORP ***153	Jnder LC-Isla	imic			÷		
Bill Number PK1IUIB211250505	WE	Linked to LC PK1ILIN211252505	Outstanding GBP 10,000			rity Date /4/21	
View Bill Details Discrepancies	Attached Do	ocuments	Document Category	Document Type	Remarks		
Attached Documents	1 New	3.IPM_****13	IDPROOF	IDPROOF	Adhar card	ŵ	
Charges & Taxes SWIFT Messages Advice	Settle	Back	ported file types: .JPEG, .PNG, .DOC, .PDF, s indicative and actual amount may c		ded at a time.		
Finances							
		Copyright @ 2006, 2020, Oracle	and/or its affiliates. All rights reserved. Seco	urityInformation Terms and Conditions	s		

Field Description

Field Name	Description
Sr No	The serial number of the attached document record.
Document ID	Displays the unique identification number for the attached document. Displays the link to download the attached document.
Document Category	Displays the category of the document uploaded.
Document Type	Displays the type of the document uploaded.
Remarks	Displays the notes added, if any, for attaching the document.
Action	Action to be taken that is delete the attached document.

 Click the required link in the Document ID column to download the attached document. OR Click Attach More Documents link to attach more document. The Attach Document overlay screen appears OR

Click to delete the attached document record.

14. Click **Settle** to settle the bill. OR

Click **Back** to navigate to the previous screen.



16.4 Charges & Taxes

This tab lists charges, Commission and Taxes against bill.

15. Click Charges & Taxes tab.

The Charges & Taxes tab appears in the View Export Bills Under LC – Islamic screen. OR Click Back. The View Export Bills Under LC – Islamic screen appears. OR

Click Cancel to cancel the transaction.

Charges & Taxes

	Sear Outstanding A OUtstanding A	Amount	Welcome, Obdx checkr Last tegen 1/24/22, 433 PM
NATIONAL FREIGHT CORP ***153 Bill Number Linked to LC			
			5/5/21
View Bill Details Charges & Taxes Discrepancies Charges			
Attached Documents Account No Description	on of Charges Amount	Split Amount Borne by You S	Split Amount Borne by Other Party
Charges & Taxes Total Charges SWIFT Messages Taxes	GBP 250.00		
	scription of Taxes Value	Date Amount	Equivalent Amount
Finances No data to display.			
Back ① Displayed Local currency amo	unt is indicative and actual amount may differ	r.	

Field Name	Description
Charges	
Account No.	Debit account number of the applicant.
Description of Charges	Displays the description charges applicable.
Amount	Displays the amount of charges.
Split Amount Borne by You	Displays the split charge amount which is to be paid by you.



Field Name	Description
Split Amount Borne by Other Party	Displays the split charge amount which is to be paid by other party.
Total Charges	Displays the total amount of charges.
Taxes	
Account No.	Debit account number of the applicant.
Description of Taxes	Displays the description of taxes applicable.
Value Date	Displays the value date of the taxes.
Amount	Displays the amount of taxes.
Equivalent Amount	t Displays the equivalent tax amount.
Total Taxes	Displays the total amount of tax.

Note: If there is a Relationship pricing maintained for the customer, the same would be reflected in the charges instead of the standard pricing.

16.5 SWIFT Messages

These lists and displays list of all SWIFT messages between both the parties.

16. Click SWIFT Messages tab. The SWIFT Messages tab appears in the View Export Bills Under LC – Islamic screen. OR Click Back. The View Export Bill screen appears. OR Click Cancel to cancel the transaction.



View Bill Details Discrepancies Attached Documents Page Chargos & Taxes Back EMET: Marcanae	Linked to LC PK2ELIC21125A669 active Messages sage ID Date 020102576712 16 Mar 2020	Outstanc GBP1,101 Description Amendment of	ling Amount 3.00	Message Type	Modify Bills Maturity Date 27 May 2021 Action	
PK2EBUC211252502 ACTVC View Bill Details Discrepancies Attached Documents Chargos & Taxes Back EMIET Intercents Back	PK2ELIC21125A669 ACTIVE Messages sage ID Date	GBP1,10	0.00	Message Type	27 May 2021	
View Bill Details Discrepancies Attached Documents Page Charges & Taxes Back SMET: Marcanee	sage ID Date		Sending/Receiving Bank	Message Type	Action	
Discrepancies 2342 Attached Documents Page Charges & Taxes Back SUBET Morecape	-		Sending/Receiving Bank	Message Type	Action	
Charges & Taxes Back SMIET More apor		Instructions Advice	CITIBANK ENGLAND	799	Download	
SWIET Mossages	1 of 1 (1 of 1 items) K < 1	к к				
① Display	ed Local currency amount is indicative a	and actual amount may	differ.			
Advice Finances						
Assignment						

View Export Bills Under LC – Islamic – SWIFT Messages tab

Field Description

Field Name	Description
Message ID	Unique identification number for the message.
Date	Date of sending advice.
Description	The SWIFT message detailed description.
Sending/Receiving Bank	This displays the name of bank who has sent/received the message
Message Type	This shows the type of message sent/received such as MT 740etc
Action	The action to be taken that is to download the SWIFT details.

17. Click on the desired Message ID to view the respective SWIFT details. The SWIFT detail appears in popup window along with the event date and description.

18. Click the **Download** link against the advice to download the advice in selected format like PDF or CSV formats, if required.



16.5.1 SWIFT Messages Details

≡ @futura bank	-		Viewer 🗸	ATM/Branch Welcome, corp Last login 24 No	
View Export Bill Und	er LC				Settle B
Bill Number 000EUUD200761002 Active View Bill Details Discrepancies	SWIFT Messa Message ID	View Swift Message X X View Swift Message A X X X X X X X X X X X X X X X X X X	Maturity Date 15 Apr 2020		
Charges, Commissions & 1	234203010		Downloa	ad	
SWIFT Messages Advice	Page 1 of	1 (1 of 1 items) κ < 1 → x			

Field Description

Field Name	Description	
Event Date	Displays the event date.	
Event Description	Displays the description of the event.	
Description	The details of the SWIFT message.	
a. Click 🔀 to close the window.		

Note: Only SWIFT messages in which ACK has been received by bank is being displayed.

16.6 Advices

This tab denotes all the Advices being exchanged. It allows the user to view and download the advices generated for the selected Export Bill.

19. Click **Advices** tab. The summary of all the Advices being exchanged.

OR Click **Back**. The **View Export Bills Under LC – Islamic** screen appears. OR Click **Cancel** to cancel the transaction.



E futura bank Search	Q			Welcome, 0 Last login 22 Fe	OBDX maker 🧹
View Export Bill Und GOODCARE PLC ***044	ler LC-Islamic			Modify Bills	
Bill Number PK2EBUC211252502	Linked to LC PK2ELIC21125A669 ACTIVE	Outstanding Amount GBP1,100,00		Maturity Date 27 May 2021	
View Bill Details	Advice				
Discrepancies	Message ID Date	Description	Event Description	Action	
Attached Documents	2552062054149526	Debit Advice	Initiation of a BC Contract	Download	
Charges & Taxes	Page 1 of 1 (1 of 1 items) K < 1 > X				
SWIFT Messages	Back				
Advice	Displayed Local currency amount is indicative and actual amount may differ.				
Finances					
Assignment					
	Copyright © 2006, 2020, Oracle and/or its affi				

View Export Bills Under LC – Islamic – Advices

Field Description

Field Name	Description	
Message ID	Unique identification number for the message.	
Date	Date of sending advice.	
Description	The detail description of advice.	
Event Date	Displays the event date.	
Action	The action to be taken that is to download the SWIFT details.	

20. Click on the desired Message ID to view the respective advice details. The advice detail appears in popup window along with the event date and description.

21. Click the **Download** link against the advice to download the advice in selected format like PDF or CSV formats, if required.



16.6.1 Advice Details

≡ li∳futura bank			Q, P	2 Welcome, corp checker V Last login 24 Nov 10:47 AM
View Export Bill Und DEV Org ***165	er LC			Settle Bill
Bill Number 000EUUD200763502 ACTIVE View Bill Details	Advice	View Advice X Event Date 01 Jan 2014 Event Description Liquidation of a BC Contract DEBIT ADVICE		Maturity Date 15 Apr 2020
Discrepancies	Message ID	HAVE EXECUTED THE FOLLOWING TRANSACTION ON YOUR BEHALF VALUE DATE CCY MOUNT VALUE-DATE CCY SETTLEMENT-AMT AMOUNTINWORDS - A/C NO. GRP BILL LUQIDATION CHARGES GRP 100.00 DEBITED AMOUNT : GBP	m	Action
Charges, Commissions & 1 SWIFT Messages Advice	255206205 Page 1 o	100.00 FOR BRANCHNAME AUTHORIZED SIGNATORY If 1 (1 of 1 items) κ < 1 > ×	Contract	Download

Field Description

Field Name	Description
Event Date	Displays the event date.
Event Description	Displays the description of the event.
Description	The details of the advice.

d. Click \times to close the window.

16.7 Finances

This denotes all the linked finances account with the corresponding Finance amount.

 Click Finances tab. The summary of all the linked finances account along with the amount appears. OR

OR Click **Back**. The **View Export Bills Under LC – Islamic** screen appears. OR Click **Cancel** to cancel the transaction. The **Dashboard** appears.



English ↓ Welcome, OBDX maker ↓ Last login 22 Feb 11:04 AM = log futura bank search ... Q Finances View Export Bill Under LC-Islamic GOODCARE PLC | ***044 Modify Bills Bill Number Linked to LC Outstanding Amount Maturity Date PK2EBUC211252502 PK2ELIC21125A669 GBP1,100.00 27 May 2021 View Bill Details Finances Loan Account No Discrepancies Loan Amount xxxxxxxxxxxx0022 GBP42,500.00 Attached Documents Back Charges & Taxes ① Displayed Local currency amount is indicative and actual amount may differ. SWIFT Messages Advice Finances Copyright © 2006, 2020, Oracle and/or its affiliates. All rights reserved. |SecurityInformation|Terms and Conditions

View Export Bills Under LC – Islamic - Finances

Field Description

Field Name	Description
Finance Account No.	The linked finances account.
Finance Amount	The finance amount of the linked finance account.

16.8 Assignment tab

This tab includes the assignee information. This will come as maintained in the parent LC.



Assignment tab

			Viewer V ATM & Branch Locator English V
= futura bank search	Q		Last login 21 Feb 10:59 PM
Finances			
View Export Bill Und GOODCARE PLC ***044	ler LC-Islamic		Modify Bills
Bill Number PK2EBUC211252502	Linked to LC PK2ELIC21125A669 ACTIVE	Outstanding Amount GBP1,100.00	Maturity Date 27 May 2021
View Bill Details	Assignee Name 🗸	Account Number 🗸	Amount 🗸
Discrepancies Attached Documents	Trade Indiv 1	xxxxxxxxxxx1015	GBP33.00
Charges & Taxes	Page 1 of 1 (1 of 1 items) K	4 1 3	
SWIFT Messages	Back ① Displayed Local currency amount is indicative and	d actual amount may differ.	
Finances			
Assignment			
			8
	Copyright © 2006, 2020, Oracle and/or its affili	ates. All rights reserved. SecurityInformation Terms ar	nd Conditions

Field Description

Field Name	Description
Assignee Name	The name of assignee.
Account Number	The account number of the assignee.
Amount	The assignee amount.

FAQs

1. Where can I see if my Bill is linked to any LC?

On the top of the view screen, the linked LC number is provided. In case user wants to view more about LC, view LC module can be used.

2. Why is approved date blank in discrepancies?

In cases where approvals for discrepancies are yet to be received, they remain blank.

<u>Home</u>



17. View Import Collection - Islamic

Using this option, you can view the details of existing Islamic Import Collection in the application. You can search the required Islamic Import Collection using different search criteria and download the Import Collection list in different file formats.

Note: Whenever the API services are called by the OBDX, then OBTF pass only those incoming and outgoing SWIFT messages details that are flagged as External by the bank in the "Trade Finance Message Type Maintenance" screen.

Pre-Requisites

- User must have a valid corporate party Id and login credentials in place
- At least a single Import Collection should exist for the party ID and party must having view rights for it

Workflow



How to reach here:

Dashboard > Toggle menu > Trade Finance > Collection > Import Collection > View Import Collection - Islamic

To view Islamic Import Collection:

1. The View Import Collection - Islamic screen appears.

2. Click \checkmark to filter based on the filter criteria. The Filter overlay screen appears.



View Import Collection - Islamic

🗧 👕 Futura Bank	Q	What would you	like to do today?		Filters	;
↑ View Import Collection-Islamic					Collection Reference Number	
					Status	•
Related Party			→		Drawer	
13 Record(s)		8			Currency 🗸 Collection Amou	Int Fron Collection Amount To
Collection Reference \Diamond Number	Drawee 🗘	Customer Reference Number	Drawer 🗘	Released Against 💲	Issue Date From	Issue Date To
PK2IINA221103006	GOODCARE PLC		MARKS AND SPENCER	INCOMING USANCE BILLS	[
PK2IINA221103006 PK2IINA221103007	GOODCARE PLC		MARKS AND SPENCER	INCOMING USANCE BILLS	Customer Reference Number	
						here to help if you

Field Name	Description The Import Collection reference number.		
Collection Reference Number			
Status	The current status of the Collection.		
	The options are:		
	Active		
	Hold		
	Cancelled		
	Liquidated		
	Closed		
	Reversed		
Drawer	The name of the drawer under the Collection.		
Currency	The name of the currency under the Collection.		
Collection Amount From	The start of the Collection amount range used for searching th Collection.		
Collection Amount To	The end of the Collection amount range used for searching the Collection.		



Field Name	Description
Collection Date From	The start date of the Collection date range used for searching the Collection.
Collection Date To	The end date of the Collection date range used for searching the Collection.
Customer Reference Number	The option to search import Collection via customer reference number.

- 3. Enter the filter criteria.
- 4. Click Apply. The View Import Collection screen appears with the search results. OR Click Clear to reset the search criteria. OR Click Cancel to cancel the transaction. The Dashboard appears.

View Import Collection – Search Result

📮 Futura Bank	Q	What would you	like to do today?				Û@
↑ View Import	Collection	-Islamic					
						A 1/1/1	
Related Party			→				
174 Record(s)					▼ Filters	lownload 🔻	III Manage Colur
Filter		8					
Collection Reference Number	Drawee 🗘	Customer Reference ≎ Number	Drawer 🗘	Released Against 🗘			Tr Di
PK2FOP2221101008	GOODCARE PLC	1	MARKS AND SPENCER	COLLECTIONS TO COACCI	EPTANCE		4
PK2ISNC221106554	GOODCARE PLC		MARKS AND SPENCER	INCOMING DOCUMENTAR	Y SIGHT BILLS NOT UN	NDER LC ON CO	LLECTION 4
PK2ISNC221106581	GOODCARE PLC		MARKS AND SPENCER	INCOMING DOCUMENTAI	RY SIGHT BILLS NOT U	NDER LC ON CO	OLLECTION 4
PK2ISNC221106582	GOODCARE PLC		MARKS AND SPENCER	INCOMING DOCUMENTAI	RY SIGHT BILLS NOT UI	NDER LC ON CO	OLLECTION 4
PK2ISNC221106595	GOODCARE PLC		MARKS AND SPENCER	INCOMING DOCUMENTA	RY SIGHT BILLS NOT U	NDER LC ON CO	OLLECTION 4
PK2ISNC221106599	GOODCARE PLC		MARKS AND SPENCER	INCOMING DOCUMENTAI	RY SIGHT BILLS NOT U	NDER LC ON CO	OLLECTION 4
PK2ISNC221106600	GOODCARE PLC		MARKS AND SPENCER	INCOMING DOCUMENTAI	RY SIGHT BILLS NOT U	NDER LC ON CO	OLLECTION 4
PK2ISNC221106606	GOODCARE PLC		MARKS AND SPENCER	INCOMING DOCUMENTA	RY SIGHT BILLS NOT U	NDER LC ON CO	OLLECTION 4
PK2ISNC221106616	GOODCARE PLC		MARKS AND SPENCER	INCOMING DOCUMENTA	RY SIGHT BILLS NOT U	NDER LC ON CO	OLLECTION 4
PK2FOP2221101007	GOODCARE PLC	1	MARKS AND SPENCER	COLLECTIONS TO COACC	EPTANCE		4
					Total Equivalent O	utstanding Am	ount GBP 101,21
① All authorized and on	hold transactions ar	e listed here. Oth	ers will be listed once approve	d. Please contact the bank for	details.	Hey, I am here need it!	to help if you



Field Description

Field Name	Description
Collection Reference Number	The Collection reference number.
Number	Displays the link to view the Import Collection details.
Customer Reference Number	The user provided customer reference number for the transaction.
Drawer	The name of the drawer of the Import Collection.
Drawee	The name of the drawee of the Import Collection.
Release Against	The product name of the Import Collection.
Transaction Date	The transaction date of the Import Collection.
Status	The status of the Import Collection.
Collection Amount	The Import Collection amount.
Equivalent Collection Amount	The equivalent Import Collection amount.
Outstanding Amount	The outstanding Import Collection amount.
Outstanding Equivalent Amount	The equivalent outstanding import Collection amount.
Total Equivalent Outstanding Amount	Displays the total outstanding equivalent amount in local currency.

- Click the required link in the Collection Reference Number column. The View Import Collection screen appears with the details of the selected Import Collection. By default, the View Collection Details– General Collection Details tab appears.
- 6. Click the **Download** icon to download the Import Collection details list. You can download the list in PDF or CSV formats.
- 7. Click on the Manage Column icon to setup a column preferences by rearranging or removing columns.

Note: If there is a Relationship pricing maintained for the customer, the same would be reflected in the charges instead of the standard pricing.

17.1 View Collection Details

8. Click View Collection Details tab. OR

Click **Back** to navigate back to previous screen.





View Collection Details

😑 頥 Futura Bank	Q What would you like to	do today?		
PHIL HAMPTON ***153				
View Import collection-Islamic PHIL HAMPTON ***153	01258:82210	111753555741	A 177 STATES	Mi2252555163
				•
Collection Number PK1IINA211254002				
View Collection Details	Drawer & Drawee Details			
Attached Documents	Drawer Name PHIL HAMPTON Address		Drawee Name NATIONAL FREIGHT CORP Address	
Charges & Taxes	PKBANK21XXX Country United Kingdom		PKBANK71XXX Country United Kingdom	
SWIFT Messages	Application Date 5/5/21		Bank Reference Number	
Advice	Customer Reference Number NNNN			
Finances	Product Details		Direct Dispatch	
	Payment Type USANCE Product		No Document Attached	
	INCOMING USANCE BILLS N UNDER LC ACCEPTANCE	IOT	Yes	
	Avalization/Co-Acceptance Required No	uested	Avalized/Co-Accepted No	
	Base Date Description Maturity Date		Tenor 30 Base Date	
	6/4/21 Collection Amount Details		5/5/21	
	Remitting Bank		Collection Amount	
	Address		GBP 1,000.00	
	Goods & Shipment	ntch from	Place of Final Destination/ For Tran	mantation to
	Place of Taking in Charge/ Dispa Port of Loading/ Airport of Depa Goods	arture	Port of Discharge/ Airport of Destin	ation
	Goods	Description of Goods	Units	Price Per Unit
	KOLENGCIAIK	view		
	Documents			
		0		
	Air Way Documents	0		0
	Incoterms Discount			
	Operation Type			
	Acceptance			
	This application is not eligibl bank for further details.	le for discounting, please cont	act	
	Instruction			
	Instruction Special Instructions Forex Deals			
	Special Instructions			
	Special Instructions Forex Deals Forex Deals	deals attached with this contr	act	
	Special Instructions Forex Deals Forex Deals	deals attached with this contri	act	
	Special Instructions Forex Deals Forex Deals Currently, there are no forex Back	deals attached with this contr cy amount is indicative and ac		



Field Name	Description
Collection Number	The Import Collection number.
Outstanding Amount	The outstanding amount of the import collection.
Maturity Date	The maturity date of the import collection.
Drawer and Drawee Detai	ls
Drawer Name	The name of the drawer of the Import Collection. He is the one who uploads Collection.
Address	The address of the drawer of the Import Collection.
Country	The country of the drawer of the Import Collection.
Customer Reference Number	The user provided customer reference number for the transaction.
Drawee Details	
Drawee Name	The name of person who is receiving Collection to be settled.
Address	The address of the drawee of the Import Collection.
Country	The country of the drawee of the Import Collection.
Bank Reference Number	The user provided bank reference number for the transaction.
Product Details	
Payment Type	 The type of payment associated with the Collection. it can be: Sight Usance
Direct Dispatch	Indicates whether the bills to be dispatched directly or not.
Document Attached	It asks user if any documents a part of Collection. It can be: • Yes (Documentary) • No (Clean)



Field Name	Description
Avalization/Co acceptance Requested	Indicates whether bill is to be avalized or not.
Avalized/Co-Accepted	Indicates whether bill is availized/Co-accepted by Collecting Bank.
Product	The product of the Import Collection.
Tenor	The tenor of the Collection.
Base Date Description	It is the description of the chosen base date.
Base Date	The date to be considered as base date for Collection application.
	It is number of days for the tenor from the base date.
Maturity Date	The maturity date of the Import Collection.
Collection Amount Details	
Remitting Bank	The name of the remitting bank of the Import Collection.
Address	The address of the remitting bank of the Import Collection.
Country	The country of the remitting bank of the Import Collection.
Collection Amount	Displays the amount of the Import Collection.
Outstanding Amount	The outstanding amount of the Import Collection.
Settlement Date	The settlement date of the Import Collection.
Acceptance Date	The acceptance date of the Import Collection.
Goods & Shipment	
Place of Taking in Charge/ Dispatch From	The Place of Receipt from where shipment will be done.
Place of Final Destination/ For Transportation to	The place of delivery of goods.
Port of Loading/ Airport of Departure	The place of dispatch of the goods or loading on board.



Field Name	Description
Port of Discharge/ Airport of Destination	The port of discharge.
Goods	The type of Good which is sent and whose Collection is getting linked.
Goods	
Section to view the goods	for shipment.
Goods	The type of good being shipped has to be chosen.
Description of Goods	The description of goods.
Units	The number of units of the goods.
Price Per Unit	The price per unit of the goods.
Documents	
Document Name	Displays the lists of all the documents required to be represented.
Original (First Mail)	Displays the number "n" out of "m" original documents of the first mail that will be provided to bank.
Copies (First Mail)	Displays the number of copies of the first mail, that will be submitted as a set of documents.
Original (Second Mail)	Displays the number "n" out of "m" original documents of the second mail that will be provided to bank.
Copies (Second Mail)	Displays the number of copies of the first mail, that will be submitted as a set of documents.
View Clause	Click the link to view the he clause maintained in the bank application for each of the document. \This link is enabled if the clause is already maintained in the system.
Incoterm	Displays the INCO terms for the application
Discount	
Operation Type	Indicates the operation type required in the contract.
Financing Amount	The financing amount.



Field Name	Description
Profit Rate	The slider to increase or decrease profit rate. This field appears, if the operation type is "Discount".
Profit Amount	Displays the applicable profit amount.
Instructions Any instructions provided to	bank for creation of Collection is mentioned here.
Special Instructions	Any instructions provided to bank for creation of Collection is mentioned here.
Forex Deal	
Forex Reference Number	The deal reference number of the forex deal.
Expiry Date	The expiry date of the bill.
Exchange Rate	The exchange rate for the forex deal.
Sell Amount	The selling amount of the deal.
Buy Amount	The buying amount of the deal.
Linked Amount	The amount to be linked in the forex deal.
Total Selected Deals	Displays the total selected deals.
Total Linked Amount	Displays the total Linked Amount.

- 9. Click ⁸ more options icon and then:
 - Modify Collection to modify the bills The Modify Islamic Collection screen appears.
 - Initiate Tracers to imitate the tracer. The Tracers screen appears.

17.2 Attached Documents

This tab displays the list of all documents uploaded by user. It allows the user to download the attachments done under the selected Islamic Export LC.

10. Click **Attached Documents** tab to view the attached documents. OR

Click **Back** to navigate back to previous screen.



Attached Documents

							Viewer N	✓ ATM & Branch Lo	ocator	English 🗸
= 🏚 futura bank Search			Q,				4	Welcome, OBDX ma Last login 22 Feb 12:02 PM	^{iker} ∨	
View Import collec		mic								
Collection Number		Outstanding An	nount	Maturity Date						
PK2IINC21125ACQD	Æ	GBP5,000.00		25 May 2021						
	Atta	ched Documents								
View Collection Details	Sr No	Document Id	Document Category	Document Type	Remarks	Action				
Attached Documents	1 New	7804	DOCUMENT1	Bill_of_lading		Î				
Charges & Taxes	Back									
SWIFT Messages	① Displa	ved Local currency am	ount is indicative and actua	amount may differ.						
Advice										
Finances										
	Cop	oyright © 2006, 2020,	Oracle and/or its affiliates. /	All rights reserved. Securi	ityInformation Terr	ns and Conditions				

Field Description

Field Name	Description
Sr No	The serial number of the attached document record.
Document ID	Displays the unique identification number for the attached document. Displays the link to download the attached document.
Document Category	Displays the category of the document uploaded.
Document Type	Displays the type of the document uploaded.
Remarks	Displays the notes added, if any, for attaching the document.
Action	Action to be taken that is delete the attached document.

 Click the required link in the Document ID column to download the attached document. OR Click Attach More Documents link to attach more document. The Attach Document overlay

screen appears OR

Click to delete the attached document record.

17.3 Charges & Taxes

This tab lists charges and Taxes against bill.

 Click Charges & Taxes tab. The charges and taxes in the View Import Collection -Islamic screen. OR Click Back.



The View Import Collection - Islamic screen appears.

Charges & Taxes

🗄 🕼 futura bank		Search	Q 400 (Welcome, Obdx checkr Last login 8/29/22, 6:23 PM
View Import collecti MARKS AND SPENCER ***04			Initiat	te Tracer
Collection Number PK2IINC211252002	Outstanding Amount GBP 6,000.00	Maturity Date 5/17/21		
View Collection Details	Charges & Taxes			
Attached Documents	Charges			
Charges & Taxes	Account No Description of Charges	Amount Split Amount Borne by You	Split Amour	nt Borne by Other Party
SWIFT Messages	Total Charges	GBP 50.00		
Advice	Taxes			
Finances	Account No Description of Taxes	Value Date	Amount	Equivalent Amount
	xxxxxxxxxxxxx0017 LQTAX	5/5/21	GBP 2.50	GBP 2.50
	Total Taxes		GBP 2.50	
	Back			
	$\oplus\;$ Displayed Local currency amount is indicative an	id actual amount may differ.		

Field Name	Description
Charges	
Account No.	Debit account number of the applicant.
Description of Charges	Displays the description charges applicable.
Amount	Displays the amount of charges.
Split Amount Borne by You	Displays the split charge amount which is to be paid by you.
Split Amount Borne by Other Party	Displays the split charge amount which is to be paid by other party.
Total Charges	Displays the total charge amount.
Taxes	
Account No.	Debit account number of the applicant.



Field Name	Description
Description of Taxes	Displays the description charges applicable.
Value Date	Displays the value date of the taxes.
Amount	Displays the amount of taxes.
Equivalent Amoun	t Displays the equivalent amount of taxes.

Note: If there is a Relationship pricing maintained for the customer, the same would be reflected in the charges instead of the standard pricing.

17.4 SWIFT Messages

These lists and displays list of all SWIFT messages between both the parties.

13. Click SWIFT Messages tab. The SWIFT Messages tab appears in the View Import Collection screen. OR Click Back. The View Import Collection - Islamic screen appears. OR Click Cancel to cancel the transaction. The Dashboard appears.

View Import Collection - Islamic – SWIFT Messages tab

					Viewer `	✓ ATM & Branch Le	ocator	English \vee
futura bank Search	Q,				Φ	Welcome, OBDX ma Last login 22 Feb 12:02 PM	^{sker} ∨	
View Import collect MARKS AND SPENCER ***04								
Collection Number PK2IINC21125ACQD	Outstanding Amount GBP5,000.00	Maturit 25 May						
View Collection Details	SWIFT Messages							
Attached Documents	Message ID Date	Description	Event Description	Action				
Charges & Taxes	1432011320278972	Debit Advice	Initiation of a BC Contract	Download				
SWIFT Messages	1432011320292301 Page 1 of 1 (1-2 of 2 items) K	Debit Advice	Initiation of a BC Contract	Download				
Advice	Back							
Finances	① Displayed Local currency amount is indicat	tive and actual amount ma	ay differ.					
	Copyright © 2006, 2020, Oracle and/or i	ts affiliates. All rights rese	rved. SecurityInformation Terms	and Conditions				

Field Name	Description
Message ID	Unique identification number for the message.

Description
Date of sending advice.
The SWIFT message detailed description.
This displays the name of bank who has sent/received the message
This shows the type of message sent/received such as MT 740etc
The action to be taken that is to download the SWIFT details.

- 14. Click on the desired Message ID to view the respective SWIFT details. The SWIFT detail appears in popup window along with the event date and description.
- 15. Click the **Download** link against the SWIFT messages to download in selected format like PDF or CSV formats, if required.

17.4.1 SWIFT Messages Details

					Viewer \vee	ATM/Branch	English \vee
≡ @futura bank			Q		Welcome, A	cme Corporation Last login 24 Fe	Checker 🗸
View Import collectio	on-Islamic						
Collection Number		View Swift Message	×				
PK1YACR200111501	SWIFT M	View Switch Nessage Event Date 01 Jan 2014 Event Date Liquidation of a BC Contract Event Description Date: BRANCHAATE PAGE: PG CUSTOMER-NAME ADDRESS1 ADDRESS1 ADDRESS1 ADDRESS4 PAGE: PG CUSTOMER IN COUSTOMER ACCOUNT ACCOUNT OUR ADDRESS1 ADDRESS4 PAGE: PG CUSTOMER IN COUSTOMER ACCOUNT ACCOUNT OUR					
Charges & Taxes	Messa	ACTION ACCOUNT ACTIVITY OF A CONTRACTOR OF A CONTRACT ACCOUNT ACCOUNT ACTIVITY ACCOUNT ACTIVITY A		age T	ype	Action	
SWIFT Messages	PK1TF	AUDIT AUDOTATION CHARGES GBP 100.00 DEBITED AMOUNT : GBP 100.00 FOR BRANCHNAME AUTHORIZED SIGNATORY				Download	
Advice	Page 1						
		Copyright © 2006, 2020, Oracle and/or its affiliates. All rights reserved. Security Information Terms and Condition	ns				

Field Description

Field Name	Description
Event Date	Displays the event date.
Event Description	Displays the description of the event.
Description	The details of the SWIFT message.

e. Click \times to close the window.



Note: Only SWIFT messages in which ACK has been received by bank is being displayed.

17.5 Advice

This denotes all the Advices being exchanged.

 Click Advice tab. The summary of all the Advice being exchanged. OR Click Back. The View Import Collection – Islamic screen appears. OR

Click **Cancel** to cancel the transaction. The **Dashboard** appears.

View Import Collection - Islamic - Advice

View Import collect MARKS AND SPENCER ***04						
Collection Number PK2IINC21125ACQD	Outstanding Amount GBP5,000.00	Maturit 25 May				
View Collection Details	Advice					
Attached Documents	Message ID Date	Description	Event Description	Action		
Charges & Taxes	1432011320278972	Debit Advice	Initiation of a BC Contract	Download		
SWIFT Messages	1432011320292301 Page 1 of 1 (1-2 of 2 items)	Debit Advice	Initiation of a BC Contract	Download		
Advice	Back					
Finances	① Displayed Local currency amount is	indicative and actual amount may	/ differ.			

Field Description

Field Name	Description
Message ID	Unique identification number for the message.
Date	Date of sending advice.
Description	The detail description of advice.
Event Description	Displays the description of the event.
Action	The action to be taken that is to download the advice details.

17. Click on the desired Message ID to view the respective advice details. The advice detail appears in popup window along with the event date and description.



18. Click the **Download** link against the advice to download in selected format like PDF or CSV formats, if required.

17.5.1 Advice Details

		Viewer \checkmark ATM/Branch English \checkmark	UBS 14.3 AT3 Branch \vee
🗏 🕼 futura bank		ର୍ <mark>ଅ</mark> ର୍ଥ W	elcome, OBDX Checker V Last login 29 Apr 05:22 PM
View Import collection: PHIL HAMPTON 1 *** 153			
View Collection Details	Message ID	View Advice	
SWIFT Messages	1162031718522126	Event Date Booking Advice . Debit Advice	ce
Advice	Page 1 of 1 (1-1 of 1 item	: 000ELAC20076AFFN LC Contract Amount: 24354 We have debited your account as follows : Value Date : 16 MAR: 20 Account Debited : PK100001540018 Export Advice charges GBP 50.00 Total GBP 50.00 Yours faithfully	
	Back		
	Copyright © 2006, 2020), Oracle and/or its affiliates. All rights reserved. Security Information Terms and Conditions	

Field Description

Field Name	Description	
Event Date	Displays the event date.	
Event Description	Displays the description of the event.	
f. Click X to close the window.		

19. Click Back.
The View Import Collection screen appears.
OR
Click Cancel to cancel the transaction. The Dashboard appears.

17.6 Finances

This denotes all the linked finances account with the corresponding Finance amount.

 Click Finances tab. The summary of all the linked finances account along with the amount appears. OR

Click Back. The View Import Collection – Islamic screen appears.

OR

Click **Cancel** to cancel the transaction. The **Dashboard** appears.



View Import Collection – Islamic - Finances

				Viewer 🗸 ATM & Branch Locator	English 🗸
≡ @1	utura bank Search	Q		Q Welcome, OBDX maker V Last login 22 Feb 12:02 PM	
	View Import collect				
	Collection Number PK2IINC21125ACQD	Outstanding Amount GBP5,000.00	Maturity Date 25 May 2021		
	View Collection Details	Finances			
	Attached Documents	No	Loan Amount		
	Charges & Taxes	xxxxxxxxxxxxxxxxxxxxxxxxxxxxxxxxxxxxxx	GBP1,000.00		
	SWIFT Messages	Back			
	Advice	① Displayed Local currency amount is indicative a	and actual amount may differ.		
	Finances				
		Copyright © 2006, 2020, Oracle and/or its	affiliates. All rights reserved. SecurityInformatio	n Terms and Conditions	

Field Description

Field Name	Description
Finance Account No.	The linked finances account.
Finance Amount	The finance amount of the linked finance account.

<u>Home</u>



18. Settlement of Collection - Islamic

The user can settle either multiple collection from his account, with or without a forex deal, or apply for a finance to settle the collection.

Using this option, user can settle one or more collection in the application.

Pre-Requisites

- User must have a valid corporate party Id and login credentials in place
- At least a single Collection should exist for the party ID and party must having view rights for it

How to reach here:

Dashboard > Toggle menu > Trade Finance > Collection > Import Collection > Settlement of Collection – Islamic > Settlement of Islamic Collection

18.1 Single Collection Detailed Settlement Instruction

This facility allow the corporate users, to settle single Import Collection in detailed form, from the channel as per the Sharia laws.

To settle a single Bill:

1. Navigate to **Settlement of Islamic Collection** transaction, by default Single collection is selected.



futura bank		Search	Q. 400 (Welcome, Obdx checkr Last login 8/29/22, 6:45 PM
Settlement Of Islam	nic Collection			
Select the mode of settlement for y	your Collection.			
Single Collection Detailed settlement instruction	Multiple Collection Settle multiple Collection quickly			
⊘ Settlement Details	Settlement Details			
⊘ Forex Deals	Lookup Collection Reference No. PK2IINA211430001	Reset		
⊘ Charges and taxes				
⊘ Attachments	Collection Reference Number PK2IINA211430001	Maturity Date 6/7/21	Exporter Name MARKS AND SPENCER	
	Local Currency Value	Outstanding Collection Amount	Payment Type	
	GBP 6,153.85	USD 8,000.00	USANCE	
	Amount			
	GBP 100.00			
	Pay with collateral			
	View Collateral Details			
	Settlement Account			
	xxxxxxxxxxxx0017	•		
	Balance: GBP 999,999,999,945,365	i,100.00		
	Apply for Finances	weeker and initiate a finance, based on the available	le information. This request does not guarantee of	
	finance getting passed. Please cor	stact Bank for further details.		
	request to process and initiate a fi	lent is based on current date exchange rate and the nance, based on the available information. This rec urther details. A finance account for each collection	quest does not guarantee of finance getting	
	Next Cancel Ba	ick		
	Copyright © 2006, 2020, Oracle and	/or its affiliates. All rights reserved. SecurityInformatic	on Terms and Conditions	

Single Collection Detailed Settlement Instruction

Field Name	Description
Lookup Collection Reference No.	The option to select Collection reference number which user wants to settle, user can select from the list of Islamic Collections available for settlements.
Collection Reference Number	The export collection reference number.
Maturity Date	The maturity date of the export Collection.
Exporter Name	The name of Exporter party.
Local Currency Value	The Collection Transaction's value in local currency.
Outstanding Collection Amount	The outstanding amount for the settlement of Collection.



Field Name	Description
Payment Type	 The type of payment associated with the Collection. it can be: Sight Usance
Amount	The collection settlement amount.
Pay with Collateral	The user can select this option to settle the collection using Collaterals.
	Click the <u>View Collateral Details</u> link to view the collateral details.
Settlement Account	Current and Savings Account: The user can select the CASA account that he wishes to use for settlement of bill.
	Note : The balance in CASA account should be equal or more than the equivalent amount of bill in bill's currency, which is being settled, in case of single bill being liquidated.
Apply for Finances	Option to select Finances account.
	The user can select this option to apply for a finance directly from the page. Bank would be informed that the corporate user is looking for a finance.
Action	The action to view the collateral details (in case the user selects 'Collateral' option), select the CASA account which user wishes to use for settlement (in case user selects 'Current and Savings' option), view the linked finance details settlement (in case user selects Finance' option .
	The available balance in the casa account is also displayed so that he can take an informed decision.
Special Instructions	The special instructions that is to be passed to the bank.

2. Select the Single Bill Detailed settlement instruction tab.

 From the Lookup Collection Reference No. list, select the appropriate Islamic Collections reference number. OR

Click the **Advanced Lookup** link. The Advanced Lookup overlay screen appears.



Advanced Lookup

Filter						×
Collection Reference Number						
Drawee GOODCARE PLC × Drawer						
Collection Amount Range GBP	√ 100		1000			
Collection Date Range 05 May 2021		21 Feb 2022				
Apply Cancel	Clear					
Collection Reference . Number	∨ Drawer ∨	Drawee 🗸	Release Against 🗸	Transaction \checkmark Status \checkmark Date	Collection ~	Equivalent Collection Amount ~
PK2IILC211255501	MARKS AND SPENCER	GOODCARE PLC	INCOMING SIGHT BILLS NOT UNDER LC COLLECTION	05 May 2021	GBP1,000.00	GBP1,000.00
PK2IINC21125A7BX	MARKS AND SPENCER	GOODCARE PLC	INCOMING SIGHT BILLS NOT UNDER LC COLLECTION	05 May 2021	GBP1,000.00	GBP1,000.00
PK2IILC211255502	MARKS AND SPENCER	GOODCARE PLC	INCOMING SIGHT BILLS NOT UNDER LC COLLECTION	05 May 2021	GBP1,000.00	GBP1,000.00
Page 1 of 1	(1-3 of 3 items)	k ← 1 → ⊃				

Field Name	Description
Collection Reference Number	The collection reference number.
Drawee	The name of drawee party.
Drawer	The name of Drawer party.
Collection Amount Range	The Bill amount range.
Currency	The currency of the collection.
Collection Date Range	The collection start date and end date.
List of Collection	
Collection Reference Number	The collection reference number.
Drawee	The name of drawee party.
Drawer	The name of Drawer party.
Release Against	The LC against which the collection is released.



Field Name	Description
Transaction Date	The date of the transaction.
Status	The status of the bill.
Collection Amount	The collection amount.
Equivalent Collection Amount	The equivalent collection amount.

- 4. Enter the filter criteria to search the collection.
- 5. Click **Apply**. The **Advanced Lookup** screen appears with the search results. OR

Click **Cancel** to cancel the transaction. OR

Click **Clear** to clear the filter criteria.

- 6. Click on the desired Collection Reference Number link.
- Click Verify. The parent Export LC details appear. OR Click Reset to clear the search.
- 8. In the **Amount** field, enter the bill settlement amount.
- 9. Select this Pay With Collaterals option to settle the collection using collaterals.
 - g. Click the <u>View Collateral Details</u> link. The Collateral Details overlay screen appears.
- 10. Select the **Settlement Account** option, if he wishes to use it for settlement of collection.
 - h. From the **Settlement Account** list, select the account from which the transfer needs to be made for settlement of collection.
- 11. Select this Apply for Finances option to settle the collection using finance account.

18.1.1 Forex Deals

This tab allows the user to link forex deals.



Link Forex Deals

) futura bank				Search			Q	41 13	ос	Welcome, Obdx che Last login 8/30/22, 9:30 AF
Settlement Of Islamic Collect	ion									Last login 8/30/22, 9:30 Af
Select the mode of settlement for your Collection. Single Collection Detailed settlement instruction Multiple Colle Settle multiple Co	ction Illection quickly									
Settlement Details	Link Forex									
⊘ Forex Deals	Link Forex Deals					Search				Q,
⊘ Charges and taxes	Total Collection Amount									USD 100.00
⊘ Attachments	Forex Reference	Expiry Date	0	Exchange Rate	0	Sell o Amount	Buy Amoun	0	Lin	ked Amount 0
	PK2FXF120076A006	9/30/21		1.33		USD 148,960.00	G8P 112	,000.00		
	PK2FXF1200764508	7/16/21		1.33		USD 2,660.00	GBP 2,0	00.00		
	PK2FXF1200767507	7/16/21		1.33		USD 2,660.00	GBP 2,0	00.00		
	PK2FXF1200766008	7/16/21		1.33		USD 101,080.00	GBP 76,	000.00		
	PK2FXF1200764003	11/26/21		1.33		USD 2,660.00	GBP 2,0	00.00		
	PK2FXF1200764004	11/26/21		1.33		USD 42,560.00	GBP 32,	000.00		
	PK2FXF1200765505	11/26/21		1.33		USD 2,660.00	GBP 2,0	00.00		
	Page 1 of 1 (1-7	of 7 items)	K	< 1 → →	1					
	Total Selected Deals								То	tal Linked Amount USD 0.00
	Next Cancel B	ack								
	Copyright © 2006, 2020, Oracle and		AD debug			an Ferme and Conditions				

Field Name	Description
Total Collection Amount	Displays the total collection amount.
Forex Reference Number	The deal reference number of the forex deal.
Expiry Date	The expiry date of the forex deal.
Exchange Rate	The exchange rate for the forex deal.
Sell Amount	The selling amount of the deal.
Buy Amount	The buying amount of the deal.



Field Name	Description
Linked Amount	The amount to be linked in the forex deal.
Total Selected Deals	Displays the total selected deals.
Total Linked Amount	Displays the total Linked Amount.

12. Enter the **Forex Reference Number** in the search field and click ^Q. The searched **Deal Reference Number** record details appear. OR

Click the check box to select the required searched Deal Reference Number record.

- 13. In the Linked Amount field, enter the linked amount.
- 14. Click **Submit**. The selected deal reference number appears. OR

Click Close to close the Link Forex Deals overlay screen.

15. Click **Next** to save the details entered and proceeds to next level of details. OR

Click $\ensuremath{\textbf{Cancel}}$ to cancel the transaction, The Dashboard appears. OR

Click Back to go back to previous screen.

18.1.2 Charges and Taxes tab

This tab captures the charges and taxes for the single collection settlement Instruction application process.

Charges and Taxes tab

			Viewer `	 ATM & Branch Locator 	English 🗸
= futura bank search	Q		417	Welcome, OBDX maker Last login 22 Feb 03:29 PM	
Settlement Of Islamic Collection	n				
Select the mode of settlement for your Collection. Single Collection Detailed settlement instruction Settle multiple Collection					
	Charges and Taxes				
☺ Charges and taxes	Charges				
⊘ Attachments	Account No	Description of Charges		Amount	
	хохохохохохох 0017 — ~	IB LIQUIDATION FEES		GBP50.00	
	xxxxxxxxxxxx0017 ~	IB LIQUIDATION FEES		GBP50.00	
				GBP100.00	
	Taxes				
	Account No	Description of Taxes		Amount	
	xxxxxxxxxxxxxxxxxxxxxxxxxxxxxxxxxxxxxx	LQTAX		GBP3.00	
				GBP3.00	
	Note : Charges, Taxes and Commissions mentioner	f here are indicative values and are subject to change at the time of transac	tion.		
1	Next Cancel Back				
Copyright	© 2006, 2020, Oracle and/or its affiliates. All	rights reserved. SecurityInformation Terms and Conditions			0



Field Description

Field Name	Description
Charges	
Account No	The account which will be charged for the specific charge.
Balance	The balance in the account which will be charged.
Description of Charges	The description of the charges.
Amount	The amount that is maintained under the charge.
Total Charges	Displays the total charge that will be levied in the transaction.
Taxes	
Account No.	The account to be earmarked for taking the Taxes.
Balance	The balance in the debit account.
Description of Taxes	Displays the description charges applicable.
Amount	Displays the amount of taxes.
Total Taxes	Displays the total tax amount.

22. In the Charges, & Taxes, section, select the appropriate account, from the Account No. list

23. Click Next to save the entered details and proceed to the next level. OR
Click the Attachments tab.
OR
Click Back to go back to previous screen.
OR
Click Cancel to cancel the transaction. The Dashboard appears

Note: If there is a Relationship pricing maintained for the customer, the same would be reflected in the charges instead of the standard pricing.

18.1.3 Attachments tab

The user can attach documents to the settlement in this tab.

To Attach Documents:



Attachments tab

			۲	/iewer ▼ ATM & Branch Locator En
futura bank		Search	Q, 4 <mark>1</mark> 18	Welcome, Obdx checkr V Last login 8/30/22, 10:18 AM
Settlement Of Islamic Co	lection			
	Collection			
Detailed settlement instruction Settleme	Attachments			
 Forex Deals Charges and taxes 	Drag and Drop			
 Attachments 	Select or drop files here. File size should not be more than 5 MB. Supported file LetterofCredit.txt			î
	GUARA ▼	Aadhar Card	 Add Remarks 	
	Upload Delete All			
	Special Instructions Instruction 124			
	I accept the Terms & Conditions			
	Preview			
	Submit Cancel Back			
	Copyright © 2006, 2020, Oracle and/or its affiliates. All ri	ghts reserved. SecurityInformation Te	rms and Conditions	

Field Description

Field Name	Description
Drag and Drop	Click to browse and select the file to be uploaded or drag and drop the file to be uploaded.
Document Name	Displays the name of the attached documents.
	Displays the link to download the attached document.
Document Category	Displays the category of the document uploaded.
Document Type	Displays the type of the document uploaded.
Add Remarks	Displays the notes added, if any, for attaching the document.
	Click the icon to remove the attached document-
Special Instructions	The special instructions that is to be passed to the bank.

24. Click **Drag and Drop** to browse and select the required document present on your computer. The **Attach Document** popup window appears.



- 25. Select the required document present on your computer to upload.
- 26. Click Upload to upload document. The Attach Documents tab appears along with list of attached documents.

OR

Click i to remove the attached document. OR

Click Delete All to delete all the attachments.

- 27. Read the I accept the Terms and Conditions by clicking on the hyperlink and click on check box to accept the Terms and Conditions.
- 28. Click Preview to have a preview of draft.
- 29. Click Submit.

OR Click Cancel to cancel the transaction, The Dashboard appears. OR Click Back to go back to previous screen.

- 30. The review screen appears. Verify the details, and click **Confirm**. OR Click **Cancel** to cancel the transaction. The **Dashboard** appears. OR Click **Back** to go back to previous screen.
- 31. The success message bill settlement appears. Click **OK** to complete the transaction.

18.2 Multiple Bill Detailed Settlement Instruction - Islamic

This facility allow the corporate users, to settle multiple Islamic Export Bills so that transaction can be initiated directly from channel as per the laws.

To settle multiple Collection:

- 2. Navigate to Settlement of Collection Islamic transaction.
- 3. Select the Multiple Collection Settlement multiple bills quickly tab. By Default the screen displays list of the collection that needs to be settled today. OR

Click \bigvee to filter based on the below criteria.



Filter

	Filter	
= log futura bank Search	Collection Reference no	
Settlement Of Islamic Collection GOODCARE PLC ***044 Select the mode of settlement for your Callection. Single Collection Multiple Callection	Available For Finance Please Select Dravee Name	
Detailed satisment instruction Seate instruction Collection Settlement Selection Settlement for your Collection. Select the mode of settlement for your Collection. Current and Savings Account	All Parties Draver Name	
Select Collection	Collection Amount Range All V From To	
Collection Reference V Drawer Name	Collection Maturity Date Range 05 May 2021 22 Feb 2022	
PK1IINA21125502 PHIL HAMPT PK1IINA211254002 PHIL HAMPT	Payment Type O Sight O Usance	
PK2IINC21125A3H1 MARKS AND SPENCER	Apply Cancel Clear	

Field Name	Description
Collection Reference Number	The collection reference number.
Available for	Whether the collection is available for finance or not.
Finance	The options are:
	• Yes
	• No
Drawee Name	The drawee name against whom collection is to be created.
Drawer Name	The name of the drawer.
Collection Amo	ount Range
AII	The currency in which collection is to be settled.
From	The start of the amount range used for searching the collection.
То	The end of the amount range used for searching the collection.
Collection Maturity Date Range	The start date and end date on which the collection will gets matured.



Field Name	Description
Payment Type	The type of payment.
	The options are:
	Sight
	Usance

4. Click **Apply**. The search results appear based on the filter criteria. By Default the screen displays list of the collection in the Custom tab.

Search Result – Collection Settlement – Current and Savings Account

	futura bank Search		Q,					200 V	/elcome, OBDX maker ist login 22 Feb 03:29 PM
	Single Collection Mul	Itiple Collection							
Select Collection Collection Reference Development Maturity Collection Collection PRUNA211255022 PHIL HAMPTON USANCE PRUNA211256022 PHIL HAMPTON USANCE PRUNA211256023 PHIL HAMPTON USANCE PRUNA211256020 PHIL HAMPTON USANCE PRUNA211256020 PHIL HAMPTON USANCE SPRUCER SPRU									
Number C Date Type Date Amount California Amount California Product Product <td>Select Collection</td> <td></td> <td></td> <td></td> <td></td> <td>Filter Ap</td> <td>plied</td> <td>~</td> <td>∇</td>	Select Collection					Filter Ap	plied	~	∇
Image: State (State	Collection Reference V Number	Drawer Name 🗸 🗸	$_{ m Payment}$ \sim Type	Maturity V Date	Collection ~	Collection	Amount in Local	\sim	For V
Image: Select Account Pacial Matrix AMD SEGHT OS May 2021 GBP5,000,00 GBP5,000,00 More PICAIINC21125AAV1 MARKS AND SEPINCER SEGHT 25 May 2021 USD,000,00 GBP5,000,00 More PICAIINC21125AAV1 MARKS AND SEPINCER SEGHT 25 May 2021 USD,000,00 GBP5,000,00 More PICAIINC21125AAV1 MARKS AND SEPINCER SEGHT 25 May 2021 GBP5,000,00 GBP5,000,00 No PICAIINC21125AAF3 MARKS AND SEPINCER SEGHT 25 May 2021 GBP5,000,00 GBP5,000,00 No PICAIINC21125AAF3 MARKS AND SEPINCER SEGHT 25 May 2021 GBP5,000,00 GBP5,000,00 Ves Page 1 of 5 (1-6 of 20 items) K + 1 2 May 2021 GBP5,000,00 GBP5,000,00 Ves Select Account X X 1 2 3 4 5 + 31 X X GBP4,000,00 Select Account X X X X X X X X X X X X<	PK1IINA211255502	PHIL HAMPTON	USANCE	04 Jun 2021	GBP1,000.00	GBP1,000.00	GBP1,000.00		No
SEPNCER SRM1 US MM3/2221 GBM3/0000 GBM3/0000 GBM3/0000 R0 PICIINC21125AVTI MARKS AND SEPNCER SIGHT 25 May 2021 USD1/000.00 USD1/000.00 GBP5/000.00 R0 No PICIINC21125AC90 MARKS AND SEPNCER SIGHT 25 May 2021 GBP5/000.00 GBP5/000.00 GBP5/000.00 No PICIINC21125ACQD MARKS AND SEPNCER SIGHT 25 May 2021 GBP5/000.00 GBP5/000.00 Ves Page 1 of 5 (1-6 of 20 items) IK< + 1 2 3 4 5 + 31	PK1IINA211254002	PHIL HAMPTON	USANCE	04 Jun 2021	GBP1,000.00	GBP1,000.00	GBP1,000.00		Yes
C SEENCER Solid 25 May 2021 050 (0.0000 050 (0.0000) 050 (0.0000) 050 (0.0000) 050 (0.0000) No PR2IINC21125ACQD MARKS AND SIGHT 25 May 2021 GBP5,000.00 GBP5,000.00 GBP5,000.00 Ves Page 1 of 5 (1-6 of 29 items) K 1 2.5 A 5 X 1 X	PK2IINC21125A3H1	MARKS AND SPENCER	SIGHT	05 May 2021	GBP3,000.00	GBP3,000.00	GBP3,000.00		No
Lation SPENCER SIGH1 25 May 2021 Cells/200000 Cells/200000 Cells/200000 Cells/200000 Mark	PK2IINC21125A6Y1	MARKS AND SPENCER	SIGHT	25 May 2021	USD1,000.00	USD1,000.00	GBP781.25		Yes
	PK2IINC21125AAF3		SIGHT	25 May 2021	GBP5,000.00	GBP5,000.00	GBP5,000.00		No
Total Selected Collection Total Selieneert Amount in Local Currency 2 GBP4,000.00 Select Account mocococococod0077 * Balance: GBP999980.0550.543.65 Special Instructions Storm: ************************************	PK2IINC21125ACQD	MARKS AND SPENCER	SIGHT	25 May 2021	GBP5,000.00	GBP5,000.00	GBP5,000.00		Yes
2 CBP4,000.00 Select Account Maximum Select Account Maximum Select Account Maximum Select Account Select Account Select Account Maximum Select Account Select Account Maximum Select Account Select Account Maximum Select Account Maximum Select Account Sel	Page 1 of 5 (1-	-6 of 29 items)	1 2 3 4	5 • X					
Balance : GBP9/99980.05%;45.65 Special Instructions Submit: Cancel Back						1			
Submit Cancel Berk	xxxxxxxxxxxxx0017 ~								
	Special Instructions								
*Note : The Local currency equivalent is based on current date exchange rate and the final value may vary									
	Submit Cancel Bac	ck							



Field Name	Description				
Current and	Option to select a CASA account or Finance account.				
Savings Account / Finance Account	 Current and Savings Account: The user can select the Current and Savings account that he wishes to use for settlement of collection. 				
	Note: The balance in CASA account should be equal or more than the equivalent amount of collection in collection's currency, which is being settled, in case of single collection being liquidated.				
	 Finance: The user can select this option to apply for a finance directly from the page. Bank would be informed that the corporate user is looking for a finance. 				
	Custom: The user can select this option for custom account				
Select Collection	The option to select multiple collection to apply for the settlement.				
Check Box (Account Selection)	The option against each collection, to select a Current and Savings Account account which he wishes to use. The available balance in the casa account is also displayed so that he can take an informed decision.				
Collection Reference Number	The collection reference number.				
Drawer Name	The name of the drawer.				
Maturity Date	The date on which the collection will gets matured.				
Payment Type	The type of payment.				
	The options are:				
	Sight				
	Usance				
Collection Amount	The collection amount.				
Outstanding Collection Amount	Displays the outstanding Collection Amount for settlement.				
Outstanding Collection Amount in Local Currency	Displays the outstanding Collection amount in local currency.				

Field Name	Description					
Available for Finance	 Whether the collection is available for finance or not. The options are: Yes No 					
Total Selected Collection	Displays the total number of collection selected for settlement.					
Total Settlement Amount in Local Currency	Displays the total settlement amount in local currency.					
Special Instructions	Any remarks to be entered.					
 OR Select the Select 6. Select the Curre collection. OR Select this Fina OR Select the Cust 7. From the Select settlement of co 8. In the Special In 9. Click Submit to Collection – Re OR Click Cancel to OR 	 k box against the Collection Reference Number which is to be settled. ct Collection check box to select multiple collection to apply for the settlement. ent and Savings Account option, if he wishes to use it for settlement of nces option to apply for a finance directly from the page. om option for custom account t Account list, select the account from which the transfer needs to be made for illection. nstructions field, enter the remarks/special instructions. initiate the selected Collection settlement. The Settlement of Islamic eview screen appears. cancel the transaction. 					
OR Click Cancel to OR Click Back to na 11. The success m OR	details, and click Confirm . cancel the transaction. avigate back to previous screen. nessage initiation of Collection settlement appears. ance Overview to go to the Trade Dashboard screen.					



18.2.1 Settlement of Islamic Collection – Finance

The Finance tab allows to settle the collection using finance account.

To settle the Collection using finance account

12. In the the Settlement of Islamic Collection screen, click the Finance tab. The Settlement of Collection - Finance tab.

Settlement of Islamic Collection - Finance

						Viewer V ATM & Branch Lo
≡ i futura bank search	Q,					Welcome, OBDX ma Last login 22 Feb 05:49 PM
Settlement Of Islamic Collectio GOODCARE PLC ***044	n					
Select the mode of settlement for your Collection. Single Collection Multiple Collection						
Detailed settlement instruction Settle multiple Collection	on quickly					
Select the mode of settlement for your Collection. Current and Savings Account Finance	Custom					
Select Collection				Due 1	loday	\vee ∇
Collection Reference Number Drawer Name	Payment Type	Maturity Date	Collection Amount	Outstanding Collection Amount	Outstanding Collection Amount in Local Currency*	Available For Loan
AT31UINI2424 ABD Ltd	Usance	15 Dec 2018	EUR 4000000	EUR 4000000	GBP 3400000	Yes
AT31UINI2424 India Mart	Sight	02 Feb 2019	USD 2000000	USD 2000000	GBP 1540000	Yes
AT31UINI2424 A1 Engines	Usance	31 Mar 2019	GBP 7000000	GBP 7000000	GBP 7000000	Yes
AT31UINI2424 MRF Tyres	Usance	11 Apr 2019	YEN 7200000	YEN 7200000	GBP 50400	Yes
AT31UINI2424 Perfect Spares	Sight	28 Apr 2019	GBP 1800000	GBP 1800000	GBP 1800000	Yes
Page 1 of 6 (1-10 of 58 items) K	< 1 2 3 4	456> ж				
Total Selected Collection					Total Settlement Amount in L	ocal Currency GBP0.00
Apply for Loans Bank will take up your request to process and details. A loan account for each bill's settleme		on the available infor	mation. This reques	t does not guarante	e of loan getting passed. F	Please contact Bank for furthe
Special Instructions						
Submit Cancel Back						
*Note : The Local currency equivalent is based on curr	ent date exchange rate an	d the final value may vary				

Field Description

Field Name Description

Select Collection The option to select multiple collection to apply for the settlement.



Field Name	Description					
Collection Reference Number	The collection reference number.					
Drawer Name	The name of the drawer.					
Payment Type	The type of payment. The options are: • Sight • Usance					
Maturity Date	The date on which the collection will gets matured.					
Collection Amount	The collection amount.					
Outstanding Collection Amount	Displays the outstanding Collection Amount for settlement.					
Outstanding Collection Amount in Local Currency	Displays the outstanding Collection amount in local currency.					
Available for Finance	 Whether the collection is available for finance or not. The options are: Yes No 					
Total Selected Collection	Displays the total number of collection selected for settlement.					
Total Settlement Amount in Local Currency	Displays the total settlement amount in local currency.					
Apply for Finances	Select this option to apply for finance.					
Special Instructions	Any remarks to be entered.					
40. Calent the abasis base and a the Callentian Defense as Number which is to be estilled						

13. Select the check box against the **Collection Reference Number** which is to be settled. OR

Select the **Select Collection** check box to select multiple collection to apply for the settlement.



- 14. Select **Apply for Finance** check box, to apply for the finance to settle the collection.
- 15. Repeat steps 6 to 9 of Settlement of Islamic Collection section.

18.2.2 Settlement of Islamic Collection - Custom

The Custom tab allows to settle the collection using custom account.

To settle the Collection using

16. In the the Settlement of Islamic Collection screen, click the Custom tab. The Settlement of Islamic Collection - Custom tab.

Search Result – Settlement of Islamic Collection - Custom

E Ipfutura bank Search	Q,			Welcome, OBDX maker Last login 22 Feb 05:49 PM
Settlement Of Islamic Collect	ion			
GOODCARE PLC ***044				
Select the mode of settlement for your Collection.				
Single Collection Multiple Collect Detailed settlement instruction Settle multiple Collect	ion ection quickly			
Collection Settlement				
Select the mode of settlement for your Collection	ı.			
Current and Savings Account Finance	Custom			
Select Collection			Filter Applied	\vee ∇
PK2IINC21125A3H1 Drawer Name	Maturity Date	Payment Type	Collection amount	
MARKS AND SPENCER	05 May 2021	SIGHT	GBP3,000.00	
PK2IINC21125A6Y1				
Drawer Name MARKS AND SPENCER	Maturity Date 25 May 2021	Payment Type SIGHT	Collection amount USD1,000.00	
			Local Currency Equivalent:	GBP781.25
			Equivalent.	
PK2IINC21125AAF3				
Drawer Name MARKS AND SPENCER	Maturity Date 25 May 2021	Payment Type SIGHT	Collection amount GBP5,000.00	
PK2IINC21125ACQD				
Drawer Name MARKS AND SPENCER	Maturity Date 25 May 2021	Payment Type SIGHT	Collection amount GBP5,000,00	
MARIS AND SPENCER	23 MMY 2021	5011	0013,000.00	
PK2IINC211256002 Drawer Name	Maturity Date	Payment Type	Collection amount	
MARKS AND SPENCER	19 May 2021	SIGHT	GBP10,000.00	
Page 1 of 5 (1-5 of 25 iter	ns) ← ← 1 2 3 4 5 → >I			
Total Selected Collection O			Total Settlement Amount in	Local Currency GBP0.00
Special Instructions				
Submit Cancel Back				
Note : Current and Savings Account balance validation	tion would not be done at OBDX and Settlement is sub	ojected to the availability of Balance in C	Current and Savings Account or Finance	being sanctioned by the date of
settlement.				
settlement.				



Field Description

Field Name	Description
Select Collection	The option to select multiple collection to apply for the settlement.
Check Box (Account Selection)	The option against each collection, to select a Current and Savings Account which he wishes to use. The available balance in the casa account is also displayed so that he can take an informed decision.
Collection Reference Number	The collection reference number.
Drawer Name	The name of the drawer.
Maturity Date	The date on which the collection will gets matured.
Payment Type	The type of payment. The options are: • Sight
	Usance
Collection Amount	The collection amount.
Total Selected Collection	Displays the total number of collection selected for settlement.
Total Settlement Amount in Local Currency	Displays the total settlement amount in local currency.
Special Instructions	Any remarks to be entered.

17. Select the check box against the **Collection Reference Number** which is to be settled. OR

Select the Select Collection check box to select multiple bills to apply for the settlement.



futura bank Search	Q		ப்பில் Welcom Last login 2	e, OBDX maker - 2 Feb 05:49 PM
Settlement Of Islamic Coll	ection			
GOODCARE PLC ***044				
Select the mode of settlement for your Collection				
Detailed settlement instruction Settle multipl	Collection quickly			
Collection Settlement				
Select the mode of settlement for your Colle Current and Savings Account Fina				
	Custom		Filter Applied V 🗸 🖓	
Select Collection			Filter Applied V	
PK2IINC21125A3H1				
Drawer Name MARKS AND SPENCER	Maturity Date 05 May 2021	Payment Type SIGHT	Collection amount GBP3.000.00	
	,			
PK2IINC21125A6Y1				
Drawer Name MARKS AND SPENCER	Maturity Date 25 May 2021	Payment Type SIGHT	Collection amount USD1,000.00	
			Local Currency GBP781.25 Equivalent:	
			Lapertone rei	
PK2IINC21125AAF3				
Drawer Name MARKS AND SPENCER	Maturity Date 25 May 2021	Payment Type SIGHT	Collection amount GBP5,000.00	
PK2IINC21125ACQD				
Drawer Name MARKS AND SPENCER	Maturity Date 25 May 2021	Payment Type SIGHT	Collection amount GBP5,000.00	
PK2IINC211256002				
Drawer Name	Maturity Date	Payment Type	Collection amount	
MARKS AND SPENCER	19 May 2021	SIGHT	GBP10,000.00	
Page 1 of 5 (1-5 of 25	items) K + 1 2 3 4 5	ь XI		
	······································			
Total Selected Collection			Total Sattlement Amount in Local Pures	
Iotal Selected Collection			Total Settlement Amount in Local Currency GBP0.00	
Special Instructions				
Submit Cancel Back				
Note : Current and Savings Account balance v settlement.	alidation would not be done at OBDX and Set	tlement is subjected to the availability of Balance i	in Current and Savings Account or Finance being sanctioned by t	he date of
semement.				

Settlement of Islamic Collection - Custom

Field Description

Field Name	Description
Select Collection	The option to select multiple collection to apply for the settlement.
Check Box	The option against each collection, to select a CASA account wh

Check Box
(AccountThe option against each collection, to select a CASA account which he
wishes to use. The available balance in the casa account is also displayed
so that he can take an informed decision.



Field Name	Description				
Collection Reference Number	The collection reference number.				
Drawer Name	The name of the drawer.				
Maturity Date	The date on which the collection will gets matured.				
Payment Type	The type of payment. The options are: • Sight • Usance				
Collection Amount	The collection amount.				
Input Payment Details					
CASA Account / Finance Account	•				
Pay From	Source account from which the funds are to be transferred for settlement of collection.				
Balance	Net balance in the selected source account.				
Forward Deal Reference Number	The forward deal reference number for settlement of collection.				
Total Selected Collection	Displays the total number of collection selected for settlement.				
Total Settlement Amount in Local Currency	Displays the total settlement amount in local currency.				



Field Name	Description
Special Instructions	Any remarks to be entered.

 Select the Current and Savings Account option, if he wishes to use it for settlement of collection. OR

Select this **Finances** option to apply for a finance directly from the page.

- 19. From the **Select Account** list, select the account from which the transfer needs to be made for settlement of collection.
- In the Forward Reference Deal Number field, enter the forward deal reference number for settlement of collection.
 OR

Click the Link Forex Deals link, the Pre booked Deals overlay screen appears.

Select the mode of settlement for your Collection		Pre booked Deals					
Single Collection Multiple Collection Settle multiple Collection Settlement	ollection ole Collection quick	Deal Reference Number	Exchange Rate				
Select the mode of settlement for your Colle	ection.						
Current and Savings Account Finan	ce Custom	Link Forex Deals			Search		Q.
Select Collection							
		Total Collection Amount					USD 2,900.0
2		Forex Reference Number	Expiry Date 🗘	Exchange Rate 💲	Sell Amount 🗘	Buy Amount 🗘	Linked Amount 0
PK2IINC21125AORW Drawer Name MARKS AND SPENCER	Matur 6/13/3	PK2FXF120076A006	9/30/21	1.33	USD 148,960.00	GBP 112,000.00	
Input Payment Details	Pay	PK2FXF1200764508	7/16/21	1.33	USD 2,660.00	GBP 2,000.00	
Current and Savings Account	XXXX Balar	PK2FXF1200767507	7/16/21	1.33	USD 2,660.00	GBP 2,000.00	
MARKS AND SPENCER	Maturi	PK2FXF1200766008	7/16/21	1.33	USD 101,080.00	GBP 76,000.00	
Input Poyment Details Current and Savings Account	Pay Fr	Total Selected Deals					Total Linked A
	XXXX	Submit Close					

- a. In the Deal Reference Number field, enter the deal reference number.
- b. In the **Exchange Rate** field, enter the exchange rate.
- c. Select the check box against the required **Deal Reference Number** and click **Submit**, the selected Deal Reference Number appears in the **Forward Deal Reference Number** field.
- 21. In the Special Instructions field, enter the remarks/special instructions.
- Click Submit to initiate the selected Collection settlement. The Settlement of Islamic Collection – Review screen appears.
 OR

Click **Cancel** to cancel the transaction.

OR

Click **Back** to navigate back to previous screen.

23. Verify the details, and click **Confirm**. OR



Click **Cancel** to cancel the transaction. OR

Click **Back** to navigate back to previous screen.

24. The success message initiation of Collection settlement appears. OR

Click Trade Finance Overview to go to the Trade Dashboard screen

<u>Home</u>



19. Modify Collection - Islamic

Using this option, you can modify the details of existing Import Collection in the application. You can search the required import Collection using different search criteria and download the Import Collection list in different file formats.

Pre-Requisites

- User must have a valid corporate party Id and login credentials in place
- At least a single export Collection should exist for the party ID and party must having view rights for it

How to reach here:

Dashboard > Toggle menu > Trade Finance > Collection > Import Collection > Modify Collection - Islamic > Modify Islamic Collection

To modify the Collection:

- 1. The **Modify Islamic Collection** screen appears.
- 2. Click \checkmark to filter based on the filter criteria. The Filter overlay screen appears.

Modify Islamic Collection

😑 🍵 Futura Bank	Q	What would you like to do	today?	Filters ×
↑ Modify Isl GOODCARE PLC ***	amic Collect	tion		Collection Reference Number
Related Party		→		Drawer
11 Record(s)				Currency Collection Amount From Collection Date From Collection Date To
Filter Collection Reference O Number	Drawee 🗘	S Drawer ≎	Released Against 💲	Apply Cancel Reset
PK2IACC221101502	GOODCARE PLC	MARKS AND SPENCER	INCOMING USANCE BILLS NOT UNDER LC AC	
PK2IACC221101503	GOODCARE PLC	MARKS AND SPENCER	INCOMING USANCE BILLS NOT UNDER LC AC	Hey, I am here to help if you
PK2IACC221101504	GOODCARE PLC	MARKS AND SPENCER	INCOMING USANCE BILLS NOT UNDER LC AC	need it!

Field Name	Description
Collection Reference Number	The Islamic import collection reference number.
Drawer	The name of the drawer under the Islamic Collection.



Field Name	Description			
Currency	The name of the currency under the Collection.			
Collection Amount Range - From	The start of the Islamic Collection amount range used for searching the Collection.			
Collection Amount Range - To	The end of the Islamic Collection amount range used for searching the Collection.			
Collection Date Range - From	The start date of the Islamic Collection issuing date range used for searching the Collection.			
Collection Date Range - To	The end date of the Islamic Collection issuing date range used for searching the Collection.			
 Enter the filter criteria and click Apply. The Modify Islamic Collection screen appears with the search results. OR Click Reset to reset the search criteria. 				

Note: Blank search is also allowed.

Modify Islamic Collection – Search Result

Related Party Image: Collection 86 Record(s) Image: Collection Filter Image: Collection Reference O Drawee Drawee ° PK2FOP2221101008 GOODCARE PLC MARKS AND SPENCER COLLECTIONS TO COACCEPTANCE PK2ISNC221106556 GOODCARE PLC MARKS AND SPENCER INCOMING DOCUMENTARY SIGHT BILLS NOT UNDER LC ON COLLECTION PK2ISNC221100606 GOODCARE PLC MARKS AND SPENCER COLLECTIONS TO COACCEPTANCE PK2ISNC221100606 GOODCARE PLC MARKS AND SPENCER INCOMING DOCUMENTARY SIGHT BILLS NOT UNDER LC ON COLLECTION PK2ISNC221100606 GOODCARE PLC MARKS AND SPENCER COLLECTIONS TO COACCEPTANCE PK2ISN1221105002 GOODCARE PLC MARKS AND SPENCER INCOMING DOCUMENTARY SIGHT BILLS NOT UNDER LC ON COLLECTION PK2ISN1221105002 GOODCARE PLC MARKS AND SPENCER INCOMING DOCUMENTARY SIGHT BILLS NOT UNDER LC ON COLLECTION PK2ISN1221105502 GOODCARE PLC MARKS AND SPENCER INCOMING DOCUMENTARY SIGHT BILLS NOT UNDER LC ON COLLECTION PK2ISN1221105557 GOODCARE PLC MARKS AND SPENCER	Modify Islar GOODCARE PLC ***044					
Filter Collection Reference \circ Number Drawee \circ Drawer \circ Released Against \circ Transaction \circ Date PK2F0P2221101008 GOODCARE PLC MARKS AND SPENCER COLLECTIONS TO COACCEPTANCE 4/20/2022 PK2ISNC221106556 GOODCARE PLC MARKS AND SPENCER INCOMING DOCUMENTARY SIGHT BILLS NOT UNDER LC ON COLLECTION 4/20/2022 PK2ISNC221106606 GOODCARE PLC MARKS AND SPENCER INCOMING DOCUMENTARY SIGHT BILLS NOT UNDER LC ON COLLECTION 4/20/2022 PK2F0P2221101007 GOODCARE PLC MARKS AND SPENCER COLLECTIONS TO COACCEPTANCE 4/20/2022 PK2ISN1221105002 GOODCARE PLC MARKS AND SPENCER INCOMING DOCUMENTARY SIGHT BILLS NOT UNDER LC ON COLLECTION 4/20/2022 PK2ISN1221105002 GOODCARE PLC MARKS AND SPENCER INCOMING DOCUMENTARY SIGHT BILLS NOT UNDER LC ON COLLECTION 4/20/2022	Related Party		→			
Collection Reference Number Collection Transaction Transaction Collection PK2F0P2221101008 GOODCARE PLC MARKS AND SPENCER COLLECTIONS TO COACCEPTANCE 4/20/2022 PK2ISNC221106556 GOODCARE PLC MARKS AND SPENCER INCOMING DOCUMENTARY SIGHT BILLS NOT UNDER LC ON COLLECTION 4/20/2022 PK2ISNC221106606 GOODCARE PLC MARKS AND SPENCER INCOMING DOCUMENTARY SIGHT BILLS NOT UNDER LC ON COLLECTION 4/20/2022 PK2ISNC221106007 GOODCARE PLC MARKS AND SPENCER COLLECTIONS TO COACCEPTANCE 4/20/2022 PK2F0P2221101007 GOODCARE PLC MARKS AND SPENCER COLLECTIONS TO COACCEPTANCE 4/20/2022 PK2ISN1221105002 GOODCARE PLC MARKS AND SPENCER INCOMING DOCUMENTARY SIGHT BILLS NOT UNDER LC ON COLLECTION 4/20/2022	86 Record(s)			▼ Filters	▼ Manage Co	olumn
Reference Number	Filter		8			
PK2ISNC221106556 GOODCARE PLC MARKS AND SPENCER INCOMING DOCUMENTARY SIGHT BILLS NOT UNDER LC ON COLLECTION 4/20/2022 PK2ISNC221106606 GOODCARE PLC MARKS AND SPENCER INCOMING DOCUMENTARY SIGHT BILLS NOT UNDER LC ON COLLECTION 4/20/2022 PK2ISNC221106006 GOODCARE PLC MARKS AND SPENCER INCOMING DOCUMENTARY SIGHT BILLS NOT UNDER LC ON COLLECTION 4/20/2022 PK2FOP2221101007 GOODCARE PLC MARKS AND SPENCER COLLECTIONS TO COACCEPTANCE 4/20/2022 PK2ISN1221105002 GOODCARE PLC MARKS AND SPENCER INCOMING DOCUMENTARY SIGHT BILLS NOT UNDER LC ON COLLECTION 4/20/2022	Reference 0	Drawee 🗘	Drawer 🗘	Released Against 🗘		Co
PK2ISNC221106606 GOODCARE PLC MARKS AND SPENCER INCOMING DOCUMENTARY SIGHT BILLS NOT UNDER LC ON COLLECTION 4/20/2022 PK2F0P2221101007 GOODCARE PLC MARKS AND SPENCER COLLECTIONS TO COACCEPTANCE 4/20/2022 PK2ISN1221105002 GOODCARE PLC MARKS AND SPENCER INCOMING DOCUMENTARY SIGHT BILLS NOT UNDER LC ON COLLECTION 4/20/2022	PK2FOP2221101008	GOODCARE PLC	MARKS AND SPENCER	COLLECTIONS TO COACCEPTANCE	4/20/2022	C
PK2FOP2221101007 GOODCARE PLC MARKS AND SPENCER COLLECTIONS TO COACCEPTANCE 4/20/2022 PK2ISN1221105002 GOODCARE PLC MARKS AND SPENCER INCOMING DOCUMENTARY SIGHT BILLS NOT UNDER LC ON COLLECTION 4/20/2022	PK2ISNC221106556	GOODCARE PLC	MARKS AND SPENCER	INCOMING DOCUMENTARY SIGHT BILLS NOT UNDER LC ON COLLECTION	4/20/2022	
PK2ISN1221105002 GOODCARE PLC MARKS AND SPENCER INCOMING DOCUMENTARY SIGHT BILLS NOT UNDER LC ON COLLECTION 4/20/2022	PK2ISNC221106606	GOODCARE PLC	MARKS AND SPENCER	INCOMING DOCUMENTARY SIGHT BILLS NOT UNDER LC ON COLLECTION	4/20/2022	G
	PK2FOP2221101007	GOODCARE PLC	MARKS AND SPENCER	COLLECTIONS TO COACCEPTANCE	4/20/2022	G
PK2ISNC221106557 GOODCARE PLC MARKS AND SPENCER INCOMING DOCUMENTARY SIGHT BILLS NOT UNDER LC ON COLLECTION 4/20/2022	PK2ISN1221105002	GOODCARE PLC	MARKS AND SPENCER	INCOMING DOCUMENTARY SIGHT BILLS NOT UNDER LC ON COLLECTION	4/20/2022	G
	PK2ISNC221106557	GOODCARE PLC	MARKS AND SPENCER	INCOMING DOCUMENTARY SIGHT BILLS NOT UNDER LC ON COLLECTION	4/20/2022	
PK2ISNC221106562 GOODCARE PLC MARKS AND SPENCER INCOMING DOCUMENTARY SIGHT BILLS NOT UNDER LC ON COLLECTION 4/20/2022	PK2ISNC221106562	GOODCARE PLC	MARKS AND SPENCER	INCOMING DOCUMENTARY SIGHT BILLS NOT UNDER LC ON COLLECTION	4/20/2022	G
	PK2ISNC221106568	GOODCARE PLC	MARKS AND SPENCER	INCOMING DOCUMENTARY SIGHT BILLS NOT UNDER LC ON COLLECTION	4/20/2022	
PRZISINCZZ 1100506 GODDCARE PEC MIARRS AND SPENCER INCOMING DOCOMENTARY SIGHT BIELS NOT ONDER ECON COLLECTION 4/20/2022	PK2ISNC221106580	GOODCARE PLC	MARKS AND SPENCER	INCOMING DOCUMENTARY SIGHT BILLS NOT UNDER LC ON COLLECTION	4/20/2022	
	PK2ISNC221106598	GOODCARE PLC	MARKS AND SPENCER	INCOMING DOCUMENTARY SIGHT BILLS NOT UNDER LC ON COLLECTION	4/20/2022	
	PK2ISNC221106557 PK2ISNC221106562 PK2ISNC221106568	GOODCARE PLC GOODCARE PLC GOODCARE PLC	MARKS AND SPENCER MARKS AND SPENCER MARKS AND SPENCER	INCOMING DOCUMENTARY SIGHT BILLS NOT UNDER LC ON COLLECTION INCOMING DOCUMENTARY SIGHT BILLS NOT UNDER LC ON COLLECTION INCOMING DOCUMENTARY SIGHT BILLS NOT UNDER LC ON COLLECTION	4/20/2022 4/20/2022 4/20/2022	



Field Description

Field Name	Description
Collection Reference Number	The Islamic Collection reference number. Displays the link to view the Islamic Import Collection details.
Drawee	The name of the drawee of the Islamic import collection.
Drawer	The name of the drawer of the Islamic import collection.
Release Against	The product name of the Islamic import collection.
Transaction Date	The transaction date of the Islamic import collection.
Collection Amount	The Islamic import collection amount.
Equivalent Collection Amount	The equivalent Islamic import collection amount.

- 4. Click the **Download** icon to download the collection list. You can download the list in PDF or CSV formats.
- 5. Click on the Manage Column icon to setup a column preferences by rearranging or removing columns.
- Click the required link in the Collection Reference Number column. The Modify Collection details screen appears with the details of the selected Export Collection. By default, Discount tab appears.

Note: If there is a Relationship pricing maintained for the customer, the same would be reflected in the charges instead of the standard pricing.

19.1 Modify Islamic Collection - Settlement

User will be able to see the collection details along with the Base Date and Tenor and Tenor and will be allowed to change the tenor, which automatically would get reflected in Maturity Date of the transaction.

The user can change whether collaterals are to be used and Advance by Finance is required or not.



😑 📮 Futura Bank	Q What would you like	Û 😁 🛛 oc	
↑ Modify Islamic GOODCARE PLC ***(Collection 044		View Collection Det
Party Name GOODCARE PLC	Collection Reference No PK2IINC21125A6Y1	Product Name INCOMING SIGHT BILLS NOT UNDER LC COLLECTION	Collection Amount USD 1,000.00
⊘Settlement Detai	Base Date 5/5/21 Tenor		Limits
⊘Forex Deals	0		GOODCARE PLC
⊘Charges	Pay with collateral Pay with collateral		
⊘Attachments	View Collateral Details Apply for Finances Apply for Finances Bank will take up your requ based on the available info	est to process and initiate a finance, mation. This request does not g passed. Please contact Bank for e Requested Back	нер
	Copyright © 2006, 2023, Oracle and	/or its affiliates. All rights reserved. SecurityInformation Terr	ms and Conditions

Modify Islamic Collection - Settlement

Field Name	Description
Party Name	The name of the applicant is displayed.
Collection Reference Number	The import collection reference number.
Product Name	The import LC product name under which the LC is created.
Collection Amount	Displays the amount of the import collection.
Settlement Details	
Base Date	The date that is considered as base date for collection application.
Tenor	The tenor of the collection.
New Maturity Date will be	The maturity date of the transaction that depends on the tenor of the bill as entered in Tenor field.
Pay with Collateral	The option to select whether collaterals are to be used.



Field Name	Description			
Settlement Account	The option to select the settlement account number.			
Apply for Finances	The option to select to directly apply for finances for settlement of collection.			
Avalization/Co	The option allows the user to select if the bill is to be avalized.			
acceptance	The options are:			
Requested	• Yes			
	• No			

7. In the **Tenor** field, enter the value for tenor.

- 8. Select the **Pay with Collateral** option, if collaterals are to be used to settle the collection.
- Click the <u>View Collateral Details</u> link to view the collateral details. The Collateral Details overlay screen appears.
- 10. Select the **Settlement Account** option, if settlement account is to be used to settle the collection.
 - a. From the **Settlement Account** list, select the appropriate option.
- 11. Select the **Apply for Finances** option, directly apply for finances for settlement of collection.
- 12. Click **Next** to save the details entered and proceeds to next level of details.
 - OR

Click **Cancel** to cancel the transaction, The Dashboard appears.

OR

Click **Back** to go back to previous screen.

19.1.1 Modify Islamic Collection – Forex Deals

This tab allows the user to link forex deals.



odify Islamic Coll DODCARE PLC *'	lection						Last login 8/30/22, 12:46 PM
							View Collection Details
ty Name DODCARE PLC	Collection Refer PK2IINA211430		Product Name INCOMING USAI	NCE BILLS NOT UN	IDER LC ACCEPTANCE		tion Amount 0 8,000.00
Settlement Details		Forex Deals					
⊘ Forex Deals		Link Forex Deals			Search.		Q,
⊘ Charges ⊘ Attachments		Total Collection Amount					USD 8,000.00
		Forex Reference ONUMBER	Expiry Date	Exchange Rate	≎ ^{Sell} ≎ Amount ≎	Buy Amount ≎	Linked Amount 🗘
		PK2FXF120076A006	9/30/21	1.33	USD 148,960.00	GBP 112,000.00	
		PK2FXF1200764508	7/16/21	1.33	USD 2,660.00	GBP 2,000.00	
		PK2FXF1200767507	7/16/21	1.33	USD 2,660.00	GBP 2,000.00	
		PK2FXF1200766008	7/16/21	1.33	USD 101,080.00	GBP 76,000.00	
		PK2FXF1200764003	11/26/21	1.33	USD 2,660.00	GBP 2,000.00	
		PK2FXF1200764004	11/26/21	1.33	USD 42,560.00	GBP 32,000.00	
		PK2FXF1200765505	11/26/21	1.33	USD 2,660.00	GBP 2,000.00	
		Page 1 of 1 (1-7 of	of 7 items) K	$\leftarrow \boxed{1} \rightarrow \rightarrow \rightarrow$			
		Total Selected Deals					Total Linked Amount USD 0.00
		Next Cancel B	ack				
	⊘ Forex Deals	⊘ Forex Deals ⊘ Charges	Prex Deals Link Forex Deals © Attachments Total Collection Amount Forex Deals Forex Reference © Attachments © PR257XF1200764508 PR257XF1200764508 © PR257XF1200764508 PR257XF1200764508 © PR257XF1200764508 PR257XF1200764508 © PR257XF1200764508 PR257XF1200764508 © PR257XF1200764508 PR257XF1200764508 © PR257XF1200764508 PR257XF1200764508 © PR257XF1200764505 PR257XF1200764504 © PR257XF1200764505 PR257XF1200764504 © PR257XF1200764504 PR257XF1200764504 © PR257XF1200764505 PR257XF1200764504 © PR257XF1200764004 PR257XF1200764004 © PR257XF1200764004 PR257XF1200764004 © PR257XF1200764004 PR257XF1200764004	Proze Deals Link Forex Deals ⊘ Attachments Total Collection Amount Forex Reference © Expiry © Investments Prozex Reference © Prozex Reference © Expiry © Prozex Reference © Forex Reference © Prozex Reference © Prozex Ref	Prexx Deals Link Forex Deals Ø Attachments Total Collection Amount Forex Reference ○ PK2FXF1200764006 9/30/21 PK2FXF1200764006 9/30/21 PK2FXF1200764006 7/16/21 PK2FXF1200764008 7/16/21 PK2FXF1200764003 11/26/21 PK2FXF1200764004 11/26/21 Total Staticted Deals 0	Price Deals	Price Deals

Modify Islamic Collection – Forex Deals

Field Name	Description
Total Collection Amount	Displays the total collection amount.
Forex Reference Number	The deal reference number of the collection.
Expiry Date	The expiry date of the collection.
Exchange Rate	The exchange rate for the collection.
Sell Amount	The selling amount of the deal.
Buy Amount	The buying amount of the deal.



Field Name	Description
Linked Amount	The linked amount of the forex deal.
Total Selected Deals	Displays the total selected deals.
Total Linked Amount	Displays the total Linked Amount.

13. Enter the **Forex Reference Number** in the search field and click . The searched Deal Reference Number record details appear. OR

Click the check box to select the required searched Deal Reference Number record.

- 14. In the Linked Amount field, enter the linked amount.
- Click Next to save the details entered and proceeds to next level of details. OR Click Cancel to cancel the transaction, The Dashboard appears. OR Click Back to go back to previous screen.

19.1.2 Modify Islamic Collection - Charges, Commission & Taxes

This tab lists charges and Taxes against collection.

 Click Charges & Taxes tab. The charges and taxes in the Modify Islamic Collection screen. OR

Click Back. The Modify Islamic Collection screen appears.



🗏 🕼 futura bank		Search	Q (100 OC) Welcome, Obdx checker Last login 9/2/22, 9:50 PM	~
Modify Islamic Collection GOODCARE PLC ***044			View Collection Details	
	n Reference No 21125A0RW	Product Name INCOMING SIGHT BILLS NOT UNDER LC COLLECTION	Collection Amount USD 3,000.00	
 Settlement Details Forex Deals 	Charges, Commis	sions & Taxes		
⊘ Charges	Account No	Description of Charges	Amount	
⊘ Attachments	xxxxxxxxxxxxxxxxxxxxxx Balance GBP 1,000,000,000,0	IB LIQUIDATION FEES	GBP 50.00	
	Total Charges		GBP 50.00	
	Taxes			
	Account No	Description of Taxes	Amount	
	200000000000000000000000000000000000000	39 BKTAX	GBP 23.67	
	Total Taxes		GBP 23.67	
	Next Cancel	Back		
				(

Modify Islamic Collection - Charges, Commission & Taxes

Field Name	Description
Charges	
Account No	Debit account number of the applicant.
Balance	The balance in the account which will be charged.
Description of Charges	Displays the description charges applicable.
Amount	Displays the amount of charges.
Total Charges	Displays the total charge that will be levied in the transaction.
Taxes	
Account Number	Debit account number of the applicant.
Balance	The balance in the debit account.
Description of Taxes	Displays the description of taxes applicable.



Field Name	Description	
Amount	Displays the amount of taxes.	
Total Taxes	Displays the total tax amount.	
Commissions		
Account Number	Debit account number of the applicant.	
Balance	The balance in the debit account.	
Description of Commission for	Displays the description of commissions charged by bank.	
Amount	Displays the amount of commission.	
Total Commission	Displays the total commission amount.	
17. From the Accou	Int No. list, select the applicant account.	
 Click Next to save the details entered and proceeds to next level of details. OR Click Cancel to cancel the transaction, The Dashboard appears. OR 		

Click **Back** to go back to previous screen.

Note: If there is a Relationship pricing maintained for the customer, the same would be reflected in the charges instead of the standard pricing.

19.1.3 Modify Islamic Collection - Attachments tab

Displays the list of documents attached under the Islamic Export Collection application. User can add multiple documents though it should be under the specified limits and supported formats.



				Viewer V ATM & Branch Locator English N
= @1	futura bank Search	Q,		Welcome, OBDX maker V Last login 12 May 11/03 AM
	Modify Islamic Coll GOODCARE PLC **			View Collection Details
	Party Name GOODCARE PLC	Collection Reference No PK2IINC21125ACQD	Product Name INCOMING SIGHT BILLS NOT UNDER LC COLLECTION	Collection Amount ON GBP5,000.00
	 Settlement Details Forex Deals Charges Attachments 	LetterofCredit.txt Upload Delete	re. T than 5 MB. Supported files: JPEG, PNG, DOC, POF, TXT, ZIP, Multiple GUARANTEE Andthar Card Add	e files can be upbaded at a time. 3 Permarks
		Copyright © 2006, 2020, Oracle an	d/or its affiliates. All rights reserved.[SecurityInformation]Terms	s and Conditions

Modify Islamic Collection - Attachments tab

Field Name	Description
Drag and Drop	Click to browse and select the file to be uploaded or drag and drop the file to be uploaded.
Document Attached	Displays the attached documents. Displays the link to download the attached document.
Document Category	Displays the category of the document uploaded.
Document Type	Displays the type of the document uploaded.
Add Remarks	Displays the notes added, if any, for attaching the document.
	Click the icon to remove the attached document-



Field Name	Description
Save as Template	Options to save the transaction as template.
	The options are:
	• Yes
	• No
Access Type	Indicates the type of access for the template.
	The options are:
	Public
	Private
	This field is enabled if the Yes option is selected in Save as Template.
Template Name	The name using which template is stored and can be used in future.
	Drop to browse and select the required document present on your computer. ument popup window appears.
20. Select the require	ed document present on your computer to upload.
21. Click Upload to attached docume OR	upload document. The Attach Documents tab appears along with list of ents.
Click 🔟 to rem	ove the attached document.
OR	
	to delete all the attachments.
	y Go through all the Standard Instructions, check box.
23. Click the Standa from back office.	rd Instructions link to view the customer instructions maintained by bank
24. Select the I acce	pt Terms and Conditions check box to accept the Terms and Conditions.
25. Click Submit . Th appears. OR	ne transaction is saved and the Modify Islamic Collection – Review screen
	back to previous screen.
OR Click Cancel to c	cancel the transaction, The Dashboard appears.
26. The review scree Verify the details OR	en appears. and click Confirm .
	back to previous screen.
	cancel the transaction. The Dashboard appears.
27. The success means transaction.	ssage appears along with the reference number. Click OK to complete the

<u>Home</u>



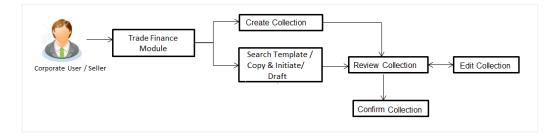
20. Islamic Export Collection Initiate

Using this option, user can initiate Collection in the application.

Pre-Requisites

• User must have a valid corporate party Id and login credentials in place

Workflow



User has three options to initiate Islamic Collection

- Using existing Templates
- Using existing Drafts
- Initiating Collection (New Application)

These are explained in detail underneath.

How to reach here:

Dashboard > Toggle menu > Trade Finance > Collection > Export Collection > Initiate Export Collection - Islamic

20.1 Search Collection template

User can save Collection application as a Template so that same can be used for creation of similar kind of Collections, if required in future. User can search the saved Collection template using Template Name.

Note: Collection Application saved as **Template** can be re used any number of times for Collection Initiation.

To search the Islamic Collection template:

- 1. In the **Search** field, enter the template name.
- 2. Click Q . The saved Collection a template appears based on search criteria.



						Viewer 丶		Englis
≡ Infutura bank 🧧	earch	Q					Welcome, OBDX maker 🗸 Last login 22 Feb 12:02 PM	
Islamic Expor	t Collection Initiate							
Templates Di	afts					Initiat	e Islamic Collection	
Templates				Search	਼ ≣ ≣			
Name 🗸	Beneficiary Name 🗸 🗸	Updated On 🖂	Created By 🗸 🗸	Product 🗸	Actions \lor			
Frf	Benelcpubl12	16 Aug 2021	Obdxchecker	ESCC	î			
Frf	Benelcpubl12	16 Aug 2021	Obdxchecker	ESCC	Î			
Frf	Benelcpubl12	16 Aug 2021	Obdxchecker	ESCC	Î			
Frf	Benelcpubl12	16 Aug 2021	Obdxchecker	ESCC	Î			
Mon1	Benelcpub!1	16 Aug 2021	Obdxchecker	ESCC	Û			
Mon	Benelcpubl1	16 Aug 2021	Obdxchecker	ESCC	Î			
Test temp	Moon	13 Aug 2021	Obdxmaker	ESCC				
Page 1 of 1	(1-7 of 7 items) IC (1-7	→ >I						
	Convicte 0 20	06, 2020, Oracle and/or its aff	iliator. All rights recorded (S	ocuritula formation Torm	r and Conditions			

Islamic Export Collection Initiate - Templates - Search Result

Field Description

Field Name	Description
Search Result	
Name	The name using which template is stored and can be used to initiate a Collection application.
Beneficiary Name	The beneficiary name against whom Collection is to be created.
Updated On	The last updated date of the template.
Created by	The name of the maker who created the template.
Product	The name of product selected for Collection.
Access Type	The type of access granted to template whether it is public or private.

3. Click or to view the initiate Collection draft as Card or Tabular view.

Click $\widehat{\hbox{\scriptsize III}}$ to delete the LC draft card.

4. Click Initiate Collection to initiate the collection. The Initiate Collection screen appears.



20.2 Search Collection Drafts

User can save Collection application as a Draft so that it can be used if required in future. User can search the saved Collection draft using Draft Name.

Note: Collection Application saved as **Draft** can be used only one time for Collection Application initiation.

To search the Collection draft:

- 5. In the **Search** field, enter the draft name.
- 6. Click Q . The saved Collection draft appears based on search criteria.

Collection Draft - Search Result

		Viewer V ATM & Branch Loca	itor English 🗸
	Q	Welcome, OBDX make Last login 22 Feb 12:02 PM	a 🗸
Islamic Export Collec	ction Initiate		
Templates Drafts		Initiate Islamic Collection	
Search	<u>a</u>		
Draft Name	Saved On		
Draft 1	30 Apr 2020		
Page 1 of 1 (1 of 1 items) K	< 1 > я		
Cancel			
	Copyright © 2006, 2020, Oracle and/or its affiliates. All rights reserved. SecurityInformation Terms and Conditions		

Field Description

Field Name	Description
Search Result	
Draft Name	The name of the draft for Collection application saved.
Saved On	The date on which the draft was saved.

7. Click **Cancel** to cancel the transaction. The **Dashboard** appears.

20.3 Initiate an Islamic Collection

Using this option, you can initiate an Islamic Collection in the application. To initiate an Islamic Collection in the application, you must enter details such as your Parties details, and Collection details etc. You can also give specific instructions to bank.



To initiate an Islamic Collection:

1. Click Initiate Collection on an Islamic Collection Initiate screen.

Islamic Collection Initiate

🗮 🌹 Futura Bank	Q What would you like to do today?			Û‱ oc
Islamic Collection In GOODCARE PLC ***044	itiate			
			V26.626	
Collection Details	Collection Details			
◎ Goods & Shipment Deta	Drawer Details	Limits		
Bank & Instructions	GOODCARE PLC	Party ID	-	
Discount	Address	GOODCARE PI	LC	
Forex Deals	12 King Street lane no 4			
Charges & Taxes	London Country			
	United Kingdom Drawee Details			
Attachments	○ Existing			
	Beneficiary Name Test Ben			
	Address Kolkata			
	Country India	•		
	Customer Reference Number			
	Free Of Payment No O Yes			
	Sight Usance Multi Tenor Direct Dispatch Yes No Document Attached Ves (Documentary) No (Clean)			
	Falset Deadust			
	OUTGOING DOCUMENTARY USANCE BILLS NOT I Avalization/Co-Acceptance Requested			
	● No ○ Yes			
	Operation Type Acceptance	1		
	AED Collection Amount AED AED AED 1,000.00			
	Local currency equivalent GBP 222.86			
	30			
	Base Date Description After date of Bill Of Exchange	•		
	Base Date 5/5/21			
	Maturity Date 6/4/21 Selected Documents			
	Q Search			
	Name of Document Origin Document Reference Mail) Number	al(First Copies(First Mail)	Original(Second Mail)	Copies(Second Mail)
		0	/	0
	Bill of Lading	0	/	0
		0	/	0
	Next Save as Draft Cancel			



Field Name	Description
Collection Details	
Party ID	The party ID of applying party.
Branch	The bank branch where the Collection contract is to be created.
Drawer Details	
Drawer Name	The name of applying party.
Address	The address of applying party.
Country	The country of applying party.
Application Date	Application date when Collection has to be initiated. It is the current date of the system/base branch.
Drawee Details	The drawee type. The options are: • Existing • New
Limits	Indicates the available limits for applicant under the selected Line. The limit details are also represented in a graphical manner with
View Limit Details	available, sanctioned and utilized limit details for the users.
Beneficiary Name	Click the link to open the Facility Summary screen. The name of beneficiary party. This can be existing beneficiary maintained earlier or a new one.
Address	The address of beneficiary party. This field is enabled to enter the address details, if New option is selected in the Beneficiary Details field.
Country	The country of beneficiary party. This field is enabled to enter the address details, if New option is selected in the Beneficiary Details field.



Field Name	Description					
Customer Reference Number	The user provided customer reference number for the transaction.					
Bank Reference Number	The user provided bank reference number for the transaction.					
Free of Payment	Select this option if document will be released "Free of Payment" for the exports.					
Payment Type	The type of payment associated with the Collection.					
	The options are:					
	Sight					
	Usance					
	Multi Tenor					
	 This field appear if you select No option in Free of Payment field. 					
Direct Dispatch	The option allows the user to select whether the bills to be dispatched directly or not.					
	The options are:					
	• Yes					
	• No					
Document Attached	It asks user if any document is a part of Collection.					
	The options are:					
	Yes (Documentary)					
	No (Clean)					
Select Product	Indicates the product type as coming from Host based on the input parameters (Payment etc).					
Below Document related Document Attached field.	fields appear if the user selects Yes (Documentary) option in					
Avalization/Co	The option allows the user to select if the bill is to be avalized.					
acceptance Requested	The options are:					
	• Yes					
	• No					
Selected Documents	Documents list have the list of documents with check boxes to choose along with the number of original or copies submitted and clauses they cater too.					



Field Name	Description
Checkbox	Displays the documents that you have selected from the list.
Name of Document	Name of the document to be sent along with the LCollectionC.
Document Reference Number	Reference number of the document.
Original (First Mail)	The required number of original documents required for the selected document from first mail.
	It is provided as m/n, where m out of n available documents would be submitted to bank.
Copies (First Mail)	The required number of copies required for the selected document from first mail.
Original (Second Mail)	The required number of original documents required for the selected document from second mail.
	It is provided as m/n, where m out of n available documents would be submitted to bank.
Copies (Second Mail)	The required number of copies required for the selected document from second mail.
Clause	The clauses maintained in the bank application for each of the document. A document can have multiple clauses.
View Clause	The link to view the clause maintained in the bank application for each of the document or to modify as per needs.

View Clause

This section appears if you select a document and click the **View Clause** link. In this section a user can view already maintained clause or can modify them as per his needs. User can select the pre-maintained clause using the identifiers under each clause.

In a blank clause, corporate user can enter the details to have a clause customized to his/her requirement.

Selected	The clauses that you have selected from the Clause List. The selected clauses related documents are to be attached to the selected document.
Clause	The name of the clause.
Clause Description	The description and number of the selected clause.
Collection Amount	The Collection amount.



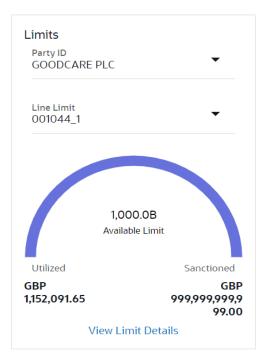
Field Name	Description			
Collection Currency	The currency in which Collection will be done.			
Below fields appear if the user selects Sight and Usance option in Payment Type field.				
Tenor	The tenor of the Collection.			
Base Date Description	This depicts the base code and its description. It describes what the chosen base date for application is.			
Base Date	The date to be considered as base date for Collection application.			
Maturity Date	The tenor added to the base date, when the Collection ceases to exist.			
Below Tenor related fields fields	s appear if the user selects Multi Tenor option in Payment Type			
Serial No.	The serial number of the tenor record.			
Base Description	This depicts the base code and its description. It describes what the chosen base date for application is.			
Base Date	The date to be considered as base date for collection application.			
Tenor Days	The tenor days of the collection.			
Transit Days	The transit days of the collection.			
Maturity Date	The tenor added to the base date, when the collection ceases to exist.			
Currency	The base currency in which Bill is originated.			
Collection Amount	The collection amount.			
In Local Currency Equivalent	The collection amount in local currency.			

2. From the Drawer Details field, select the drawer.

3. From the Limits list, select the appropriate limit. OR Click the View Limit Details link to open the Facility Summary screen. OR Click **Reset** to reset the limit details. The Reset popup appears.



Limits



Field Name	Description
Party ID	The party Id of the LC product.
Line Limit	Indicates the available limits for Accountee under the selected Line.

- a. From the Party ID list, select the appropriate party Id.
- b. From the **Line Limit** list, select the appropriate limit. The bottom graph appears.
- 4. In the Drawee Details field, select the appropriate option to select the beneficiary.
 - a. If you select Existing option:
 - i. From the Beneficiary Name, select the appropriate option.
 - b. If you enable **New** option:
 - i. In the **Beneficiary Name** list, enter the name of the beneficiary.
 - ii. In the Address field, enter the address of the beneficiary.
 - iii. From the **Country** list, select the appropriate country.
- 5. In the **Customer Reference Number** field in the **Parties** section, enter the user provided customer reference number.
- 6. In the **Bank Reference Number** field in the **Parties** section, enter the user provided bank reference number.
- 7. Select the appropriate option from Payment Type field.



- 8. Select the appropriate option from **Direct Dispatch** field.
- 9. Select the appropriate option from **Document Attached** field to confirm any documents as a part of Collection.
- 10. From the **Product** list, select the appropriate option.
- 11. From the **Base Date Description** list, select the appropriate option.
- 12. From the **Base Date** field, select the appropriate date.
- 13. Select the **Document List** check box to choose the number of original or copies submitted and clauses.
 - In the Document List section, select the required document to be a part of the Initiated LC.
- 14. In the **Original (First Mail)/ (Second Mail)** fields, enter the number of originals required for the selected document.
- 15. In the **Copies (First Mail)/ (Second Mail)** fields, enter the number of copies required for the selected document.
- 16. In the Clause column, click the View/Edit link of the selected document.
 - a. In the Clause Description field, enter/ modify the description of the clause, if required.
 - b. Click **OK**. The clause description are saved. OR

Click Reset to reset and discard the changes.

- 17. If you select **Multi Tenor** option in **Payment Type** field;
 - a. Click the Add Tenor link to add the tenor record.
 - b. From the **Base Description** list, select the appropriate option.
 - c. From the **Base Date** field, select the date.
 - d. In the Tenor Days field, enter the tenor days. The Maturity Date appears.
 - e. In the Transit Days field, enter the transit days.
 - f. From the **Currency** list, select the appropriate currency.
 - g. In the Collection Amount field, enter the bill amount.
 - Click III to delete the record.
 OR

Click the **Add Tenor** link to add the tenor record.

- 18. If you select Sight or Usance option in Payment Type field;
 - a. From the **Base Date Description** list, select the appropriate option.
 - b. From the **Base Date** field, select the appropriate date.
 - c. In the **Bill Amount** field, enter the bill amount.
- 19. Click Next or click the Goods & Shipment Details tab.

The **Shipment Details** tab appears in the **Initiate Collection** screen. OR

Click **Initiate Collection**. The transaction is saved and the **Initiate Collection – Verify** screen appears.

OR

Click **Save As**, system allows transaction details to be saved as a template or draft. (For more details, refer **Save As Template** or **Save As Draft** section.) OR

Click **Back** to go back to previous screen.



OR

Click **Cancel** to cancel the transaction, The **Dashboard** appears.

20.3.1 Islamic Collection Initiate - Goods and Shipment Details tab

This tab captures the **Shipment** details of the initiate Collection application process.

Islamic Collection Initiate - Goods and Shipment Details tab

					Viewer - ATM 8	Branch Locator	English 🔻
🗮 🕼 futura bank		Search		۹ A	B Coc Welcome Last login 8,	, Obdx checkr 🗸 30/22, 12:46 РМ	
Islamic Collection Initiate GOODCARE PLC ***044							
Collection Details Goods & Shipment Detail Gaods & Shipment Detail O Bank & Instructions O Discount O Forex Deals O Charges O Attachments	1 MACHINEI Add Goods	escription HINE AS PER ER N		/Unit 100	Gross Amount 200	8	
	Copyright © 2006, 2020, Oracle and/or its affiliates. All righ	nts reserved. SecurityInformatic	on Terms and Conditions				0

Field Name	Description
Place of Taking in Charge/ Dispatch From	The Place of Receipt from where shipment will be done.
Place of Final Destination/ For Transportation to	The place of delivery of goods.
Port of Loading/ Airport of Departure	The place of dispatch or loading on board of the goods.
Port of Discharge/ Airport of Destination	The port of discharge of goods.



Field Name	Description
Incoterms	Displays the INCO terms for the application
Goods	
Section to add or remov	e the goods for shipment.
Goods	The type of good being shipped has to be chosen.
Description of Goods	The description of goods.
Units	The number of units of the goods
Price Per Unit	The price per unit of the goods.
Quantity	The number of units of the good covered under the Collection.
Cost/ Unit	The price per unit of the good covered under the Collection.
Gross Amount	The gross amount of goods.

- 20. In the **Place of Taking in Charge/ Dispatch From m** field, enter the name of the place where the goods are to be received.
- 21. In the **Place of Final Destination/ For Transportation to** field, enter the name of the place for delivery of goods.
- 22. In the **Port of Loading/ Airport of Departur** field, enter the place of dispatch or taking in charge of the goods or loading on board.
- 23. In the **Port of Discharge/ Airport of Destination**field, enter the name of the place for delivery of goods.
- 24. From the **Incoterms** field, select the incoterm.

25. In the Goods section,

- a. From the **Goods** list, choose the desire goods being shipped.
- b. In the **Description of Goods** field, enter the description of the goods traded under the Collection.
- c. In the Quantity field, enter the number of units of the goods traded under the Collection.
- d. In the Cost/ Unit field, enter the price per unit of the goods traded under the Guarantee.
- e. Click Add Goods to add new good if required. OR

Click \square to remove the already added goods. OR

Click **Continue** to save the details entered and proceeds to next level of details. \In the Units field, enter the number of units of the selected good.

26. The **Instructions** tab appears in the **Initiate Collection** screen. OR

Click **Back** to go back to previous screen.



OR

Click Cancel to cancel the transaction, The Dashboard appears.

20.3.2 Initiate Islamic Collection – Bank & Instructions tab

This tab includes the miscellaneous information which has to be passed to Bank as an instruction while initiating the Collection.

Islamic Collection Initiate – Bank & Instructions tab

		Viewer	✓ ATM & Branch Locat	or English 🗸
= 🕼 futura bank Search	Q	411 7	Welcome, OBDX make Last login 22 Feb 01:01 PM	r 🗸
Islamic Collection Initiate GOODCARE PLC ***044				
Collection Details	Bank & Instructions			
Goods & Shipment Details	Collection Bank			
Sank & Instructions	SWIFT Code O Name & Address			
⊘ Discount	Collecting Bank CITIGB2LRRR Reset			
⊘ Forex Deals				
⊘ Charges	Address CTTEANKEIRELAND CITIGB2LRRR			
⊘ Attachments	glaso park 33 Special Instructions			
	species man contra Type Info			
	Enter 0 to 780 characters.			
	Sandad Instructions Z Kindly go through all the Standard Instructions Image: Comparison of Comparis			
	Next Save as Draft Cancel Back			
				<u> </u>
Cop	yright © 2006, 2020, Oracle and/or its affiliates. All rights reserved. [SecurityInformation] Terms and Conditions			

Field Description

Field Name	Description	
Collection Bank	The option to select the mode of collection bank.	
	The options are:	
	SWIFT Code	
	Name and Address	
SWIFT Code	The SWIFT code of collection Bank.	
	This field is enabled if the SWIFT Code option is selected in the Collection Bank field.	
Lookup SWIFT Code	Search and select the SWIFT code of the advising bank, available in the application.	
SWIET code Look up		

SWIFT code Look up

The following fields appear on a pop up window if the **Lookup SWIFT Code** link is clicked.



Field Name	Description
Swift Code	The facility to lookup bank details based on SWIFT code.
City	The facility to search for the SWIFT code based on city.
Bank Name	The facility to search for the SWIFT code based on the bank name.
SWIFT Code Lookup	- Search Result
Bank Name	The names of banks as fetched on the basis of the search criteria specified.
Address	The complete address of each bank as fetched on the basis of the search criteria specified.
SWIFT Code	The list of SWIFT codes as fetched on the basis of the search criteria specified.
Collecting Bank Name	The name of Bank who acts on behalf of Drawee.
Address	The address of Issuing Bank.
Below fields are enab field.	oled if the Name & Address option is selected in the Collection Bank
Name	The name of Bank who acts on behalf of Collection.
Address	The address of Collection Bank.
Country	The name of Collection Bank's country.

Special Instructions Any instructions provided to bank for creation of Collection is mentioned here.

- 27. In the **Collection Bank** field, select the appropriate option.
- If you select SWIFT Code option, enter the SWIFT code of Collection Bank in the SWIFT Code field.
 OR
 Click the Lookup SWIFT Code to search and select the SWIFT Code
- 29. Click **Verify** to verify the details. The Issuing bank details appears. OR Click **Reset** to cancel entered details.
- 30. If you select Name and Address option:
 - i. In the Name field, enter the name of the collection bank.
 - ii. In the Address (1-3) field, enter the address of the collection bank



- 31. From the **Country** field, select the appropriate country.
- 32. In the **Special Instructions** field, enter the instructions provided to bank for creation of Collection.
- 33. Select the Kindly Go through all the Standard Instructions, check box.
- 34. Click the Standard <u>Instructions</u> link to view the customer instructions maintained by bank from back office. Click **Next** or click the **Discount** tab.
- 35. Click Back to go back to previous screen.
 OR
 Click Cancel to cancel the transaction, The Dashboard appears.

20.3.3 Islamic Collection Initiate - Discount tab

This tab allows the corporate user to request for Confirmation and Discounting Pricing details.

		Viewer ∨ ATM/Branch E
futura bank Search	Q,	روم Welcome, obdx checi Lost login 16 Nov 1218 AM
Initiate Collection		
GOODCARE PLC ***044		
Collection Details	Discount	
Goods & Shipment Details	Operation Type DISCOUNT	Limits Party ID:GOODCARE PLC Decet
Bank & Instructions	Discount Pricing Reference Number	Limit:GUARANTEE_1
⊘ Discount	223242	
⊘ Forex Deals	Financing Amount USD1,200.00	USD700.00K Available Limit
⊘ Charges	Interest Rate	f 1
⊘ Attachments	0	Utilized Sanctioned USD700,001.00 USD550,000.00
	Interest Rate	View Limit Details
	6.2	
	Interest Amount USD74,40	
	Reset	
	Next Save as Draft Cancel Back	
C	opyright © 2006, 2020, Oracle and/or its affiliates. All rights reserved. Se	ecurityInformation Terms and Conditions

Islamic Collection Initiate - Discount tab

Field Name	Description	
Operation Type	Indicates the operation type required in the contract.	
Discounting Reference Number	The discount reference number. This field appears, if the operation type is "Discount".	
Financing Amount	The financing amount.	
Below fields appear, if you click the Fetch Profit button.		



Field Name	Description
Profit Rate	The slider to increase or decrease profit rate. This field appears, if the operation type is "Discount".
Profit Rate	The profit rate
Profit Amount	Displays the Profit AMount applicable.

- 36. In the **Discounting Reference Number** field, enter the discounting reference number.
- 37. In the Financing Amount field, enter the financing amount.
- Click Fetch Profit. The Profit Rate and Profit Amount field appears. OR Click Reset to clear the entered details.
- 39. Move the **Profit Rate** slider to increase or decrease the profit rate.
- 40. Click Next to save the details entered and proceeds to next level of details. OR
 Click Save As Draft, system allows transaction details to be saved as draft.
 (For more details, refer Save As Draft section.)
 OR
 Click Cancel to cancel the transaction, The Dashboard appears. OR
 Click Back to go back to previous screen.

20.3.4 Islamic Collection Initiate – Forex Deals

This tab allows the user to link forex deals.



futura bank Search	Q					Welcome, obdx check Last login 16 Nov 01:09 PM
Islamic Collection Initiate						
GOODCARE PLC ***044						
Collection Details	Forex Deals					
Goods & Shipment Details	Link Forex Deals			Search		Q
Bank & Instructions	Total Collection Amount					USD1,200.00
Discount	Forex Reference	Expiry V	Exchange 🗸	Sell	Buy Amount 🗸	Linked Amount 🗸
⊘ Forex Deals	PK2FXF1200764512	30 Jun 2021	1.33	GBP75,187.97	USD100,000.00	
⊘ Charges	PK2FXF1200767005					
⊘ Attachments		24 Sep 2021	1.43	GBP286,000.00	USD408,980.00	
		27 Aug 2021	1.43	GBP699.30	USD1,000.00	USD1,000.00
	PK2FXF1200766507	29 Jul 2021	1.43	GBP97,202.80	USD139,000.00	
	PK2FXF1200766007	24 Dec 2021	1.43	GBP1,398,601.40	USD2,000,000.00	
	PK2FXF1200766508	30 Jun 2021	1.43	GBP92,307.69	USD132,000.00	
	PK2FXF1200766509	30 Jul 2021	1.43	GBP318,890.00	USD456,012.70	
	Page 1 of 1	(1-7 of 7 items)	K (1)	Я		
	Total Selected Deals					Total Linked Amount USD1,000.00
	Next Save as Draft	Cancel	Back			

Islamic Collection Initiate – Forex Deals

Field Name	Description
Total Collection Amount	Displays the total bill amount.
Forex Reference Number	The deal reference number for settlement of bill.
Expiry Date	The expiry date of the bill settlement
Exchange Rate	The exchange rate for the settlement of bill.
Sell Amount	The selling amount of the deal.
Buy Amount	The buying amount of the deal.
Linked Amount	The linked amount of the forex deal.



Field Name Description

Total Selected Deals Displays the total selected deals.

Total Linked Amount Displays the total Linked Amount.

41. Enter the **Forex Reference Number** in the search field and click . The searched Deal Reference Number record details appear. OR

Click the check box to select the required searched Deal Reference Number record.

- 42. In the Linked Amount field, enter the linked amount.
- 43. Click **Next** to save the details entered and proceeds to next level of details. OR

Click Save As Draft, system allows transaction details to be saved as draft.

(For more details, refer Save As Draft section.)

OR

Click Cancel to cancel the transaction, The Dashboard appears.

OR

Click **Back** to go back to previous screen.

20.3.5 Islamic Collection Initiate - Charges, Commission & Taxes

This tab lists charges and Taxes against collection.

44. Click Charges & Taxes tab. The Charges Commission and Taxes tab in the Islamic Collection Initiate screen appears.
 OR Click Back.



= 🕼 futura bank		Search	Q, 21160	Welcome, Obdx checker Last login 9/2/22, 9:50 PM
Islamic Collection Initiate				
GOODCARE PLC ***044				
Collection Details	Charges & Taxes			
Goods & Shipment Detail	Charges			
Bank & Instructions	Account No	Description of Charges		Amount
 Discount 	>>>>>>>>>>>>>>>>>>>>>>>>>>>>>>>>>>>>>>>			
S Forex Deals	Balance	BC COURIER CHARGES		GBP 100.00
⊘ Charges	GBP 999,999,999,891,255,300.00			
⊘ Attachments	xxxxxxxxxx1039	BC SWIFT CHARGES		GBP 150,00
	Balance GBP 1,000,000,000,000,000,000,000	BC SWIFT CHARGES		GBP 130,00
	xxxxxxxxxxxxx00017	BC SWIFT CHARGES		GBP 150.00
	Balance GBP 999,999,999,891,255,300.00	BC SWIFT CHARGES		GBP 150.00
	Total Charges			GBP 400.00
	Taxes			
	Account No	Description of Taxes		Amount
	xxxxxxxxxxx1039	BCTAX1		GBP 1.49
	xxxxxxxxxxxx1039	BCTAX2		GBP 1.49
	Total Taxes			GBP 2.98
	Next Save as Draft Cancel	Back		

Islamic Collection Initiate - Charges, Commission & Taxes

Field Name	Description
Charges	
Account No	Debit account number of the applicant.
Balance	The balance in the debit account.
Description of Charges	Displays the description charges applicable.
Amount	Displays the amount of charges.
Total Charges	Displays the total charge that will be levied in the transaction.
Taxes	
Account No	Debit account number of the applicant.
Balance	The balance in the debit account.



Field Name	Description
Description of Taxes	Displays the description taxes applicable.
Amount	Displays the amount of taxes.
Total Taxes	Displays the total taxes that will be levied in the transaction.
Commissions	
Account No	Debit account number of the applicant.
Balance	The balance in the debit account.
Amount	Displays the amount of commission.
Total Commissions	Displays the total commissions that will be levied in the transaction.

45. From the **Account No**. list, select the applicant account.

46. Click Next to save the details entered and proceeds to next level of details. OR
Click Save As Draft, system allows transaction details to be saved as draft. (For more details, refer Save As Draft section.)
OR
Click Cancel to cancel the transaction, The Dashboard appears. OR

Click **Back** to go back to previous screen.

Note: If there is a Relationship pricing maintained for the customer, the same would be reflected in the charges instead of the standard pricing.

20.3.6 Islamic Collection Initiate - Attachments tab

Displays the list of documents attached under the Import Collection application. User can add multiple documents though it should be under the specified limits and supported formats.



= 🏟 futura bank Search	Q,	Viewer	 ATM & Branch Locator Welcome, OBDX maker Last login 22 Feb 03:38 PM 	Eng
Initiate Collection GOODCARE PLC ***044			Last login 22 Feb Ostas PM	
Collection Details	Attachments			
Goods & Shipment Details	Drag and Drop			
Bank & Instructions	Select or drop files here.			
Discount	File size should not be more than 5 MB. Supported files: JPEG, PNG, DOC, PDF, TXT, ZIP. Multiple files can be uploaded a OBTFPM.txt	a time.		
Forex Deals	GUARANTEE Card Add Remarks			
Charges				
⊘ Attachments	Upload Delete All			
	Saire As Template Yes No 			
	Access Type			
	O Public Private			
	Template Name Collection Template1			
	accept the Terms & Conditions			
	Submit Save as Draft Cancel Back			

20.3.7 Islamic Collection Initiate - Attachments tab

Field Name	Description
Drag and Drop	Click to browse and select the file to be uploaded or drag and drop the file to be uploaded.
Document Attached	Displays the attached document.
	Displays the link to view the attached document
Document Category	The category of the document to be uploaded.
Document Type	The type of the document to be uploaded.
Add Remarks	Displays the notes added, if any, for attaching the document.
	Click the icon to remove the attached document-



Field Name	Description				
Save as Template	Options to save the transaction as template.				
	The options are:				
	• Yes				
	• No				
Access Type	Indicates the type of access for the template.				
	The options are:				
	Public				
	Private				
	This field is enabled if the Yes option is selected in Save as Template.				
Template Name	The name using which template is stored and can be used in future.				

- 47. Click **Drag and Drop** to browse and select the required document present on your computer. The **Attach Document** popup window appears.
- 48. Select the required document present on your computer to upload.
- Click Upload to upload document. The Attach Documents tab appears along with list of attached documents.

OR

Click Cancel to cancel the transaction.

- a. In the Save as Template field, select Yes, if you want to save the transaction as template.
- b. If you select Yes,
 - i. In the **Access Type** field, select the appropriate option.
 - ii. In the Template Name field, enter the name of the template.
- 50. Select the Terms and Conditions checkbox to accept the Terms and Conditions.
- 51. Click **Initiate Collection**. The transaction is saved and the **Initiate Collection Verify** screen appears.

OR

Click **Save As,** system allows transaction details to be saved as a template or draft. (For more details, refer **Save As Template** or **Save As Draft** section.)

OR

Click **Back** to go back to previous screen.

OR

Click **Cancel** to cancel the transaction, The **Dashboard** appears.

52. The verify screen appears. It displays all the sections with their respective fields with an option to edit them individually.

Verify the details, and click Confirm.

OR

Click **Back** to go back to previous screen.

OR

Click **Cancel** to cancel the transaction.



53. The success message initiation of Collection appears along with the reference number. Click **OK** to complete the transaction.

20.4 Save As Template

User can save Collection application as a Template so that same can be used for creation of similar Collections, if required in future. The application allows the template access as public or private if saved as template.

User can search the saved Collection template by template name in search tab. The Collection applications earlier saved as template can also be saved as draft while initiating a Collection.

To save Collection application as template:

- 1. Enter the required details in Collection application.
- 2. Click **Save As** and then select **Template** option.

Save as Template

Save As Template	\times
The details filled will be saved as a template which can be accessed from Templa Template Type	ites tab.
O Public Private	
Template Name	
Samd11	
Save	

Field Name	Description
Template Type	Indicates the type of access for the template.
	The options are:
	• Public: A template marked as 'Public' is visible to all the users mapped to the Party ID for which the user has created the template. All such users will only be able to view and use this template, however they will not be able to edit or delete the template. Only the creator of the template is allowed to edit or delete the template.
	 Private: A template marked as 'Private' is available to only the creator of the template. Only creator of the template can use while initiating Collection and modify or delete such template.
Template Name	Name of the template to be saved.

- 3. From the **Template Type** list, select the appropriate option.
- 4. In the **Template Name** field, enter the desired name for the template.



5. Click **Save** to save the template.

The transaction details are saved as a template which can be access from the **Template** tab. OR

Click **Cancel** to cancel the transaction.

20.5 Save As Draft

User can save Collection application as a Draft so that it can be completed in future. It can be re used only one time for Collection Application initiation. User can search the saved Collection draft using the draft name in search box. The saved drafts can be accessed from the **Draft** tab. The Collection applications, which were saved as draft can also be saved as template after adding all other necessary fields.

To save Collection application as draft:

- 1. Enter the required details in Collection application.
- 2. Click **Save As** and then select **Draft** option.

Save as Draft

Save As Draft	,
The details filled will be saved as a draft which can be accessed from Drafts tab Draft Name	
SAM434	
Save Cancel	

Field Description

 Field Name
 Description

 Draft Name
 Name of the draft.

- 3. In the **Draft Name** field, enter the desired name for the draft.
- Click Save to save the draft. The transaction details are saved as a draft which can be access from the Draft tab. OR

Click **Cancel** to cancel the transaction.

Note: You cannot save Draft or Template with an attached document.

Home



21. View Export Collection - Islamic

Using this option, you can search, view and download the details of the Islamic Export Collection.

You can perform search on the Collection reference number, drawee name, drawer name, Collection amount etc. and view the details of an individual Export Collection. The individual Export Collection details are shown under various tabs. The system provides Export Collection details such as Collection amount, Collection documents, status, and parties to the Collection, bank details, bank instructions, etc. You can also download the Islamic Export Collection list in pdf format.

Note: Whenever the API services are called by the OBDX, then OBTF pass only those incoming and outgoing SWIFT messages details that are flagged as External by the bank in the "Trade Finance Message Type Maintenance" screen.

Pre-Requisites

- User must have a valid login credentials
- User must have certain Export Collection

Workflow



How to reach here:

Dashboard > Toggle menu > Trade Finance > Collection > Export Collection > View Export Collection - Islamic

To view Islamic Export Collection:

1. The **View Export Collection - Islamic** screen appears.

2.Click \forall to filter based on the filter criteria. The Filter overlay screen appears.



View Export Collection - Islamic

📮 Futura Bank		${f Q}$ What would you like to ${f c}$	do today?		Filters
	ort Collect	ion-Islamic			Collection Reference Number
				8.93	Status
Related Party		→			Drawee
Record(s)		Ø			Currency Collection Amount Fron Collection Amount To
Collection Reference \Diamond Number	Customer Reference ≎ Number	Drawee 🗘	Drawer 🗘	Released Against 🗘	Issue Date From
PK2EIBA221102003	qeqe3	MARKS AND SPENCER	GOODCARE PLC	OUTGOING DOCUMENTA	
PK2EIBA221101003	1	RABO BANK	GOODCARE PLC	OUTGOING DOCUMENTA	Customer Reference Number
PK2EUNA221108005		MARKS AND SPENCER	GOODCARE PLC	OUTGOING DOCUMENTA	Apply Cancel Keset

Field Name	Description				
Collection Reference Number	The name of beneficiary party.				
Status	The current status of the Collection.				
	The options are:				
	Active				
	Hold				
	Cancelled				
	Liquidated				
	Closed				
	Reversed				
Drawee	The name of party who is drawee of the Collection.				
Currency	The name of the currency under the Collection.				
Collection Amount From	The start of the Collection amount range used for searching the Collection.				
Collection Amount To	The end of the Collection amount range used for searching the Collection.				
Collection Issuing Date From	The start date of the Collection date range used for searching the Collection.				



Field Name	Description
Collection Issuing Date To	The end date of the Collection date range used for searching the Collection.
Customer Reference Number	The customer reference number for the transaction.

- 3. Enter the filter criteria..
- 4. Click **Apply**.

The **View Export Collection** screen appears with the search results. OR Click **Reset** to reset the search criteria. OR Click **Cancel** to cancel the transaction.

View Export Collection - Islamic – Search Result

View Expor	t Collect	ion-	Islamic							
GOODCARE PLC ***0		-1101	ISIAIIIIC							
			V2 777 777		and a set of the set		46.690			
Related Party			→							
17 Record(s)							√ Filters	⊥ Download ▼	Manage Column	ns
Filter			8							
Collection Reference \diamond Number	Customer Reference Number	٥	Drawee 🗘		Drawer 🗘	Released Against 🗘				
PK2EUNA221108001			MARKS AND SPEN	ICER	GOODCARE PLC	OUTGOING DOCUMEN	TARY USANCE	BILLS NOT UNDER LO	ON ACCEPTANCE	
PK2EUNA221108004			MARKS AND SPEN	ICER	GOODCARE PLC	OUTGOING DOCUMEN	TARY USANCE	BILLS NOT UNDER LO	ON ACCEPTANCE	
PK2EUNA221108005			MARKS AND SPEN	ICER	GOODCARE PLC	OUTGOING DOCUMENT	FARY USANCE	BILLS NOT UNDER LO	ON ACCEPTANCE	2
PK2ESCP221108088			MARKS AND SPEN	ICER	GOODCARE PLC	OUTGOING DOCUMENT	TARY SIGHT B	ILLS NOT UNDER LC O	N PURCHASE	
PK2EUNA221108002			MARKS AND SPEN	ICER	GOODCARE PLC	OUTGOING DOCUMENT	TARY USANCE	BILLS NOT UNDER LC	ON ACCEPTANCE	
PK2ESCP221108058	202312819	418	MARKS AND SPEN	ICER	GOODCARE PLC	OUTGOING DOCUMENT	TARY SIGHT B	ILLS NOT UNDER LC O	N PURCHASE	
PK2ESCP221108065			MARKS AND SPEN	ICER	GOODCARE PLC	OUTGOING DOCUMENT	TARY SIGHT B	ILLS NOT UNDER LC O	N PURCHASE	
PK2ESCP221108073			MARKS AND SPEN	ICER	GOODCARE PLC	OUTGOING DOCUMENT	TARY SIGHT B	ILLS NOT UNDER LC O	N PURCHASE	
PK2ESCP221108081			MARKS AND SPEN	ICER	GOODCARE PLC	OUTGOING DOCUMENT	TARY SIGHT B	ILLS NOT UNDER LC O	N PURCHASE	
PK2ESCP221108086			MARKS AND SPEN	ICER	GOODCARE PLC	OUTGOING DOCUMENT	TARY SIGHT B	ILLS NOT UNDER LC O	N PURCHASE	
PK2ESCP221108087			MARKS AND SPEN	ICER	GOODCARE PLC	OUTGOING DOCUMENT	TARY SIGHT B	ILLS NOT UNDER LC O	N PURCHASE	
							Total Equi	valent Outstanding Am	ount GBP 121,500.0	or



Field Description

Field Name	Description							
Collection	The Collection reference number.							
Reference Number	Displays the link to view the Export Collection details.							
Customer Reference Number	The customer reference number for the transaction.							
Drawee	The name of the drawee of the Export Collection.							
Drawer	The name of the drawer of the Export Collection.							
Release Against	The product name of the Export Collection.							
Transaction Date	The transaction date of the Export Collection.							
Status	The current status of the Collection. The options are: Active Hold Cancelled Liquidated Closed Reversed							
Collection Amount	The Export Collection amount.							
Equivalent Collection Amount	The equivalent Export Collection amount.							
Outstanding Amount	The outstanding amount of the Export Collection.							
Outstanding Equivalent Amount	The outstanding equivalent amount of the Export Collection.							

- Click the required link in the Collection Reference Number column. The View Export Collection screen appears with the details of the selected Export Bill. By default, the View Collection Details– General Collection Details tab appears.
- Click the **Download** icon to download all or selected columns in the Export Collection details list. You can download the list in PDF or CSV formats.Click on the Manage Column icon to setup a column preferences by rearranging or removing columns.

Note: If there is a Relationship pricing maintained for the customer, the same would be reflected in the charges instead of the standard pricing.



21.1 View Export Collection Islamic

 Click View Collection Details tab. OR Click Back to navigate back to previous screen.



View Collection Details

😑 🌹 Futura Bank	Q What would you like to	o do today?		Ô ∞ oc			
GOODCARE PLC ***044							
View Export collection-Islamic GOODCARE PLC ***044				8			
Collection Number PK2ESCP211253506							
View Collection Details	Drawer & Drawee Details Drawer Name		Drawee Name				
Attached Documents Charges & Taxes	GOODCARE PLC Address 12 King Street		MARKS AND SPENCER Address MARGUS2SXXX				
SWIFT Messages	lane no 4 London Country		87 knights street Country United Kingdom Bank Reference Number				
Advice	United Kingdom Application Date 5/5/21 Customer Reference Number		NONE				
Finances	24AUG21 Product Details						
	Payment Type SIGHT Product OUTGOING DOCUMENTARY SIGHT BILLS NOT UNDER LO PURCHASE		Direct Dispatch No Document Attached Yes				
	Avalization/Co-Acceptance Req No Base Date Description 2021-05-05 Maturity Date 5/17/21	uested	Avalized/Co-Accepted No Tenor O Base Date 5/5/21				
	Collection Amount Details						
	Collecting Bank Address Goods & Shipment		Collection Amount GBP 1,000.00				
	Place of Taking in Charge/ Disp. Port of Loading/ Airport of Dep Goods	atch from aarture	Place of Final Destination/ For T Port of Discharge/ Airport of De	ransportation to stination			
	Goods	Description of Good	s Units	Price Per Unit			
	ROLLNGCHAIR	View	10	GBP 100.00			
	Documents						
	Air way Bill Docs	0		0			
	Bill of Lading PACKINGLIST	0		0			
	Incoterms						
	Discount Operation Type						
	Purchase Discount Pricing Reference Nun	nber					
	Financing Amount GBP 10.00						
	Interest Rate 5						
	GBP 0.02						
	Instruction						
	Special Instructions HARITO2,QWN0aW9uIFJI2m Task Level 1,2021-08-24 HARIT02,QWN0aW9uIFJI2m Task Level 1,2021-08-24 Forex Deals						
	Forex Deals						
	Currently, there are no forex	deals attached with this co	intract				
	Back						
	① Displayed Local current	cy amount is indicative and	actual amount may differ.				
	Copyright © 2006, 2023, Oracle and/or it	ts affiliates. All rights reserved. Secu	rityInformation Terms and Conditions				



Field Name	Description
Collection Number	The Islamic export Collection number.
Outstanding Amount	The outstanding amount of the Islamic export collection.
Maturity Date	The maturity date of the Islamic export collection.
Drawer and Drawee Detai	ls
Drawer Name	The name of the drawer of the Islamic Export Collection. He is the creator of Collection.
Address	The address of the drawer of the Islamic Export Collection.
Country	The country of the drawer of the Islamic Export Collection.
Application Date	The date of application of the Islamic Export Collection.
Customer Reference Number	The user provided customer reference number for the transaction.
Drawee Name	The name of the drawee of Collection.
Address	The address of the drawee of the Islamic Export Collection.
Country	The country of the drawee of the Islamic Export Collection.
Bank Reference Number	The user provided bank reference number for the transaction.
Product Details	
Payment Type	 The type of payment associated with the Islamic Collection. it can be: Sight Usance
Direct Dispatch	Indicates whether the bills to be dispatched directly or not.
Product	The product of the Islamic Export Collection.



Field Name	Description
Document Attached	It asks user if documents are a part of Islamic Collection. It can be: • Yes (Documentary) • No (Clean)
Avalization/Co acceptance Requested	Indicates whether bill is to be avalized or not.
Avalized/Co-Accepted	Indicates whether bill is availized/Co-accepted by Collecting Bank.
Tenor	The tenor of the Collection.
Base Date Description	This depicts the base code and its description as fetched from host. It describes what the chosen base date for application is.
Base Date	The date to be considered as base date for Collection application.
Maturity Date	The maturity date of the Islamic Export Collection. It is number of days for the tenor from the base date.
Collection Amount Detail	S
Collecting Bank	The name of the collecting bank.
Address	The address of collecting Bank.
Country	The name of collecting Bank's country.
Collection Amount	The Collection amount with base currency in which Collection is originated.
Goods and Shipment	
Place of Tcaking in Charge/ Dispatch From	The place from where shipment will be done.
Place of Final Destination/ For Transportation to	The place of delivery of goods.
Port of Loading/ Airport of Departure	The place of dispatch or loading on board of the goods.



Field Name	Description
Port of Discharge/ Airport of Destination	The port of discharge of goods.
Goods and Shipment	
Section to add or remove th	e goods for shipment.
Sr No	The serial no of different goods.
Goods	The type of good being shipped has to be chosen.
Description of Goods	The description of goods.
Units	The number of units of the goods.
Price Per Unit	The price per unit of the goods.
Documents	
Document Name	Displays the lists of all the documents required to be represented.
Original (First Mail)	Displays the number "n" out of "m" original documents of the first mail that will be provided to bank.
Copies (First Mail)	Displays the number of copies of the first mail that will be submitted as a set of documents for LC.
Original (Second Mail)	Displays the number "n" out of "m" original documents of the second mail that will be provided to bank.
Copies (Second Mail)	Displays the number of copies of the second mail that will be submitted as a set of documents for LC.
Clause	User can view the default description of clauses by clicking View Clause link.
Discount	
Operation Type	Indicates the operation type required in the contract.
Discounting Reference Number	The discount reference number. This field appears, if the operation type is "Discount".
Financing Amount	The financing amount.



Field Name	Description
Profit Rate	The profit rate
Profit Amount	Displays the description charges applicable.
Instructions	
Special Instructions	Any instructions provided to bank is mentioned here.
Forex Deal	
Forex Reference Number	The deal reference number of the forex deal.
Expiry Date	The expiry date of the bill.
Exchange Rate	The exchange rate for the forex deal.
Sell Amount	The selling amount of the deal.
Buy Amount	The buying amount of the deal.
Linked Amount	The amount to be linked in the forex deal.
Total Selected Deals	Displays the total selected deals.
Total Linked Amount	Displays the total Linked Amount.
Sell Amount	The selling amount of the deal.

- 2. Click ^e more options icon and then:
 - Modify Collection to modify the bills The Modify Islamic Collection screen appears.
 - Initiate Tracers to imitate the tracer. The Tracers screen appears.
- Click Attached Documents tab. The Attached Documents in the View Export Collection -Islamic screen.
 OR

Click Back.

The View Export Collection screen appears.

21.2 Attached Documents

This tab displays the list of all documents uploaded by user. It allows the user to download the attachments done under the selected Islamic Export Collection.



Attached Documents

							Viewer `	✓ ATM & Branch L	ocator	English 🗸
= 🏚 futura bank Search			Q,				411	Welcome, OBDX ma Last login 22 Feb 07:31 PM	aker 🗸	
View Export collec GOODCARE PLC ***044	ction-Islamic	:					Modify Col	lections		
Collection Number PK2EICP211257501	E	Outstanding Ar GBP10,000.00		Maturity Date 19 May 2021						
View Collection Details	Attached	Documents								
Attached Documents	Sr No	Document Id	Document Category	Document Type	Remarks	Action				
Charges & Taxes SWIFT Messages	1 Non Back	7804	DOCUMENT1	Bill_of_lading		Î				
Advice	① Displayed Lo	ocal currency amo	ount is indicative and actual	amount may differ.						
Finances										
	Copyrig	ht © 2006, 2020	, Oracle and/or its affiliates.	All rights reserved. Secu	rityInformation Te	rms and Conditions				

Field Description

Field Name	Description
Sr No	The serial number of the attached document record.
Document ID	Displays the unique identification number for the attached document. Displays the link to download the attached document.
Document Category	Displays the category of the document uploaded.
Document Type	Displays the type of the document uploaded.
Remarks	Displays the notes added, if any, for attaching the document.
Action	Action to be taken that is delete the attached document.

 Click the required link in the Document ID column to download the attached document. OR Click Attach More Documents link to attach more document. The Attach Document overlay screen appears OR

Click $\widehat{}$ to delete the attached document record.

 Click Charges & Taxes tab. The charges and taxes in the View Export Collection -Islamic screen. OR Click Back.

The View Export Collection - Islamic screen appears.



21.3 Charges & Taxes

This tab lists charges, Commission and Taxes against bill.

≡ Infutura bank			Search		Q 40	oc	Welcome, Obdx checkr Last login 8/30/22, 4:35 PM	0
View Export collect	ion-Islamic				ş			
Collection Number PK2EICP211252506		anding Amount 3,000.00	Maturity Date 5/5/21					
View Collection Details	Charges & Taxes							
Attached Documents Charges & Taxes	Account No	Description of Charges	Amount S	plit Amount Borne by You	Split Am	iount Borne	e by Other Party	
SWIFT Messages Advice	Total Charges		GBP 250.00					
Finances	Account No	Description of Taxes	Value Date	Amount		Equ	uivalent Amount	
	No data to display.							
	Back							
	① Displayed Local c	urrency amount is indicative and ac	tual amount may differ.					

View Export Collection – Islamic - Charges & Taxes

Field Name	Description
Charges	
Account No.	Debit account number of the applicant.
Description of Charges	Displays the description charges applicable.
Amount	Displays the amount of charges.
Split Amount Borne by You	Displays the split charge amount which is to be paid by you.
Split Amount Borne by Other Party	Displays the split charge amount which is to be paid by other party.
Total Charges	Displays the total charge amount.
Taxes	



Field Name	Description
Account No.	Debit account number of the applicant.
Description of Charges	Displays the description charges applicable.
Value Date	Displays the value date of the taxes.
Amount	Displays the amount of taxes.
Equivalent Amoun	t Displays the equivalent amount of taxes.
Total Taxes	Displays the total tax amount.
6. Click SWIFT Me The SWIFT Me	essages tab. ssages tab appears in the View Export Collection - Islamic screen.

The SWIFT Messages tab. The SWIFT Messages tab appears in the View Export Collection - Islamic screen. OR Click Back. The View Export Collection - Islamic screen appears. OR Click Cancel to cancel the transaction.

Note: If there is a Relationship pricing maintained for the customer, the same would be reflected in the charges instead of the standard pricing.

21.4 SWIFT Messages

These lists and displays list of all SWIFT messages between both the parties.

= log futura bank search	Q,				φ.	Welcome, OBDX ma Last login 22 Feb 06:36 PM	aker 🗸
View Export collectic GOODCARE PLC ***044	on-Islamic				Modify Col	lections	
Collection Number PK2EICP21125A8VH	Outstanding Amount GBP3,000.00	Maturity Date 05 May 2021					
View Collection Details	SWIFT Messages						
Attached Documents	Message ID Date Description	Sending/Receiving Bank	Message Type	Action			
Charges & Taxes	2732047160476639 11 Jan 2020 Acknowledgement	PREETHI9	768	Download			
SWIFT Messages	Page 1 of 1 (1 of 1 items) K < 1 > H Back						
Advice	Displayed Local currency amount is indicative and a	ctual amount may differ					
Finances	 Displayed Local currency amount is indicative and a 	ctuar amount may differ.					
	Copyright © 2006, 2020, Oracle and/or its affili						



Field Description

Field Name	Description
Message ID	Unique identification number for the message.
Date	Date of sending advice.
Description	The SWIFT message detailed description.
Sending/ Receiving Bank	This displays the name of bank who has sent/received the message.
Message Type	This shows the type of message sent/received such as MT 700, MT 707 etc.
Action	The action to be taken that is to download the SWIFT details.

- 7. Click on the desired Message ID to view the respective SWIFT details. The SWIFT detail appears in popup window along with the event date and description.
- 8. Click the **Download** link against the SWIFT messages to download in selected format like PDF or CSV formats, if required.

21.4.1 SWIFT Messages Details

			Viewer 🗸	ATM/Branch	English ee	UBS 14.3 AT3 Branch 🔌
\equiv (\hat{p} futura bank				Q	<mark>⊳99</mark> Welc	ome, OBDX Checker 🧹 Last login 29 Apr 05:22 PM
View Export collection	n-Islamic					
Collection Number 000A	RP1200760501					
View Collection Details	Message ID	View Swift Message		\times		
1	1122026280710945	Event Date Event Description	2019-03-22T00:00:00 Booking LC or Guarantee Issue	ice		
SWIFT Messages	Page 1 of 1 (1 of 1 items)		÷			
Advice		_				
	Back					
	Copyright © 2006, 2020, Ora	acle and/or its affiliates. All right	s reserved. Security Information Terms and	d Conditions		

	Description	
Event Date Displays the event date.		
Event Description Displays the description of the event.		



Field Name Description

Description The details of the SWIFT message.

a. Click \times to close the window.

Note: Only SWIFT messages in which ACK has been received by bank is being displayed.

9. Click **Advices** tab. The summary of all the Advices being exchanged. OR

```
Click Back.
The View Export Collection - Islamic screen appears.
OR
Click Cancel to cancel the transaction.
```

21.5 <u>Advice</u>

This tab denotes all the Advice being exchanged. It allows the user to view and download the advice generated for the selected Islamic Export Collection.

View Export Collection - Islamic - Advice

						Viewer 🗸	ATM & Branch Locator	English `
≡ @	futura bank Search	Q					come, OBDX maker v	,
	View Export collec	tion-Islamic				Modify Collection	ns	
	Collection Number PK2EICP21125A8VH	Outstanding Amount GBP3,000.00	Maturity 05 May					
	View Collection Details	Advice						
	Attached Documents	Message ID Date	Description	Event Description	Action			
	Charges & Taxes	1432011320278972	Debit Advice Debit Advice	Initiation of a BC Contract	Download			
	SWIFT Messages	Page 1 of 1 (1-2 of 2 items) K < 1						
	Advice	Back						
	Finances	① Displayed Local currency amount is indicative	/e and actual amount may d	iffer.				
								<u></u>
		Copyright © 2006, 2020, Oracle and/o	r its affiliates. All rights reser	ved. SecurityInformation Term	s and Conditions			

Field Name	Description
Message ID	Unique identification number for the message.
Date	Date of sending advice.
Description	The detail description of advice.
Event Description	Displays the description of the event.



Field Name	Description
Action	The action to be taken that is to download the advice details.

- 10. Click on the desired Message ID to view the respective advice details. The advice detail appears in popup window along with the event date and description.
- 11. Click the Download link against the advice to download in selected format like PDF or CSV formats, if required.

Advice Details

					Viewer 🗸	ATM/Branch	English `	
🗏 🕼 futura bank			Q		Welcome,	Acme Corporation I Last login 24 Fel	Checker 🗸	
View Export collection	-Islamic							
Collection Number PK1ESCP200112001		View Advice	,					
View Collection Details	Advice	Event bate 01 Jan 2014 Event bescription Liquidation of a BC Contract DBIT ADVICE — DATE BRANCHDATE PACE: PG CUSTOMER NAME ADDRESS1 ADDRESS2 ADDRESS3 ADDRESS4 PAGE: PG CUSTOMER ID:: CUSTOMER ACCOUNT ACCOUNT OUR REFERENCE NO: CONTRACTREPOL USER REFERENCE NO: USERREFNO WE HAVE EXECUTED TH	an Unite WT Description Liquidation of a BC Contract BIT ADVICEDATE BRANCHDATE PAGE: PG CUSTOMER-NAME ADDRESS1 ADDRESS2 DADRESS4 ADDRESS4 PAGE: PG CUSTOMER 10: CUSTOMER ACCOUNT: ACCOUNT OUR					
Charges & Taxes SWIFT Messages	Messa 14320	DELOWING TRANSACTION ON YOUR BEHALF:		Action	bad			
Advice	14320 Page 1	authorized signatory		ıtract	Downlo	ad		
		Copyright © 2006, 2020, Oracle and/or its affiliates. All rights reserved. Security Information Terms and Conditio	ns					

Field Description

Field Name	Description	
Event Date	Displays the event date.	
Event Description	Displays the description of the event.	
Description	The details of the advice.	

- c. Click \times to close the window.
- 12. Click **Back**. The **View Export Collection** screen appears. OR Click **Cancel** to cancel the transaction.

21.6 Finances

This denotes all the linked finances account with the corresponding Finance amount.

13. Click **Finances** tab. The summary of all the linked finances account along with the amount appears.



OR Click **Back**. The **View Export Collection - Islamic** screen appears. OR Click **Cancel** to cancel the transaction. The **Dashboard** appears.

View Export Collection - Islamic - Finances

				Viewer V ATM & Branch Locator English
≡ @	futura bank Search	Q		Last login 22 Feb 07:31 PM
	View Export collect GOODCARE PLC ***044	tion-Islamic		Modify Collections
	Collection Number PK2EICP211257501	Outstanding Amount GBP10,000.00	Maturity Date 19 May 2021	
	View Collection Details Attached Documents	Finances Loan Account No	Loan Amount	
	Charges & Taxes	xxxxxxxxxxxxx0101		
	SWIFT Messages	Back		
	Finances	① Displayed Local currency amount is indicative	and actual amount may differ.	
		Copyright © 2006, 2020, Oracle and/or its a	ffiliates. All rights reserved. SecurityInformation Terms and Condit	ions

Field Description

Field Name	Description
Finance Account No.	The linked finances account.
Finance Amount	The finance amount of the linked finance account.

<u>Home</u>



22. Modify Collection - Islamic

Using this option, you can modify the details of existing Export Collection in the application. You can search the required export Collection using different search criteria and download the Export Collection list in different file formats.

Pre-Requisites

- User must have a valid corporate party Id and login credentials in place
- At least a single export Collection should exist for the party ID and party must having view rights for it

How to reach here:

Dashboard > Toggle menu > Trade Finance > Collection > Export Collection > Modify Collection - Islamic > Modify Islamic Collection

To modify the Collection:

- 1. The **Modify Islamic Collection** screen appears.
- 2. Click \checkmark to filter based on the filter criteria. The Filter overlay screen appears.

Modify Islamic Collection

😑 🛢 Futura Bank	Q What	would you like to do t	oday?	Filters ×
↑ Modify Is GOODCARE PLC	lamic Collectio	on		Collection Reference Number
Related Party				Drawee
85 Record(s)				Currency Collection Amount From Collection Date From Collection Date To
Filter Collection Reference O Number	Drawee 🗘	♥ Drawer ≎	Released Against 🗘	Apply Cancel Reset
PK2EUNA221108005	MARKS AND SPENCER	GOODCARE PLC	OUTGOING DOCUMENTARY USANCE BILLS	
PK2ESCP221108077	MARKS AND SPENCER	GOODCARE PLC	OUTGOING DOCUMENTARY SIGHT BILLS NO	Hey, I am here to help if you
PK2EUNA221108002	MARKS AND SPENCER	GOODCARE PLC	OUTGOING DOCUMENTARY USANCE BILLS	need it!

Field Name	Description
Collection Reference Number	The Islamic Export Collection reference number.
Drawee	The name of drawee. He is the receiver of Islamic Collection.



Field Name	Description
Currency	The name of the currency under the Collection.
Collection Amount From	The start of the Islamic Collection amount range used for searching the Collection.
Collection Amount To	The end of the Islamic Collection amount range used for searching the Collection.
Collection Date From	The start date of the Islamic Collection date range used for searching the Collection.
Collection Date To	The end date of the Islamic Collection date range used for searching the Collection.
3. From the Drawer list	, select the appropriate option. Displays the all-party name mapped to

- 3. From the **Drawer** list, select the appropriate option. Displays the all-party name mapped to user.
- 4. Click Search. The Modify Islamic Collection screen appears with the search results. OR Click Reset to reset the search criteria.

Modify Islamic Collection – Search Result



↑ Modify Isla GOODCARE PLC ***0	mic Collection			
Related Party		→		
63 Record(s)			▼ Filters ↓ Download ▼	Manage Colum
Filter		8		
Collection Reference ≎ Number	Drawee 🗘	Drawer 🗘	Released Against 🗘	Transaction Date
PK2EUNA221108005	MARKS AND SPENCER	GOODCARE PLC	OUTGOING DOCUMENTARY USANCE BILLS NOT UNDER LC ON ACCEPTANCE	4/20/2022
PK2ESCP221108077	MARKS AND SPENCER	GOODCARE PLC	OUTGOING DOCUMENTARY SIGHT BILLS NOT UNDER LC ON PURCHASE	4/20/2022
PK2EUNA221108002	MARKS AND SPENCER	GOODCARE PLC	OUTGOING DOCUMENTARY USANCE BILLS NOT UNDER LC ON ACCEPTANCE	4/20/2022
PK2ESCP221108058	MARKS AND SPENCER	GOODCARE PLC	OUTGOING DOCUMENTARY SIGHT BILLS NOT UNDER LC ON PURCHASE	4/20/2022
PK2ESCP221108073	MARKS AND SPENCER	GOODCARE PLC	OUTGOING DOCUMENTARY SIGHT BILLS NOT UNDER LC ON PURCHASE	4/20/2022
PK2ESCP221108081	MARKS AND SPENCER	GOODCARE PLC	OUTGOING DOCUMENTARY SIGHT BILLS NOT UNDER LC ON PURCHASE	4/20/2022
PK2ESCP221108086	MARKS AND SPENCER	GOODCARE PLC	OUTGOING DOCUMENTARY SIGHT BILLS NOT UNDER LC ON PURCHASE	4/20/2022
PK2ESCP221108090	MARKS AND SPENCER	GOODCARE PLC	OUTGOING DOCUMENTARY SIGHT BILLS NOT UNDER LC ON PURCHASE	4/20/2022
PK2ESCP221108057	MARKS AND SPENCER	GOODCARE PLC	OUTGOING DOCUMENTARY SIGHT BILLS NOT UNDER LC ON PURCHASE	4/20/2022
PK2ESCP221108059	MARKS AND SPENCER	GOODCARE PLC	OUTGOING DOCUMENTARY SIGHT BILLS NOT UNDER LC ON PURCHASE	4/20/2022
PK2ESCP221108069	MARKS AND SPENCER	GOODCARE PLC	OUTGOING DOCUMENTARY SIGHT BILLS NOT UNDER LC ON PURCHASE	4/20/2022
PK2ESCP221108053	MARKS AND SPENCER	GOODCARE PLC	OUTGOING DOCUMENTARY SIGHT BILLS NOT UNDER LC ON PURCHASE	4/20/2022

Field Description

Field Name	Description
Collection Reference Number	The Islamic Collection reference number. Displays the link to view the Islamic Export Collection details.
Drawee	The name of the drawee of the Islamic Export Collection.
Drawer	The name of the drawer of the Islamic Export Collection.
Release Against	The product name of the Islamic Export Collection.
Transaction Date	The transaction date of the Islamic Export Collection.
Collection Amount	The Islamic Export Collection amount.
Equivalent Collection Amount	The equivalent Islamic Export Collection amount.

5. Click the **Download** icon to download the collection list. You can download the list in PDF or CSV formats.



- 6. Click on the Manage Column icon to setup a column preferences by rearranging or removing columns.
- Click the required link in the Collection Reference Number column. The Modify Collection details screen appears with the details of the selected Export Collection. By default, Discount tab appears.

Note: If there is a Relationship pricing maintained for the customer, the same would be reflected in the charges instead of the standard pricing.

22.1 Modify Islamic Collection - Discount



😑 🌹 Futura Bank	Q What would you like	Û 😁 OC	
↑ Modify Islamic GOODCARE PLC ***(Collection 044		View Collection Detail
Party Name GOODCARE PLC	Collection Reference No PK2IINC21125A6Y1	Product Name INCOMING SIGHT BILLS NOT UNDER LC COLLECTION	Collection Amount USD 1,000.00
⊘Settlement Detai	Base Date 5/5/21 Tenor		Limits
⊘Forex Deals	0		GOODCARE PLC
⊘Charges	Pay with collateral Pay with collateral		
⊘Attachments	based on the available infor	est to process and initiate a finance, mation. This request does not g passed. Please contact Bank for e Requested Back	Hep (
	Copyright © 2006, 2023, Oracle and/	/or its affiliates. All rights reserved. SecurityInformation Terr	ns and Conditions

Modify Islamic Collection - Discount

Field Name	Description
Party Name	The name of the applicant is displayed.
Collection Reference Number	The export collection reference number.
Product Name	The export LC product name under which the LC is created.
Collection Amount	Displays the amount of the export Collection.
Operation Type	Indicates the operation type required in the contract.
	The options are:
	Discount
	Free of Payment
	When Discounting required is No and the existing operation type for application is one of these Acceptance, Collection or Negotiation, user can indicate if they wants Free of Payment or not



Field Name	Description				
Do you wish to apply for Discounting	Indicates the option, whether to apply for discounting or not.				
Discounting	The discount reference number.				
Reference Number	This field appears if the operation type is "Discount".				
Financing Amount	The financing amount.				
Below fields appear if	you click the Fetch Profit button.				
Profit Rate	The slider to increase or decrease profit rate.				
	This field appears, if the operation type is "Discount".				
Profit Rate	The profit rate.				
Profit Amount	Displays the Profit Amount applicable.				
Avalization/Co	The option allows the user to select if the bill is to be avalized.				
acceptance Requested	The options are:				
Requested	• Yes				
	• No				

- 8. In the **Do you wish to apply for Discounting** field, select the appropriate option.
- 9. If you select **Yes** option:
 - a. In the **Discounting Reference Number** field, enter the discounting reference number.
 - b. In the Financing Amount field, enter the financing amount.
 - c. Click Fetch Profit. The Profit Rate and Profit Amount field appears. OR
 Click Reset to clear the entered details.
 - d. Move the **Profit Rate** slider to increase or decrease the profit rate.
 - e. In the Avalization/Co acceptance Requested field, select the appropriate option.

10. Click Next to save the details entered and proceeds to next level of details.

Click **Cancel** to cancel the transaction, The Dashboard appears.

OR

OR

Click **Back** to go back to previous screen.

22.2 Modify Islamic Collection – Forex Deals

This tab allows the user to link forex deals. This tab allows the corporate user to provide a Deal Reference Number and the FX rate on the screen, when they do not have any pre-booked deal to be used or an existing deal. The user can pass these details to the bank.



Bill settlement using deal is available to maker and approver users in maker activity log and pending approval details section to re-initiate and approve the transactions respectively.

futura bank				Search		Q	Q 709	ОМ	Branch Locator Engli Welcome, OBDX make Last login 11/21/22, 4:24 PM
Modify Islamic C	ollection							Vie	ew Collection Details
GOODCARE PLC	***044								
Party Name GOODCARE PLC	Collection Reference No PK2EFP1211610003		Product Name OUTGOING DOCUMENTARY MULTI TENOR BILLS NOT UNDER LC ON COLLECTION		Collection Amount USD 1,000.00				
C Discount	Forex De	als							
⊖ Forex Deals	Deal Refer	ence Number	Exchange Rate						
⊘ Charges									
⊘ Attachments	Link Forex	Deals			Search				Q,
	Total Colle	ection Amount							USD 1,000.00
	Forex Refe Number	rence o	Expiry Date 🗘	Exchange Rate 🗘	Sell Amount 🗘	Buy Am	iount 0	Link	ed Amount 🗘
	D PK2	2FXF1200764512	6/30/21	1.33	GBP 75,187.97	USD 100	0,000.00		
	П рка	2FXF1200767005	9/24/21	1.43	GBP 286,000.00	USD 40	8,980.00		
	D PK2	2FXF1200767007	8/27/21	1.43	GBP 699.30	USD 1,0	00.00		
	D PK3	2FXF1200766507	7/29/21	1.43	GBP 97,202.80	USD 139	9,000.00		
	Total Sele O	ected Deals							Total Linked Amount USD 0.00
	Next	Cancel	ack						9

Modify Islamic Collection – Forex Deals

Field Name	Description
Deal reference Number	The deal reference number of the forex deal to be entered, when pre-booked deal is not available or the user do not want to use an existing deal.
Exchange Rate	The exchange rate for the forex deal.
Total Collection Amount	Displays the total collection amount.
Forex Reference Number	The deal reference number of the collection.



Field Name	Description
Expiry Date	The expiry date of the collection.
Exchange Rate	The exchange rate for the collection.
Sell Amount	The selling amount of the deal.
Buy Amount	The buying amount of the deal.
Linked Amount	The linked amount of the forex deal.
Total Selected Deals	Displays the total selected deals.
Total Linked Amount	Displays the total Linked Amount.

- 11. In the **Deal Reference Number** field, enter the deal reference number.
- 12. In the Exchange Rate field, enter the exchange rate.
- 13. Enter the **Forex Reference Number** in the search field and click . The searched Deal Reference Number record details appear. OR

Click the check box to select the required searched Deal Reference Number record.

- 14. In the Linked Amount field, enter the linked amount.
- 15. Click Next to save the details entered and proceeds to next level of details. OR Click Cancel to cancel the transaction, The Dashboard appears. OR Click Back to go back to previous screen.

22.3 <u>Modify Islamic Collection - Charges, Commission &</u> <u>Taxes</u>

This tab lists charges and Taxes against collection.

 Click Charges & Taxes tab. The charges and taxes in the Modify Islamic Collection screen. OR

Click Back. The Modify Islamic Collection screen appears.



≡ III futura bank		Search	<u>~</u> (@	Welcome, Obdx checker Last login 9/2/22, 10:45 PM
Modify Collection GOODCARE PLC *	**044			View Collection Details
Party Name GOODCARE PLC	Collection Reference No PK2EIBA211253504	Product Name OUTGOING DOCUMENTARY USANCE BIL LC ON ACCEPTANCE		on Amount 0,000.00
S Discount	Charges, Comm	nissions & Taxes		
Forex Deals	Charges			
⊙ Charges	Account No	Description of Charges		Amount
⊘ Attachments	20000000000	•		
	Balance GBP 1,000,000,000	IB COURIER FEES		GBP 100.00
	200000000000	1039 BILL OPENING FEES		GBP 800.00
	Balance GBP 1,000,000,00	0,000,000,000.00		
	Balance	IB SWIFT FEES		GBP 150.00
	GBP 1,000,000,00	0,000,000,000.00		
	Total Charges			GBP 1,050.00
	Taxes			
	Account No	Description of Taxes		Amount
	70000000000	1039 • BCTAX2		GBP 2.00
	Total Taxes			GBP 2.00
	Next Cance	el Back		

Modify Islamic Collection - Charges, Commission & Taxes

Field Name	Description
Charges	
Account No	Debit account number of the applicant.
Balance	The balance in the debit account.
Description of Charges	Displays the description of charges applicable.
Amount	Displays the amount of charges.
Total Charges	Displays the total charge that will be levied in the transaction.
Taxes	
Account No.	Debit account number of the applicant.



Field Name	Description
Balance	The balance in the debit account.
Description of Taxes	Displays the description of taxes applicable.
Amount	Displays the amount of taxes.
Total Taxes	Displays the total taxes that will be levied in the transaction.
Commissions	
Account No.	Debit account number of the applicant.
Balance	The balance in the debit account.
Description of Commissions	Displays the description of commissions applicable.
Commission for	Displays the all commissions charged by bank.
Percentage	Displays the percentage of collection charged as commission.
Amount	Displays the amount of commission.
Total Commissions	Displays the total commissions that will be levied in the transaction.

17. From the Account No list, select the applicant account.

18. Click **Next** to save the details entered and proceeds to next level of details.

OR Click **Cancel** to cancel the transaction, The Dashboard appears.

OR

Click **Back** to go back to previous screen.

Note: If there is a Relationship pricing maintained for the customer, the same would be reflected in the charges instead of the standard pricing.

22.4 Modify Islamic Collection - Attachments tab

Displays the list of documents attached under the Islamic Export Collection application. User can add multiple documents though it should be under the specified limits and supported formats.



			Viewer 🗸 🛛 ATM & Branch Locato	or English 🗸
≡ no futura bank search.	Q,		Welcome, OBDX maker Last login 22 Feb 07:58 PM	\sim
Modify Islamic Co GOODCARE PLC				
Party Name GOODCARE PLC	Collection Reference No PK2EICP21125A8HL ACTIVE	Product Name OUTGOING DOCUMENTARY SIGHT BILLS NOT UNDER LC ON PURCHASE	Collection Amount GBP9,000.00	
⊘ Discount ● Forex Deals ● Charges ⊘ Attachments	LetterofCredit.txt Upload Delete	rs. T than 5 MB. Supported Tiles: JPEG. , PNG., DOC, PDF. , TXT., ZIF. Multiple Files can be up GUARANTEE V Aadhar Card V Add Remarks	sloaded at a time.	
	I accept the Terms & Cancel	Back		
	Copyright © 2006, 2020, Oracle an	d/or its affiliates. All rights reserved. [SecurityInformation] Terms and Condition	ans	

Modify Islamic Collection - Attachments tab

Field Name	Description		
Drag and Drop	Click to browse and select the file to be uploaded or drag and drop the file to be uploaded.		
Document	Displays the attached documents.		
Attached	Displays the link to download the attached document.		
Document Category	Displays the category of the document uploaded.		
Document Type	Displays the type of the document uploaded.		
Add Remarks	Displays the notes added, if any, for attaching the document.		
	Click the icon to remove the attached document-		
Save as Template	s Template Options to save the transaction as template.		
	The options are:		
	• Yes		
	• No		



Fie	eld Name	Description
Access Type		Indicates the type of access for the template.
		The options are:
		Public
		Private
		This field is enabled if the Yes option is selected in Save as Template.
Те	emplate Name	The name using which template is stored and can be used in future.
19.		Drop to browse and select the required document present on your computer. Sument popup window appears.
20.	Select the requir	ed document present on your computer to upload.
21.	Click Upload to attached docum	upload document. The Attach Documents tab appears along with list of ents.
	OR	nove the attached document.
		to delete all the attachments.
	f. In the Save template.	as Template field, select Yes, if you want to save the transaction as
	g. If you select	Yes,
	iv. In the /	Access Type field, select the appropriate option.
	v. In the T	Femplate Name field, enter the name of the template.
22.	Select the Term	s and Conditions check box to accept the Terms and Conditions.
23.	Click Preview D	raft Copy to have a preview of draft.
24.	appears. OR	ne transaction is saved and the Modify Islamic Collection – Review screen
	Click Back to go OR	back to previous screen.
		cancel the transaction, The Dashboard appears.
25.	The review scree Verify the details OR	en appears. s, and click Confirm .
	OR	back to previous screen.
_		cancel the transaction. The Dashboard appears.
26.	The success me transaction.	essage appears along with the reference number. Click OK to complete the

Home



23. View Islamic Inward Guarantee/Stand By LC

Using this option, you can view existing Islamic Inward guarantees in the application.

A guarantee from a lending institution ensures that the liabilities of a debtor will be met. In other words, if the applicant fails to fulfill a commitment, the lending institution will cover it. A Bank Guarantee enables user to show more credibility while doing business.

This option allows you to search for guarantees based on a certain search criterion. It allows you to view a list of Islamic Bank Guarantees (also called Inward Guarantee) for the selected customer. Details of an individual guarantee can be viewed and Exported in various formats.

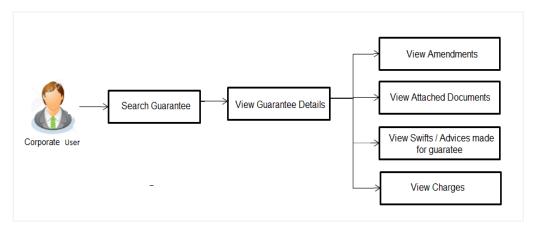
Note1: This transaction is also available in mobile application.

Note2 : Whenever the API services are called by the OBDX, then OBTF pass only those incoming and outgoing SWIFT messages details that are flagged as External by the bank in the "Trade Finance Message Type Maintenance" screen.

Pre-Requisites

- User must have a valid corporate party Id and login credentials in place
- At least a single Inward Guarantee should exist for the party ID and party must having view rights for it

Workflow



How to reach here:

Dashboard > Toggle menu > Trade Finance > Bank Guarantee > Inward Bank Guarantee > View Bank Guarantee/Stand By LC – Islamic

To view Islamic Inward guarantee:

- 1. The View Islamic Inward Guarantee/Stand By LC screen appears.
- 2. Click \forall to filter based on the filter criteria. The Filter overlay screen appears.

View Islamic Inward Guarantee/Stand By LC - Search



≡	📮 Futura Bank	Q What wou	ıld you like to do today?		Filter	×
Ŷ	View Islamic In	ward Guarante	e/Stand By LC		Applicant Name Trade Customer1	
	GOODCARE PLC ***044				Inward Guarantee Status Active	•
	List of Recently Issued In	ward Guarantee			Issuing Bank	
	Related Party	→		Q s	Issuing Bank Reference No.	
	Guarantee ≎ Number	Applicant Name 🗘	Beneficiary Name 🗘	Issue Date	Undertaking Amount	
	PK2GUAD211250502	MARKS AND SPENCER	GOODCARE PLC	5/5/21	From	
	PK1GUAD211254501	Trade Indiv 1	NATIONAL FREIGHT CORP	5/5/21		
	PK1GUAD211254502	Trade Indiv 1	NATIONAL FREIGHT CORP	5/5/21	То	
	PK2GUAD21125A6KA	MARKS AND SPENCER	GOODCARE PLC	5/5/21	Issue Date	i
	PK1GUAD211254001	Trade Indiv 1	NATIONAL FREIGHT CORP	5/5/21	То	Ē
	PK2GUAD21125A6KG	MARKS AND SPENCER	GOODCARE PLC	5/5/21	10	
					Expiry Date	Ë
					То	
					Apply Cancel Clear	

Field Name	Description		
Applicant Name	This is the name of corporate who has made the Islamic Inward guarantee in favour of Beneficiary.		
Inward Guarantee Status	The current status of the Islamic Inward Guarantee. The options are: Active Hold Cancelled Reversed Closed		
Issuing Bank	The name of the bank that have issued the Islamic guarantee.		
Issuing Bank Reference No.	The reference number of the issuing bank.		
Currency	The name of the currency under the guarantee.		
Undertaking Amount From	The start of the amount range used for searching the Islamic Inward Guarantee along with currency.		



Field Name	Description
Undertaking Amount To	The end of the amount range used for searching the Islamic Inward Guarantee.
Issue Date	The issue date range of the Islamic Inward Guarantee.
Expiry Date	The date range in which the Islamic Guarantee expires to fine tune the search results.
•••	cant Name field, enter the name of the applicant who has made the Inward favour of Beneficiary.

- 4. From the **Inward Guarantee Status** list, select the appropriate status of the Inward Guarantee.
- 5. In the Issuing **Bank** field, enter the name of the issuing bank.
- 6. In the **Issuing Bank Reference Number** field, enter the name issuing bank reference number.
- 7. In the **Undertaking Amount From To** field, enter the amount range to search the Inward Guarantee.
- 8. From the **Issue Date** field, select the issue date range from the date calendar to search the Inward Guarantee.
- 9. From the **Expiry Date** field, select the expiry date range from the date calendar to search the Inward Guarantee.
- 10. Click Apply.

The **View Islamic Inward Guarantee** screen appears with the search results. OR

Click $\ensuremath{\textbf{Cancel}}$ to cancel the transaction. The $\ensuremath{\textbf{Dashboard}}$ appears. OR

Click **Clear** to clear the search criteria.



↑ View Islam	nic Inward Guar	antee /Stan					un sen literatio	
GOODCARE PLC ***		anteerstan						
			CALL & MARKEN	A 165 MARK				
Related Party		→						
168 Record(s)					V	Filters	Download 👻 🔟	Manage Column
Filter		8						
riter		Ø	Customer					Equivalent
Guarantee 🗘 Number	Applicant Name 🗘	Beneficiary 🔶 Name	Reference Number	Issue 🗘 Date	Date of Strain S	Status 🗘	Undertaking Amount	Undertaking Amount
PK2GUAD221105512	MARKS AND SPENCER	GOODCARE PLC		4/20/2022	4/20/2025	Active	GBP 10,000.00	GBP 10,000
PK2GUAD221105518	MARKS AND SPENCER	GOODCARE PLC	1122	4/20/2022	11/28/2022	Active	GBP 200.00	GBP 200
PK2GUAD221105515	MARKS AND SPENCER	GOODCARE PLC	1122	4/20/2022	4/20/2025	Active	GBP 110.00	GBP 110
PK2GUAD221105523	MARKS AND SPENCER	GOODCARE PLC		4/20/2022	4/20/2025	Closed	AED 1,000	GBP 238
PK2GUAD221105530	MARKS AND SPENCER	GOODCARE PLC	1122	4/20/2022	12/28/2022	Active	GBP 100.00	GBP 10
PK2GUAD221105532	MARKS AND SPENCER	GOODCARE PLC	1122	4/20/2022	12/28/2022	Active	GBP 100.00	GBP 10
PK2GUAD221105525	MARKS AND SPENCER	GOODCARE PLC	1122	4/20/2022	4/20/2025	Active	GBP 100.00	GBP 10
PK2GUAD221105544	MARKS AND SPENCER	GOODCARE PLC	1122	4/20/2022	12/28/2022	Active	GBP 100.00	GBP 100
PK2GUAD221105561	MARKS AND SPENCER	GOODCARE PLC	1122	4/20/2022	12/28/2022	Active	GBP 100.00	GBP 100
PK2GUAD221105556	MARKS AND SPENCER	GOODCARE PLC	1122	4/20/2022	4/20/2025	Active	GBP 100.00	GBP 10
PK2GUAD221105569	MARKS AND SPENCER	GOODCARE PLC	1122	4/20/2022	11/28/2022	Active	GBP 200.00	GBP 20
PK2GUAD221105582	MARKS AND SPENCER	GOODCARE PLC	1122	4/20/2022	11/28/2022	Active	GBP 200.00	GBP 20
PK2GUAD221105583	MARKS AND SPENCER	GOODCARE PLC	1122	4/20/2022	12/28/2022	Active	GBP 100.00	GBP 100
					To	al Equivalent	Outstanding Amount (SBP 1.074.954.3

View Islamic Inward Guarantee/Stand By LC – Search Result

Field Description

Field Name	Description
Guarantee Number	The Inward Guarantee number. Displays the link to view details of the Inward Guarantee.
Applicant Name	Displays the name of the applicant who has made the Inward guarantee in favour of Beneficiary.
Beneficiary Name	Displays the name of beneficiary i.e. the name of customer for whom the guarantee was taken.
Issue Date	Displays the date on which the Guarantee was issued.
Issuing Bank	The name of the bank that have issued the guarantee.
Issuing Bank Reference Number	The reference number of the issuing bank.



Field Name	Description
Date Of Expiry	Displays the date on which the Guarantee will get expired.
Status	Displays the current status of the Inward Guarantee.
	The status could be:
	Active
	Hold
	Cancelled
	Reversed
	Closed
Undertaking Amount	Displays the currency and amount of the Inward Guarantee application.
Equivalent Undertaking Amount	Displays the equivalent currency and amount of the Inward Guarantee application.
Outstanding Amount	Displays the undrawn amount of the Inward Guarantee.
Equivalent Outstanding Amount	Displays the equivalent undrawn amount of the Inward Guarantee.
Transaction Type	Displays the transaction type of transaction.
Total Equivalent Outstanding Amount	Displays the total outstanding equivalent amount in local currency.
Claims	Displays the amount utilized under the guarantee.
Claim	
The below fields c	lisplayed when user clicks on <u>Claim</u> number below Claim column.
Claim Number	Displays the claim number.
Date	Displays the date of the claim.
Description	Displays the description about claim.
Amount	Displays the claim amount.



Note: If there is a Relationship pricing maintained for the customer, the same would be reflected in the charges instead of the standard pricing.

11. Click the required link in the **Guarantee Number** column.

The **View Islamic Inward Guarantee** screen appears with the details of the selected Inward guarantee.

By default, the **View Guarantee Details** tab appears.

OR

Click the **Download** icon to download all or selected columns in the Inward Guarantee details list. You can download the list in PDF or CSV formats.

12. Click View Guarantee Details tab.

23.1 View Islamic Inward Guarantee - View Guarantee Details



File Vision 2000/101/2000 (model) Maturiy Gale Construct Amount Product Maturiy Gale Ver Glassifiere Details Maturiy Gale Second Secon	iow Inward Islamic (Suarantee			
P20200110000000000000000000000000000000					
P2C0200111202 TesmV/21CB 123000Isoth Cape Local Analysis of Cape Local	1.4.4.4.4	NA MARANA			
vocume texturevocume textureNotableAracherNotableNotableAracher do marineNotableNotableAracher do marine					
AmminumNameNameAndra documentsNameNameAreas <td>PK2GUAI211252007 ACTIVE</td> <td>12/1/21</td> <td>GBP 3,500.00</td> <td>Islamic Export LC - advising of Guarantee.</td> <td></td>	PK2GUAI211252007 ACTIVE	12/1/21	GBP 3,500.00	Islamic Export LC - advising of Guarantee.	
Alzaheri Norme Markes AND SPECER Second Markes AND SPECER WIT Messages Courty Courty Courty Alves Courty Courty Courty Alves Second Parket Courty Courty Alves Finance Appletations System Second Parket Courty Alves Second Parket Second Parket Second Parket Alves Sec	View Guarantee Details	View Guarantee Details			
Anderson temApplicant temAmplicant temAmplicant temAmplicant temAmplicant temAmplicant temAmplicant temCODOLATE ICLLinkagenAdverse	Amendments				
Linkages Adversa Adversa Adversa Charges, Commissions & Jones Convery Convery SWFT Messages Convery Convery Advices Convery Convery Advices From of Understaling Convery SWFT Messages Convery Convery Advices From of Understaling Convery SWFT Messages From of Understaling Convery Advices From of Understaling Converse SWFT Messages From of Understaling Converse Advices From of Understaling Converse SWFT Messages From of Understaling Converse Advices From of Understaling Converse SWFT Messages From of Understaling Converse Advices From of Understaling Converse SWFT Messages From of Understaling Converse Advices From of Understaling Converse SWFT Messages From of Understaling Converse Advices From of Understaling Converse Operational Converse From of Understaling Converse Operational Converse From of Understaling Converse Operational Converse From of Understalin	Attached Documents	Applicant Name			
Theorem commissions is may be for the problem is the second of the	Linkages	Address		Address	
SWIT Messages Contry Contry Advices Promote of Application Controls Provide of Application Controls Provide of Application Controls Advices Promote Understating Provide of Application Controls Provide of Application Controls Advices Provide of Application Controls Provide of Application Controls Provide Of Application Controls Advices Provide of Application Controls Provide Of Application Controls Provide Of Application Control Controls Advices Provide Of Application Control Controls Provide Of Application Control Control Controls Advices Provide Of Application Control Contro	Charges, Commissions & Taxes			lane no 4	
Advices 9/5/1 notesting Permed Understating Guarantes Permed Understating Guarantes Control Guarantes Others Guarantes Others <td>SWIFT Messages</td> <td></td> <td></td> <td>Country</td> <td></td>	SWIFT Messages			Country	
Guarantee Guarantee Guarantee Guarantee Gibre Guarantee Guarantee Guarantee Guarantee Gibre Guarantee Guarantee Gibre Guarantee Guarantee Guarantee </td <td>Advices</td> <td>5/5/21</td> <td></td> <td></td> <td></td>	Advices	5/5/21			
Other Guarance Bindown Main Dirac Sint Code Torus And Bank Sint Code Torus And Dank K No Torus 		Form of Undertaking		Islamic Export LC - advising of Guarantee.	
Jame Sinconing PartySee Solution Solution 					
Binstructing Party Service to Receiver information PADD DANK, NADD DANK, ADD DANK, Construction Particle Very claims Particle Very claims Particle Commitment Details Social Constructions and information DOI 04 Diverse fragment information DOI 044 Social Constructions and information DOI 044 Particle Social Constructions and Particle Data Doi 044 Particle Social Constructions and Diverse training Law and/or Place of Justicettion Particle Social Constructions and Undertaking Terms and Conditions Doi 044 Particle Social Constructions Particle Social Constructions <td></td> <td></td> <td></td> <td></td> <td></td>					
22 Sender to Receiver Information Surf Code RABO DANNS, NL 24 Committeent Details Applicant Contract Reference No Effective Date Sord 200044 5/5/21 200045 Sofder Table Answert Information Sofder Table Answert Information Sofder Table Answert Information Contraction Decoments and Undertaking Terms and Conditions Resentation Documents and Undertaking Terms and Conditions Parameter Inductors Sofder Sofder Contract Reference No Sofder Sofder Contract Reference No Sofder Sofder Contract Reference No Contraction Documents and Undertaking Terms and Conditions Parameter Inductors Sofder Sofder Contract Reference No Sofder Contract Contract Reference No Contraction Instructions Parameter Inductors Sofder Contract Reference No Sofder Contract Reference No Sofder Contract Reference No Sofder Contract Reference No Parameter Inductors Sofder Contract Reference No Sofder Contract Extension Nost Extension No Sofder Contract Extension No Sofder Contreference No Sofder Contract Extension No Sofder Contract		51			
Number of the second		72Z		Swift Code	
Verv clams Commitment Details Applicant Contract Reference No 297,21 2004 290 Undertaking Amount 290 GP 5,500.00 290 700 290 700 290 741 200 741 200 741 200 741 200 741 200 741 200 741 200 741 200 741 200 741 200 741 200 741 200 741 200 741 200 741 200 742 200 743 200 744 200 745 200 744 200 745 200 746 200 747 200 748 200 749 200 749 200 749 200		Sender to Receiver Informat	ion	RABO BANK NL	
Commitment Details Effective Date 5/5/21 20 300				57A Advising Through Bank	
Applicant Contract Reference No O101644Effective Date 57/2132 Durder traking Amount GPP 3,500.00390 Additional Amount Information GPP 3,500.0070 Charges490 Tenset indicator No74 Coverning Law and/or Place of Jurisdiction490 Tenset indicator Underlying Transaction Details84 Coverning Law and/or Place of Jurisdiction59. Underlying Transaction Details70 Charges59. Underlying Transaction Details70 Presentation Documents and Undertaking Terms and Conditions Non standard Expiry 6 Extension Instructions862. Courient and Presentation Instructions70 Viridertaking Terms and Conditions Non standard Expiry 6 Extension Instructions862. Guarantee Expiry Date Guarantee Expiry Date Conditional71 72 73 74 75 75 75 7576. Guarantee Expiry Date Conditional73 76 76 77 76 77 76 77 77 77 77 77 77 77 77 76 77 77 77 77 77 77 77 77 78 78 78 79 79 79 79 79 79 79 79 79 79 79 79 79 70 <br< td=""><td></td><td></td><td></td><td></td><td></td></br<>					
0010445/5/139 Additional Amount Information GBP 3,500,00400 Additional Amount Information Additional Amount Information Additional Amount Information To argse74 Coverning Law and/or Place of Jurisdiction Coverning Law and/or Place of Jurisdiction To ensertation Documents and Undertaking Terms and Conditions Non standard Expiry 6 Extension Instructions450 Cocument and Presentation Instructions Confirmation Instructions Mither Place770 Undertaking Terms and Conditions Non standard Expiry 6 Extension InstructionsRequested Confirmation Party Confirmation Instructions Confirmation Instructions780 Expiry Vise Conditional238 Consume Expiry Date780 Expiry Condition Expiry Condition Representation Notification Period ConditionalConfirmation Notification Period79 Undertaking Terms and Conditions Non standard Expiry 6 Extension Instructions Mithout Confirmation Instructions Mithout Confirming Bank Conditional ConditionalRequested Confirmation Party Confirming Bank Conditional Conditional79 Expiry Condition Expiry Condition Special InstructionConsume Date Conditional Control Control79 Automatic Extension Notification Special InstructionConsume Date Conditional Consume Expiry Date79 Automatic Extension Notification Special Instruction26 Butomatic Extension Notification Period Conditional Conditional Conditional Conditional79 Automatic Extension Notification Special Instruction26 Butomatic Extension Final Expiry Date79 Automatic Extension Final Expiry Date26 Butomatic Exten					
Under taking Amount Additional Amount Information GBP 3,500.00 490 Charges No 441 Service of Jurisdiction Bornand Indicator 451 Under taking Terms and Conditions 452 Presentation Documents and Undertaking Terms and Conditions 452 Vider taking Terms and Conditions 452 Confirmation Instructions 452 Confirmation Instructions Requested Confirmation Party WITHOUT Confirming Bank Confirmation Instructions Confirming Bank 236 Guarante Expiry Date Zappiny Type Confirming Bank Conditional 121/1/21 235 Guarante Expiry Date 235 Condition RalExpiry Condition 235 Automatic Extension Notification 262 Automatic Extension Notification 262 Automatic Extension Notification 262 Automatic Extension Notification 253 Automatic Extension Notification 253 Automatic Extension Notification Period 25 Automati			No		
GBP 3,500.001 240 Charges 240 No Artification Similar indicator Asset		32B Undertaking Amount		39D Additional Amount Information	
434 Governing Law and/or Place of Jurisdiction 56 Underlying Transaction Details 489 Demand indicator 55 Underlying Transaction Details 770 Non Standard Expiry 6 Extension Instructions 45 Sociement and Presentation Instructions 770 Non Standard Expiry 6 Extension Instructions Reguested Confirmation Party Confirming Bank Confirming		GBP 3,500.00			
484 Governing Law and/or Place of Jurisdiction 55 Underlying Transaction Details 70 70 70 450 70 500 700 500 700 500 700 500 700 500 700 500 700 500 700 500 700 500 700 500 700 500 700 500		71D Charges		Transfer Indicator	
Demand Indicator Underlying Transaction Details Presentation Documents and Undertaking Terms and Conditions 45C TVU Outpettaking Terms and Conditions Non standard Expiry & Extension Instructions Confirmation Instructions Requested Confirmation Party WITHOUT - Available With Confirming Bank Conditional 0 Expiry Type Confirming Bank Conditional 11/1/21 256 Conditional 257 Consume Expiry Date Conditional 11/1/21 256 Consume Date 2356 Consume Date Automatic Extension Notification 21/1/21 26 Automatic Extension Notification Special Instruction 21/1/21 26 Delivery Details			of Jurisdiction	NO	
Presentation Documents and Undertaking Terms and Conditions 45C Document and Presentation Instructions T7U Undertaking Terms and Conditions Requested Confirmation Instructions Requested Confirmation Party Confirmation Instructions Requested Confirmation Party - WITHOUT - - Available With Confirming Bank - Confirming Terms 238 Confirming Bank Confirming Terms 1//21 - 239 Confirming Bank - Confirming Terms 21//21 - 239 Confirming Terms - 240 Confirming Terms - 241 Delivery Ordeneeeeeeeeeeeeeeeee		48B		45L	
701 Under Laining Terms and Conditions Non standard Expiry & Extension Instructions 45C Document and Presentation Instructions Confirmation Instructions Requested Confirmation Party Confirmation Instructions Requested Confirmation Party WITHOUT Confirming Bank Available With Confirming Bank Confirmation 1// 2/1 238 Expiry Type Conditional Confirming Bank Conditional 1// 2/1 255 Expiry Condition RelExpiry Consume Date 257 Automatic Extension Period Consume Date 258 Automatic Extension Notification Special Instruction 26 Automatic Extension Notification Period 256 Delivery Details 25 Automatic Extension Notification Period			and Undertaking Terms and		
Undertaking Terms and Conditions Document and Presentation Instructions Non standard Expiry & Extension Instructions Confirmation Instructions Confirmation Instructions WITHOUT - Available With Confirming Bank 238 238 Expiry Type Condition Conditional 11/1/21 353 Expiry Condition RajExpiry Closure Date 238 Consure Date 239 Closure Date 230 Automatic Extension Notification 8 Automatic Extension Notification 8 246 Delivery of Amendment to the undertaking 246					
Expiry & Extension Instructions Requested Confirmation Party Confirmation Instructions - Confirming Bank - Available With - 238 238 Expiry Type Confirming Bank Condition 11/1/21 356 Expiry Condition RigExpiry Consure Date 238 Consure Date 246 Automatic Extension Notification Pariod 246 Delivery of Amendment to the undertaking		Undertaking Terms and Conc	litions	45C Document and Presentation Instructions	
WITHOUT Confirming Bank 238 Confirming Bank 238 Confirming Bank 238 Confirming Bank 239 Confirming Bank 248 Delivery of Amendment to the undertaking		Non standard Expiry & Extension Instruc	ctions		
WITHOUT - Confirming Bank 238 Confirming Bank 238 Guarantee Expiry Date 239 Conditional 256 Conditional 257 Condition 258 Condition 259 Condition 259 Condition 251 Condition 252 Condition 253 Consume Date 254 Consume Date 255 Consume Date 256 Consume Date 257 Consume Date 258 Consume Date 259 Consume Date 254 Consume Date 255 Consume Date 256 Consume Date 257 Consume Date 258 Consume Date 259 Consume Date 250 Consume Date 251 Consume Date 252 Consume Date 253 Consume Date 254 Consume Date 255 Consume Date 256 Consume Date 257 Consume Date 258 Consume Date 259 Consume Date 250 Consume Date <t< td=""><td></td><td>Confirmation Instructions</td><td></td><td>Requested Confirmation Party</td><td></td></t<>		Confirmation Instructions		Requested Confirmation Party	
Expiry Type Guarantee Expiry Date Conditional 11/1/21 35G Expiry Condition RajExpiry Closure Date 25G L2/1/21 25G Automatic Extension Non-Extension Notification 26 Automatic Extension Non-Extension Notification 27 Automatic Extension Non-Extension Notification 28 Automatic Extension Non-Extension Notification 29 Delivery Details				- Confirming Bank	
Expiry Type Guarantee Expiry Date Conditional 11/1/21 35G Expiry Condition RajExpiry Closure Date 25F 12/1/21 205 Automatic Extension Non-Extension Notification 26 Automatic Extension Non-Extension Notification 276 24E Delivery Otament to the undertaking 24G Delivery of Amendment to the undertaking 24G				-	
35G Expliny Condition RejExpliny Closure Date 12/1/21 25F Automatic Extension Period Closure Date 12/1/21 76 Automatic Extension Non-Extension Notification Special Instruction 24E Automatic Extension Notification Period 26 Automatic Extension Final Expliny Date 35 Automatic Extension Final Expliny Date 24E Delivery of Amendment to the undertaking 24G Delivery To/Collection by		Expiry Type		Guarantee Expiry Date	
Expiry Condition Closure Date R3[Expiry Closure Date 23F 12/1/21 Automatic Extension Period 24E Automatic Extension Non-Extension Notification 35 Automatic Extension Non-Extension Notification 34 Delivery Details 24G Delivery of Amendment to the undertaking 24G Delivery Ta/Collection by 24G				11/1/21	
23F Automatic Extension Period Closure Date 12/1/21 78 Automatic Extension Non-Extension Notification Special Instruction 26E Automatic Extension Notification Period 3Automatic Extension Final Expiry Date Delivery Optalls 24G Delivery of Amendment to the undertaking 24G Delivery To/Collection by		Expiry Condition			
78 Automatic Extension Non-Extension Notification 26E Automatic Extension Notification 315 Special instruction 315 Delivery Details 24E Delivery of Amendment to the undertaking 24G		23F			
Automatic Extension Non-Extension Notification Automatic Extension Notification Period Special Instruction 315 Automatic Extension Final Expiry Date Delivery Details 24E Delivery of Amendment to the undertaking 24G Delivery To/Collection by					
31S Automatic Extension Final Expiry Date Delivery Details 24E Delivery of Amendment to the undertaking 24G Delivery To/Collection by		Automatic Extension Non-Ex	tension Notification	20E Automatic Extension Notification Period	
24E 24G Delivery of Amendment to the undertaking Delivery To/Collection by				31S Automatic Extension Final Expiry Date	
Delivery of Amendment to the undertaking Delivery To/Collection by		Delivery Details			
Delivery of Amendment to the undertaking. Delivery To/Collection by		24E		24G	
Back		Delivery of Amendment to the	ne undertaking	Delivery To/Collection by	
		Back			
O Displayed Local currency amount is indicative and actual amount may differ.		Displayed Local current	ency amount is indicative ar	nd actual amount may differ.	1

View Islamic Inward Guarantee - View Guarantee Details



Field Name	Description
Guarantee Number	The Islamic Inward Guarantee number.
Product	Displays the product type as coming from Host.
Contract Amount	The contract amount of the Inward Guarantee.
Expiry Date	The maturity date of the Islamic Inward Guarantee.
View Guarantee Details	
Applicant Name	Displays the name of applying party.
Address	Displays the address of applying party.
Country	Displays the country of applying party.
Date of Application	Displays the date when guarantee has been initiated.
Form of Undertaking	Displays the form of undertaking.
Beneficiary Name	Displays the name of beneficiary party.
Address	Displays the address of beneficiary party.
Country	Displays the country of beneficiary party.
Product Details	
Product	Displays the product type as coming from Host.
Type of Guarantee	Displays the various guarantee types to choose from.
Applicable Rules	Indicates the applicable rules for guarantee.
Instructing Party	Displays the name of the obligator or instructing party
Name	Displays the name of instructing party.
Address	Displays the address of instructing party.
Issuing Bank Details	



Field Name	Description
SWIFT Code	Displays the SWIFT code of Drawee Bank.
Drawee Bank Name	Displays the name of Bank who acts on behalf of Drawee.
Address	Displays the address of Drawee Bank.
Country	Displays the name of issuing Bank's country.
Guarantee Advising	
Advising Through Bank	Displays the advise through bank.
Sender to Receiver Information	Displays the details of Sender to Receiver Information while initiating a Bank Guarantee so that any information for receiver can be passed under SWIFT message.
Commitment Details	
Applicant Contract Ref No	Displays an applicant's reference number of the Inward Guarantee.
Undertaking Amount	Displays the currency and amount of the Inward Guarantee application.
Effective Date	Displays the effective date of the Inward Guarantee
Additional Amount information	Displays the details of the details the obligator/ Concerning party for the Inward guarantee, and information for the undertaking such as profits, tolerances.
	+/- Tolerances to be specified as 2n/2n format.
Transfer Indicator	Displays the whether the multiple or partial demands are permissible for the Inward guarantee.
Charges	Displays the details charges, and who will bear it for the Inward guarantee.
Underlying Transaction Details	Displays the details of the underlying business transactions for which undertaking is issued.
Governing Law and/or Place of Jurisdiction	The details of the Governing Law and/or Place of Jurisdiction applicable to the undertaking.
Demand indicator	Displays the details of whether the multiple or partial demands are permissible while initiating Inward guarantee or not.



Field Name Description

Presentation Documents And Undertaking Terms and Conditions

This section includes the documents and undertaking terms and conditions present in the Inward Guarantee application.

Undertaking Terms and Condition	Displays the details of applicable terms and condition of the undertaking.
Document and Presentation Instruction	Displays the details of the document and presentation instructions present in the Outward Guarantee.

Expiry and Extension Instructions

This section includes the expiry condition and extension applicable for the Inward Guarantee application.

Confirmation Instructions	Displays the confirmation instructions for the requested confirmation party.
Requested Confirmation Party	Bank which is requested to add its confirmation or may add its confirmation.
Available With	Indicates the details of Bank where credit would become available. It is captured by Bank's SWIFT code.
Confirming Bank	Indicates the confirming party is the Confirming bank.
Expiry Type	Displays the type of validity applicable to the Islamic Inward Guarantee.
Guarantee Expiry Date	Displays the expiry date of the Inward Guarantee.
Closure Date	Displays the closing date of the Inward Guarantee.
	The closure date must be after expiry date of the Islamic Inward Guarantee.
Automatic Extension Period	Displays the period after which automatic extension is given to the Inward Guarantee.
Automatic Extension Non- Extension Notification	Displays the notification given for non-extension of automatic extension while creating Inward Guarantee.
Automatic Extension Notification Period	Displays the period after which notification given for non- extension of automatic extension while creating Islamic Inward Guarantee.
Automatic Extension Final Expiry Date	Displays the date after which validity of automatic extension to the Inward Guarantee expires.



Field Name	Description
Special Instruction	Displays the instruction which is provided by bank to user to be taken care of while viewing Islamic Guarantee and for his information.
Delivery Details	
This section includes the det	ails of the delivery of the Islamic inward Guarantee.
Delivery Of Original Undertaking	Displays the details of delivery of the original undertaking will be done.
Delivery To/ Collection by	Displays the details to whom the delivery of undertaking will be

The **Amendments** detail appears in the **View Inward Guarantee** scree OR Click the View Claim link to view the guarantee claims. OR Click **Back**. The **View Inward Guarantee** screen appears.

23.2 Amendments

This tab displays the amendments done for the Inward Guarantee.

View Islamic Inward Guarantee - List of Amendments tab

				Viewer 🗸	ATM & Branch Locator	English 🗸
= lip futura bank Search	Q,			لم الله Las	lcome, OBDX maker 🧹 login 22 Feb 08:20 PM	
View Islamic Inward Guaran WELLS FARGO LA ***041	itee					
Guarantee Number PK2GUAI211250505	Product Islamic Export LC - advising of 0	Contract Amount Suarantee. GBP1,000.00	Maturity Date 02 Sep 2021			
View Guarantee Details	Amendments					
Amendments	Amendment Number 🗸 🗸	Issue Date \lor Expiry Date \lor	New Guarantee Amount \lor	Status 🚿	,	
Attached Documents	1	05 May 2021 03 Aug 2021	GBP1,000.00	ACCEPTER	View	
Linkages	2	05 May 2021 03 Aug 2021	GBP1,000.00	ACCEPTED	View	
Charges,Commissions & Taxes Swift Messages	Page 1 of 1 (1-2	e of 2 items) I I I I I I I I I I I I I I I I I I I				
Advices	Back					
	① Displayed Local currency among the second seco	unt is indicative and actual amount may dif	er.			
						<u>^</u>
Cor	pyright © 2006, 2020, Oracle and/or its a	filiates. All rights reserved. SecurityInforma	ation Terms and Conditions			



Field Description

Field Name	Description
Amendment No.	Displays the amendment number of the Islamic Inward Guarantee. Displays the link to view details of the Inward Guarantee amendment.
Issue Date	Displays the issue date of the Islamic Inward Guarantee.
New Expiry Date	Displays the modified expiry date of the Islamic Inward Guarantee.
New Inward Guarantee amount	Displays the modified amount of the Islamic Inward Guarantee.

14. Click the <u>View</u> link of the required amendment record. The **Issued Amendments** screen appears for the selected Inward Guarantee Amendment. OR Click **Back**. The **View Islamic Inward Guarantee** screen appears.

23.2.1 View Amendment Details

This screen allows the user to view the details of the amendment done under selected Inward Bank Guarantee.



≡ @1	futura bank Search	tura bank searchQ.					
	View Islamic Guarantee Am WELLS FARGO LA ***041	endment			Last legin 22 Feb 08:54 PM		
	Guarantee Reference No. PK2GUAI211250505 Amendmere	Product Inward Bank Guarantee	Undertaking Amount GBP1,000.00	Maturity Date 02 Sep 2021			
	View Guarantee Details				Compare with Previous Values		
	SO WELLS FARGO LA Address WFBILSGS United States Dave of Application O S May 2021		PA Woole Beneficiany Man B COCICLAR 19 C Address 12 King Scheet Landion County United Kingdom PAA houling (Benk				
			Swift Code MARGUS2SXXX Address MARGUS2SXXX				
	Commitment Details		87 knights street		Compare with Previous Values		
	Contract Reference No 2 328 Undertaking Amount GBP1,000.00 710 Changes		Effective Date OS May 2021 Additional Amount Information 48D Transfer Indicator No				
	441 Governing Law and/or Place of Jurisdiction 488 Demand Indicator Presentation Terms and Conditions		451 Underlying Transaction Details		Compare with Previous Values		
	770 Other Amendments to Undertaking ASDFASE 45C Document and Presentation Instructions Instructions				Compare with Previous Values		
	238 Expiry Type Fixed		238 Guarantee Expiry Date 03 Aug 2021				
	23F Automatic Extension Period		Closure Date 02 Sep 2021				
	78 Automatic Extension Non-Extension Notificatio	n	26E Automatic Extension Notification Period 31S Automatic Extension Final Expiry Date				
	722 Sender to Receiver Information Special instruction Delivery Details				Compare with Previous Values		
	24E Delivery of Original Undertaking Linkages Currently, there are no deposits linked to thi Charges , Commissions & Taxes	s contract.	24G Delivery To/Collection by				
	Charges Account No	Description of Charges			Amount		
	No data to display.						
	Taxes Account No No data to display.	Description of Taxes			Amount		
	Commissions Account No	Commission for	Percentage		Amount		
	No data to display.						
	Note: Relationship Pricing is given for thi	s transaction.					
	Back						
	Cop	wright © 2006, 2020, Oracle and/or its affilia	tes. All rights reserved. Securityinformation Terms a	nd Conditions			

View Islamic Guarantee Amendments

a. Click Back. The View Islamic Inward Guarantee screen appears..



23.3 Attached Documents

You can view the list of all documents uploaded by you.

15. Click **Attached Documents** tab to view the list of all documents uploaded or to attach document.

The **Attached Documents** details appears in the **View Inward Guarantee** screen. OR

Click Back.

The View Inward Guarantee screen appears.

View Islamic Inward Guarantee – Attached Documents tab

= 🏟 futura bank Search	Q,			் Welcor	TM & Branch Locator ne, OBDX maker V 122 Feb 09:17 PM	Er
View Islamic Inward G WELLS FARGO LA ***041	Guarantee					
Guarantee Number PK2GUAI211250505	Product Islamic Export LC - advising of	Contract Amount Guarantee. GBP1,000.00	Maturity Date 02 Sep 2021			
View Guarantee Details	Attached Documents					
Attached Documents	Sr No Document Id	Document Category	Document Type	Remarks Adhar card	î	
Linkages Charges,Commissions & Taxes	File size should not be more than 51 Submit Back	MB. Supported file types: JPEG, PNG, DOC, PDI	F, TXT, ZIP. Multiple files can be uploaded at a			
Swift Messages	 Displayed Local currency and 	uunitiis muicative anu actual amuunit ma	ay uniter.			
	Copyright © 2006, 2020, Oracle and/or its a	filiates. All rights reserved (SecurityInfr	ormation Terms and Conditions			

Field Description

Field Name	Description
Sr No	The serial number of the attached document records.
Document Id	Displays the unique identification number for the attached document. Displays the link to download the attached document.
Document Category	Displays the category of the document uploaded.
Document Type	Displays the type of the document uploaded.
Remarks	Displays the notes added, if any, for attaching the document.
16. Click the requi	red link in the Document ID column to download the attached document.

16. Click the required link in the **Document ID** column to download the attached document. OR Click **Back**. The **View Inward Guarantee** screen appears.



23.4 Linkages tab

This tab allows the user to link a deposit account while initiating a transaction.

					Vlewer	✓ ATM & Branch Locator	English 👻
≡ @ f	utura bank		Search	Q	0c	Welcome, Obdx checker Last login 9/3/22, 10:09 AM	~
	View Islamic Inward Guaran WELLS FARGO LA ***041	ntee					
	Guarantee Number PK2GUAI21125A002	Product Islamic Export LC - advising of Guarant	Contract Amount ee. GBP 1,000.00	Maturity Da 9/2/21	ate		
	View Guarantee Details	Linkages					
	Amendments	Total Linkage Amount GBP 0.00					
	Attached Documents	Cash Collateral Linkages					
	Linkages	GBP	Description Cash Collateral Amount Collateral Amount				
	Charges,Commissions & Taxes	Percent 25	GBP 0.00				
	Swift Messages Advices						
		Sr. No. Account Number	Contribution Amount Contribution for Collateral Percentage				
		No data to display.					
		Total Collateral Amount	GBP 0.00				
		Deposit Linkages					
		Account Number 🛛 🗘		Amount	0		
		No data to display.					
		Total Amount in Local Currency		GBP 0.00			
		Page 1 (0 of 0 items) <	< 1 → >				
		Back					
		① Displayed Local currency amount is	indicative and actual amount may differ.				
							<u> </u>
		Copyright © 2006, 2020, Oracle and/or its affiliates	s. All rights reserved. SecurityInformation Terms and Condit	tions			

View Inward Guarantee - Linkages tab

Field Name	Description				
Total Linkage Amount	The total linkage amount.				
Cash Collateral Linkage	9S				
Currency	The contract currency of cash collateral as maintained at back office.				
	The user can change the currency.				
Description	The description of collateral linkage.				
Percent	Percentage of LC to be used as collateral – as maintained at OBTF.				



Field Name	Description
Collateral Amount	Amount to be used as Collateral for LC.
Sr. No.	The serial number of the schedule record.
Account Number	The accounts that are mapped to the user.
Contribution Amount for Collateral	The amount to be used from the selected account towards the collateral.
Contribution Percentage	Percentage of the total collateral to be taken from the selected account.
Total Collateral Amount	Total amount to be used as Collateral for LC.
Deposit Linkages	
Account Number	The deposit account that has to be mapped to the transaction.
Amount	The amount that is to be linked for the transaction, and partial linkages to be supported.
Total Amount in Local Currency	The tentative total equivalent amount in local currency.

- 17. From the **Account Number** list, select the appropriate deposit account that has to be mapped to the transaction.
- 18. In the **Amount** field, enter the amount that is to be linked for the transaction.

23.5 Charges, Commissions & Taxes

This tab lists charges, Commissions & Taxes for the Islamic Inward Guarantee.

 Click Charges tab to view list of commissions and charges for the Inward Bank. The Charges detail appears in the View Islamic Inward Guarantee screen. OR Click Back.

The **View Inward Guarantee** screen appears.



utura bank			Search		Q	4709	OM	Welcome, OBDX I Last login 11/22/22, 8:54
View Islamic Inward Guara	ntee							Lust rugin 1/22/22, 0.34
			12255					
Guarantee Number PK2GUAI21125AASY	Product Islamic Export LC - adv	vising of Guarantee.	Contract Amount GBP 10,000.00		Maturity 9/2/21	Date		
View Guarantee Details	Charges,Commission	ns & Taxes						
Amendments	Charges							
Attached Documents	Account No	Account No Description of Charge		Amount	Split Amount Borne t Yo			
Linkages	xxxxxxxxxxx0001	LI Advising Charges		GBP 50.00	GBP 50.0	ю	GBP 0.00	
Charges,Commissions & Taxes	xxxxxxxxxxx0017	Courier CHARGES FC	R LI AMENDMENT	GBP 50.00	GBP 50.0	0		GBP 0.00
Swift Messages	Total Charges			GBP 100.00	GBP 100.0	10		GBP 0.00
Advices	Taxes							
	Account No	Description of Taxe	es	Value Date	Amount		Eq	uivalent Amount
	No data to display.		_					_
	Commissions							
	Account No Des	cription of Commissio	ns Amount	Split Amou	in <mark>t</mark> Borne by You	Sp <mark>li</mark> t Amo	unt Borr	ne by Other Party
	No data to display.							
	Back							
	 Displayed Local c 	urrency amount is indi	cative and actual ar	nount may diffe	r.			

View Islamic Inward Guarantee – Charges tab

Field Name	Description
Charges	
Account No.	Debit account number of the applicant.
Description of Charges	Displays the description of charges applicable.
Amount	Displays the amount of charges.
Split Amount Borne by You	Displays the split charge amount which is to be paid by you.
Split Amount Borne by Other Party	Displays the split charge amount which is to be paid by other party.



Field Name	Description
Total Charges	Displays the total charge amount.
Taxes	
Account No.	Debit account number of the applicant.
Description of Taxes	Displays the description of taxes applicable.
Value Date	Displays the value date of the taxes.
Amount	Displays the amount of taxes.
Equivalent Amoun	t Displays the equivalent amount of taxes.
Total Taxes	Displays the total tax amount.
Commissions	
Account No.	Debit account number of the applicant.
Description of Commissions	Displays the description of commission applicable.
Amount	Displays the amount of commission.
Split Amount Borne by You	Displays the split commission amount which is to be paid by you.
Split Amount Borne by Other Party	Displays the split commission amount which is to be paid by other party.
Total Commission	Displays the total commission encount

Total Commission Displays the total commission amount.

Note: If there is a Relationship pricing maintained for the customer, the same would be reflected in the charges instead of the standard pricing.

23.6 SWIFT Messages

This tab lists and displays list of all SWIFT messages exchanged between both the parties. It allows the user to view and download the SWIFT messages generated for the selected Inward Guarantee.

20. Click SWIFT Messages tab.

the summary of all the all SWIFT messages between both the parties appears. OR



Click Back. The **View Islamic Inward Guarantee** screen appears.

E 🏟 futura bank Search	Q				Welcome, OBDX mak Last login 22 Feb 07:42 PM
View Islamic Inward Guara WELLS FARGO LA ***041	antee				
Guarantee Number PK2GUAI21125A2PA	Product Islamic Export LC - advising of Guarantee.	Contract Amount . GBP11,000.00	Maturity Date 02 Sep 2021		
View Guarantee Details	Swift Messages				
Amendments	Message ID Date	Description	Sending/Receiving Bank	Message Ty	pe Action
Attached Documents	2732047160476639 11 Jan 2020	Acknowledgement of a Guarantee	PREETHI9	768	Download
Linkages	Page 1 of 1 (1 of 1 items) K <	1 > ж			
Charges,Commissions & Taxes	Back				
Swift Messages	① Displayed Local currency amount is indication	ive and actual amount may	/ differ.		
Advices					

Field Description

Field Name	Description
Message ID	Unique identification number for the message.
Date	Date of sending advice.
Description	The SWIFT message detailed description.
Sending/Receivi ng Bank	This displays the name of bank who has sent/received the message
Message Type	This shows the type of message sent/received such as MT 740etc
Action	The action to be taken that is to download the SWIFT details.
21 Click on the de	esired Message ID to view the respective SWIFT details

21. Click on the desired Message ID to view the respective SWIFT details. The SWIFT detail appears in popup window along with the event date and description.

22. Click the **Download** link against the SWIFT messages to download in selected format like PDF or CSV formats, if required.



23.6.1 SWIFT Message Details

🕑 futura bank			Q	Viewer V	ATM/Branch Acme Corporation (Last login 25 Fet	English Checker 11:55 AM
View Islamic Inward Guarant FIXNETIX ***154	ee					
Guarantee Number PK1GUAD200114011	Product View Swift Message	Contract Amount	×	Maturit 08 May		
View Guarantee Details Amendments	Event Description Ack	Jan 2020 inowledgement of a Guarantee 21768PKBANK32XXXXN}{3{108.2732047160476639}} AD200114:30-200111-}		Message Type	Action	
Attached Documents	2732047160476639 11 Jan	2020 Acknowledgement PREETHI9 of a Guarantee PREETHI9		768	Download	
Charges,Commissions & Taxes	Page 1 of 1 (1 of 1 items)	к (1 > я				
Swift Messages	Back					
Advices						

Field Description

Field Name	Description						
Event Date	Displays the event date.						
Event Description	Displays the description of the event.						
Description	The details of the SWIFT message.						
a. Click $\stackrel{\textstyle{\scriptstyle{\swarrow}}}{\scriptstyle{\scriptstyle{\frown}}}$ to close the window.							

Note: Only SWIFT messages in which ACK has been received by bank is being displayed.

23.7 Advice

This tab denotes all the Advices being exchanged. It allows the user to view and download the advice generated for the selected Inward Guarantee.

23. Click Advice tab. The summary of all the Advice being exchanged.

OR Click Back. The View Islamic Inward Guarantee screen appears.



English ↓ Welcome, OBDX maker ↓ Last login 22 Feb 08:20 PM = futura bank Search. Q View Islamic Inward Guarantee WELLS FARGO LA ***041 Guarantee Number Product Contract Amount Maturity Date Islamic Export LC - advising of Guarantee. GBP1,000.00 PK2GUAI21125A2BE 02 Sep 2021 Advices View Guarantee Details Amendments Message ID Description Event Description Date Guarantee Instrument Booking Export LC-operation Advice 2732047160471291 Attached Documents Page 1 of 1 (1 of 1 items) $K \ll 1 > H$ Linkages Back Charges,Commissions & Taxes $\oplus\;$ Displayed Local currency amount is indicative and actual amount may differ. Swift Messages Advices Copyright © 2006, 2020, Oracle and/or its affiliates. All rights reserved.|SecurityInformation|Terms and Conditions

View Islamic Inward Guarantee - Advice Tab

Field Description

Field Name	Description
Message ID	Unique identification number for the message.
Date	Date of sending advice.
Description	The detail description of advice.
Event Description	Displays the description of the event.
Action	The action to be taken that is to download the advice details.

24. Click on the desired Message ID to view the respective advice details. The advice detail appears in popup window along with the event date and description.

 Click the **Download** link against the advice to download in selected format like PDF or CSV formats, if required.



23.7.1 Advice Details

				Viewer \vee	ATM/Branch	English `
🖗 futura bank		Q		Welcome, A	cme Corporation Last login 25 F	Checker 🗸
View Islamic Inward Guarantee FIXNETIX ***154						
Guarantee Number PK1GUAD200114011 ACTIVE	View Advice Event Date 01 Jan 2014 Event Date 01 Jan 2014 Event Description Liquidation of a BC Contract Definit Aprilice	×	No.	Maturity 08 May		
View Guarantee Details Amendments	ADDRESS ADDRESS PAGE: PG CUSTOMER ID: CUSTOMER ACCOUNT ACCOUNT OUR PEFERENCE NO: CONTRACTERENO USER REFERENCE IN: USERREFNO WE HAVE EXECUTED THE FOLLOWING TRANSACTION ON YOUR BEHALF: VALUE DATE CCY AMOUNT DATE CCY AMOUNT VALUE DATE CCY SETTLEMENT- AMT AMOUNTNWORDS AC NO: GBP BILL UOUIDATION CHARGES GBP 100.00 DEBITED AMOUNT: GBP 1000 FOR BRANCHAMME		tion rt LC-	Actic		
Attached Documents	AUTHORIZED SIGNATORY Page 1 of 1 (1 of 1 items) K < 1 > ×		ice	Dow	nload	
Charges,Commissions & Taxes Swift Messages	Baok					
Advices						

Field Description

Field Name	Description						
Event Date	Displays the event date.						
Event Description	Displays the description of the event.						
Description	The details of the advice.						
h. Click X to close the window.							

26. Click Back.

The View Inward Guarantee screen appears.

<u>Home</u>



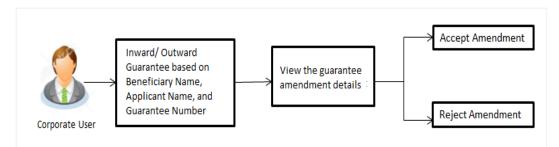
24. Guarantee Amendments Acceptance

User can search Guarantee Amendments done under guarantee. The user can accept / reject amendments for Inward / Outward Guarantee.

How to reach here:

Dashboard > Toggle menu > Trade Finance > Bank Guarantee> Inward Bank Guarantee > Guarantee Amendment Acceptance

Workflow



To search discrepancies in Inward Guarantee:

- 1. Select the Guarantee Amendments option.
- 2. Enter the search criteria, if required
- 3. Click Q.
- 4. The **Guarantee Amendment Acceptance** screen appears with the search results. OR

Click **Reset** to reset the search criteria.

OR

Click **Cancel** to cancel the transaction. The **Dashboard** appears.



	-				Viewer 🗸		
futura bank Search	Q				<u>(161</u>	Welcome, obc Last login 17 Nov 12	
Acceptance for Guarante	e Amendment/Canc	ellation					
GOODCARE PLC ***044							
Pending Acceptances							
GOODCARE PLC	\sim			Search			Q
Amendment Number	 Product Name 	Applicant Name $$	Guarantee Number 🗸 🗸	Undertaking Amount	✓ Equiv ✓ Under Amou	taking 🗸	
1 Amendment	Inward Bank Guarantee	MARKS AND SPENCER	PK2GUAD21125A15R	GBP10,000.00	GBP10),000.00	View
1 Amendment	Inward Bank Guarantee	MARKS AND SPENCER	PK2GUAD21125A15R	GBP10,000.00	GBP10	0,000.00	View
1 Amendment	Inward Bank Guarantee	MARKS AND SPENCER	PK2GUAD21125A15R	GBP10,000.00	GBP10),000.00	View
1 Amendment	Inward Bank Guarantee	MARKS AND SPENCER	PK2GUAD21125A0RU	GBP12,000.00	GBP10),000.00	View
1 Amendment	Inward Bank Guarantee	MARKS AND SPENCER	PK2GUAD21125A0RU	GBP12,000.00	GBP10	0,000.00	View
Page 1 of 3 (1-5 of	14 items) K (1) 2	3 → >					
Special Instructions							
Approve Reject Cancel							

Inward Guarantee Amendment - Customer Acceptance Search Result

Field Name	Description
Search	
All Beneficiaries	Select the specific beneficiary to filter the search result based on specific beneficiary.
Search Result	
Amendment Number	The amendment number of the Inward Guarantee.
Product Name	The product of the guarantee for which amendment acceptance is required.
Applicant Name	The name of the applicant of the Inward Guarantee.
Guarantee Number	The Inward Guarantee number against which amendment acceptance is required.
Undertaking Amount	The undertaking amount for the Inward Guarantee.



Field Name	Description
Equivalent Undertaking Amount	The equivalent undertaking amount for the Inward Guarantee.
Special Instructions	The instruction which is provided by user to Bank to be taken care of while creating Guarantee.
5. Select the re	equired Amendment Number record.
6. In the Speci	al Instructions field, enter the remarks/special instructions.
OR Click Reject OR Click Cance OR Click Save More details OR	 ve to approve the amendment. to reject the amendment. I to cancel the transaction. The Dashboard appears. As, system allows transaction details to be saved as a template or draft. (For , refer Save As Template or Save As Draft section.) o go back to previous screen.
Verify the de OR Click Back t OR	escreen appears. etails, and click Confirm . o go back to previous screen.

Click **Cancel** to cancel the transaction.

- 9. The success message Guarantee Amendment Acceptance appears along with the reference number. Click **Go to Dashboard**, to navigate to the dashboard.
- 10. Click on the desired <u>View</u> link to View Guarantee Amendment details screen appear.



_					Viewer ∨ ATM/Branch E
f	utura bank Search	Q.			200 Welcome, obdx chec Last login 17 Nov 1230 PM
	View Guarantee Amendment				
	MARKS AND SPENCER ***04				
	Guarantee Reference No. PK2GUAD21125A15R Amendment	Product Inward Bank Guarantee	Undertaking Amount GBP10,000.00	Maturity Date 02 Sep 2021	
1	view Guarantee Details				Compare with Previous Values
	50 Applicant Name MARKS AND SPENCER		59A Modified Beneficiary Name GOODCARE PLC		
	Address MARGUS2SXXX		Address 12 King Street		
	87 knights street		lane no 4 London		
	Country United Kingdom		Country United Kingdom		
	Date of Application 05 May 2021				
	Type of Guarantee				
			56A Issuing Bank		
			Swift Code CITIGB2LRRR		
			Address CITIGB2LRRR		
(Commitment Details		glaso park 33		Compare with Previous Values
	Contract Reference No meena2		Effective Date 05 May 2021		
	328 Undertaking Amount GBP10,000.00		39D Additional Amount Information		
	71D Charges		48D Transfer Indicator No		
	44H		10		
	Governing Law and/or Place of Jurisdiction		45L		
	Demand Indicator Presentation Terms and Conditions		Underlying Transaction Details		Compare with Previous Values
					compare mentioned tonics
	77U Other Amendments to Undertaking dldf dldgffggffd vdff gfgfggf				
	45C Document and Presentation Instructions				
	instructions				Compare with Previous Values
	238 Expire Type		238 Guarantee Exploy Date		
	Expiry Type Conditional		Guarantee Expiry Date 03 Aug 2021		
	35G Expiry Condition dfggf				
	23F Automatic Extension Period		Closure Date		
	78		Closure Date O2 Sep 2021 26E		
	Automatic Extension Non-Extension Notification		Automatic Extension Notification Period		
			31S Automatic Extension Final Expiry Date		
	72Z Sender to Receiver Information				
	Special instruction				
	Delivery Details				Compare with Previous Values
	24E Delivery of Original Undertaking		24G Delivery To/Collection by		
	Linkages Currently, there are no deposits linked to this o	contract.			
	Charges , Commissions & Taxes				
	Charges				
	Account No	Description of Charges			Amount
	No data to display.				
	Taucas				
	Taxes				
	Account No	Description of Taxes			Amount
	No data to display.				
	Commissions				
	Account No	Commission	Percentage		Amount
	No data to display.	for	revenage		Amount

Guarantee Amendment Acceptance – View Guarantee Amendment



11. Click **Back**. The **Guarantee Amendment Acceptance** screen with search result appears. OR

Click **Compare with Previous Values** to compare the guarantee details and amendment details value. The **Amend Details** overlay screen appears.

Amend Details

		Amend Det	ails		×
= 🏟 futura bank Search	Q	PK2GUAD2112	25ADWB		Amend Details
View Guarantee Amendment		Guarantee De	tails		
PREETHI9 ***157		Tags 🗸	Field 🗸	New Value 🗸	Old Value $$
Guarantee Reference No. PK2GUAD21125ADWB Amendment	Product Inward Bank Guara	59A	Beneficiary Name & Address	NATIONAL FREIGHT CORP,,,	NATIONAL FREIGHT CORP,PKBANK71XXX,,

Field Description

Field Name	Description
Guarantee Reference No.	The Guarantee reference number.
Tags	Displays the unique identification number of the field.
Field	Displays the field name.
New Value	The new amended value of the field.
Old Value	The old value of the field.

<u>Home</u>



25. Islamic Lodge Claims

This option allows the user to lodge a claim on received Bank Guarantee from OBDX. User can search the Islamic BG against which he wants to lodge a claim. The user has to provide the details required to lodge a claim. Facility to attach documents will also be available.

The user can also send the application to his bank (OBTFPM).

Pre-Requisites

• User must have a valid corporate party Id and login credentials in place

How to reach here:

Dashboard > Toggle menu > Trade Finance > Bank Guarantee > Inward Bank Guarantee > Initiate LodgeClaim – Islamic > Islamic Lodge Claims

25.1 Search Islamic Lodge Claims

User can search the bank guarantee against which he wants to lodge a claim.

To search a bank guarantee:

1. Navigate to Islamic Lodge Claims screen.

2.Click \checkmark to filter based on the filter criteria. The Filter overlay screen appears.

Islamic Lodge Claims - Search

😑 🛢 Fu	itura Bank	Q What w	vould you like to do today?					Filters		×
	↑ Lodge Cla GOODCARE PLC **							Guarantee Number		
	Related Party		→					Applicant Name		
								AED	Amount From 100	Amount To 100000
	10 Record(s)		0				∀ Filte	Issue Date From 1/1/2022	Issue Date 12/19/2	°™ 022 Ш
	Guarantee Number	Beneficiary Name	Applicant Name 🗘	lssue Date ≎	Date of Expiry	Status 🗘	Undertakin Amoun	Expiry Date From	Expiry D	ate To
	PK2GUAI221104505	GOODCARE PLC	MARKS AND SPENCER	4/20/2022	4/20/2025	Active	AED 2	Transaction Type		•
	PK2GUAI221104509	GOODCARE PLC	MARKS AND SPENCER	4/20/2022	7/19/2022	Active	GBP 50,00	Transaction Type		
	PK2GUAI221104501	GOODCARE PLC	MARKS AND SPENCER	4/20/2022	4/20/2025	Active	AED 1	Apply Cancel	Clear	\sim
	PK2GUAI221104508	GOODCARE PLC	MARKS AND SPENCER	4/20/2022	4/20/2025	Active	AED 1	cuica	Hey, I am here to help need it!	if you 👤
Minned	PK2GUAI221104504	GOODCARE PLC	MARKS AND SPENCER	4/20/2022	4/20/2025	Active	AED 2			$-\bigcirc$



Field Description

Field Name	Description
Guarantee Number	The guarantee number of the guarantee against which the user can lodge a claim.
Beneficiary Name	The name of the beneficiary of the guarantee.
Applicant Name	The name of the applicant.
Currency	The currency of the undertaking amount for the guarantee.
Undertaking Amount -From To	The undertaking amount start and end range for which the guarantee i issued.
Issue Date Range - From To	The start and end date of guarantee issued.
Expiry Date Range - From To	The expiry date range of the guarantee.
Transaction Type	The transaction type of transaction to filter the claims based on Guarantee and Stand By LC.

Click **Reset** to reset the data entered.



↑ Lodge Cla	aims Islamic							
GOODCARE PLC •	**044							
Related Party		->						
10 Record(s)						V Filters	🛃 Download 🔻	Manage Columns
Filter		8						
Guarantee Number ≎	Beneficiary Name	Applicant Name 💲	lssue Date ≎	Date of Expiry $\stackrel{\diamond}{\Rightarrow}$	Status 🗘	Undertaking Amount	Equivalent Undertaking ≎ Amount	Outstanding Amount
PK2GUAI221104505	GOODCARE PLC	MARKS AND SPENCER	4/20/2022	4/20/2025	Active	AED 2,000	GBP 476.19	AED 1,000
PK2GUAI221104509	GOODCARE PLC	MARKS AND SPENCER	4/20/2022	7/19/2022	Active	GBP 50,000.00	GBP 50,000.00	GBP 50,000.00
PK2GUAI221104501	GOODCARE PLC	MARKS AND SPENCER	4/20/2022	4/20/2025	Active	AED 1,000	GBP 238.10	AED 1,000
PK2GUAI221104508	GOODCARE PLC	MARKS AND SPENCER	4/20/2022	4/20/2025	Active	AED 1,000	GBP 238.10	AED 1,000
PK2GUAI221104505	GOODCARE PLC	MARKS AND SPENCER	4/20/2022	4/20/2025	Active	AED 1,000	GBP 238.10	AED 1,000
PK2GUAI221104509	GOODCARE PLC	MARKS AND SPENCER	4/20/2022	7/19/2022	Active	AED 2,000	GBP 476.19	AED 2,000
PK2GUAI221104501	GOODCARE PLC	MARKS AND SPENCER	4/20/2022	4/20/2025	Active	AED 2,300	GBP 547.62	AED 2,300
PK2GUAI221104508	GOODCARE PLC	MARKS AND SPENCER	4/20/2022	4/20/2025	Active	AED 1,000	GBP 238.10	AED 1,000
PK2GUAI221104504	GOODCARE PLC	MARKS AND SPENCER	4/20/2022	4/20/2025	Active	AED 2,300	GBP 547.62	AED 2,300
PK2GUAI221104510	GOODCARE PLC	MARKS AND SPENCER	4/20/2022	4/20/2025	Active	AED 2,300	GBP 547.62	AED 2,300
PK2GUAI221104502	GOODCARE PLC	MARKS AND SPENCER	4/20/2022	4/20/2025	Active	AED 1,000	GBP 238.10	AED 1,000
PK2GUAI221104512	GOODCARE PLC	MARKS AND SPENCER	4/20/2022	4/20/2025	Active	AED 2,300	GBP 547.62	AED 2,300
PK2GUAI221104516	GOODCARE PLC	MARKS AND SPENCER	4/20/2022	4/20/2025	Active	AED 2,000	GBP 476.19	AED 2,000
PK2GUAI221104513	GOODCARE PLC	MARKS AND SPENCER	4/20/2022	4/20/2025	Active	AED 20,000	GBP 4,761.90	AED 20,000

Islamic Lodge Claims - Search Results

Field Name	Description
Search Result	
Guarantee Number	The guarantee number of the Islamic Lodge guarantee against which the user can lodge a claim.
Applicant Name	The name of the applicant.
Beneficiary Name	The name of the beneficiary of the Islamic guarantee.
Issue Date	The date on which the Islamic guarantee issued.
Expiry Date	The expiry date of the Islamic guarantee.
Guarantee Status	The status of the issued Islamic guarantee.



Field Name	Description
Undertaking Amount	The undertaking amount along with the currency for which the Islamic guarantee is issued.
Equivalent Undertaking Amount	The equivalent undertaking amount along with the currency for which the Islamic guarantee is issued.
Outstanding Amount	The outstanding amount along with the currency of the issued Islamic guarantee.
Equivalent Outstanding Amount	The equivalent outstanding amount along with the currency of the issued Islamic guarantee.
Claims	The claimed amount.

 Click the <u>Guarantee Number</u> link to view the guarantee claim details. The Islamic Lodge Claims detail screen appears. OR

Click the **Download** icon to download all or selected columns in the Claim details list. You can download the list in PDF or CSV formats.

5. Click on the Manage Column icon to setup a column preferences by rearranging or removing columns.

25.2 Islamic Lodge Claims - Detail

The user can enter the details required for a claim that is to be lodged against the issued guarantee. After entering the required information he has to send the application to his bank (OBTFPM).

To lodge a claim:



Islamic Lodge Claims – Detail

			ATM & Branch Locator English
E 🕼 futura bank	Search	h	Q Q Welcome, sagar islamicchecker V Last login 6/1/25, 6:01 PM
Islamic Lodge Claims Etisalat ***213			
rty Name gthia Group	Claimed to Guarantee Reference No. 091GUAI231849001	Beneficiary Name Etisalat	Outstanding Amount AED 200
ore information			
31L			
Date of Demand			
Required			a 🗨
22G Demand Type			.
Pay or Extend O Pay Only			Information You can lodge a claim against the guarantee
316			received using this facility and by providing the details here.
New Expiry Date			
Required			
32B Claim Amount			
AED - AED 100.00			
78 Additional Amount Information			
Additional Amount Information			
49A			
Complete Demand	•		
722 Sender to Receiver Information Type Information			
Special Instructions Type Information			
rype mormation			
Attachments			
Drag and Drop Select or drop files here.			
File size should not be more than 5 MB. Supp	orted files: .JPEG, .PNG, .DOC, .PDF, .TXT, .ZIP. M	fultiple files can be uploaded at a time	2
ADDRESSPROOF	ADDPROOF	ore and space) Add Remarks	
LetterofCredit.txt			
Upload Delete All			
	orted files: .JPEG, .PNG, .DOC, .PDF, .TXT, .ZIP. M	lultiple files can be uploaded at a time	
	or Document name (alphanumeric, dot, undersco		
✓ I accept the Terms & Conditions			
Preview Draft Copy			
Submit Cancel Back			-
			
	Copyright @ 2006, 2020, Oracle and/or its affilia	ates. All rights reserved. SecurityInform	ation Terms and Conditions



Field Name	Description
Party Name	The party name of the customer.
Claimed to Guarantee Reference No.	The guarantee reference number against which user has to lodge a claim.
Beneficiary Name	The name of the beneficiary of the Islamic guarantee to be claimed.
Outstanding Amount	The outstanding amount along with the currency of the Islamic guarantee.
Lodgement Date	The date on which the claim was lodged.
	This field appears if the user click on More Information link.
Expiry Type	The type of validity of Islamic guarantee.
	This field appears if the user click on <u>More Information</u> link.
Expiry Date	The expiry date of the Islamic guarantee.
Expiry Date	This field appears if the user click on More Information link.
Demand Indicator	Displays the details of whether the multiple or partial demands are permissible while initiating Islamic Guarantee claim.
	This field appears if the user click on More Information link.
Date of Demand	The date on which the demand was raised by the beneficiary.
Demand Type	This field specifies the type of demand.
	Values are:
	Pay or Extend
	Pay Only
New Expiry Date	The new expiry date of the Islamic Guarantee.
	This field appears, if you select Pay Only option in the Demand Type field.
Claim Amount	The amount to be claimed against the guarantee.
	The user has to select the claim currency.
Additional Amount Information	The details on additional amount.



Field Name	Description
Demand Statement	The demand statement.
Presentation Completion Details	The details of presentation completion. Applicable only if demand statement is provided.
Sender To Receiver Information	The additional information for the receiver.
Special Instructions	Any instructions provided to bank for lodging a claim is mentioned here.
Attachments	The supporting document that needs to be attached.

- 6. From the **Date of Demand** field, select the date of demand of the guarantee.
- 7. In the **Demand Type** field, select the type of demand.
- 8. If you have selected Pay or Extend option in the Demand Type field:
- 9. In the New Expiry Date field, select the new expiry date of the guarantee.
- 10. In the **Claim Amount** field, select the Currency and enter the claim amount.
- 11. In the **Additional Amount Information** field, enter the details of additional information for lodging the claim.
- 12. In the **Demand Statement** field, enter the details of demand statement.
- 13. In the **Presentation Completion Details** field, enter the details of presentation completion.
- 14. In the **Sender To Receiver Information** field, enter the additional information for the receiver.
- 15. In the **Special Instructions** field, enter the instructions provided to bank for lodging the claim.
- 16. Click **Attachments** to upload the document. The Attach Document popup window appears. Browse and select the required document present on your computer.
- 17. Select the Kindly Go through all the Standard Instructions, check box.
- 18. Click the <u>Kindly Go through all the Standard Instructions</u> link to view the customer instructions maintained by bank from back office.
- 19. Select the Terms and Conditions check box to accept the Terms and Conditions.
- 20. Click **Preview Draft Copy** to have a preview of draft.
- Click Submit. The transaction is saved and the Islamic Lodge Claims Review screen appears. OR

Click **Back** to go back to previous screen.

OR

Click Cancel to cancel the transaction, The Dashboard appears.

22. Verify the details, and click **Confirm**. OR

Click Cancel to cancel the transaction. The Dashboard appears.



OR

Click **Back** to go back to previous screen.

23. The success message appears along with the reference number. Click **OK** to complete the transaction.

<u>Home</u>



26. View Claims

The user can view the details of the lodge claim for the Inward Guarantee. The user can also view the details of the claim lodge by the Beneficiary, for the Outward Guarantee.

This option allows the user to view the details of the Inward Guarantee and Outward Guarantee claim.

Pre-Requisites

• User must have a valid corporate party Id and login credentials in place

How to reach here:

Dashboard > Toggle menu > Trade Finance > Bank Guarantee > Inward Bank Guarantee > View Claim

OR

Dashboard > Toggle menu > Trade Finance > Bank Guarantee > Outward Bank Guarantee > View Claim

26.1 Search Claims

User can search the bank guarantee against which he wants to lodge a claim.

To search a lodged claim:

1. Navigate to View Claims screen.

2. Click \checkmark to filter based on the filter criteria. The Filter overlay screen appears.

View Claim - Guarantee Search

≡	📮 Futura Ba	ink	Q What would y	ou like t	o do today?				Filters	×
									Bank Guarantee Reference Number	
				1997						_
									Claim Number	
	Related Party			→						
									Claim Date From 12/1/2022]
4	15 Record(s)									
									Claim Status 🗸	
	Filter		8							_
	Claim Number	Guarantee Number	Beneficiary Name	٥	Claim Date	0	Claim Amount	Undertakin Amour	Transaction Type	
	1	PK2GUAD22110557	3 GOODCARE F	PLC	12/28/20	22				
	1	PK2GUAD22110557	8 GOODCARE F	PLC	12/28/20	22			Apply Cancel Clear	
	1	PK2GUAD22110557	9 GOODCARE F	LC	12/28/20	22			Help	
	1	PK2GUAD22110558	5 GOODCARE F	PLC	12/28/20	22				



Field Description

Field Name	Description						
Bank Guarantee Reference Number	The inward/ outward guarantee reference number against which user has lodged a claim.						
Beneficiary Name	The name of the beneficiary of Inward Guarantee claims. This field appears for Inward Bank Guarantee/Stand By LC .						
Applicant Name	The name of the applicant for Outward Guarantee claims. This field appears for Outward Bank Guarantee/Stand By LC .						
Claim Number	The claim registered under the guarantee.						
Claim Date Range	The claim date range to select the Claims as per the selected period.						
Claim Status	The status of the lodged claim. The options are: • Lodged • Rejected						
	 Settled Injunction Received Query to Extend or Settle Extended 						
Transaction Type	The transaction type of transaction to filter the claims based on Guarantee and Stand By LC.						

 Enter the search criteria and click Search. The search results matching search criteria appears on the screen. OR

Click **Reset** to reset the data entered.



	N CI	aim Islami	С										
		Manandon I		1000	7117				146.620		11		
Related Party					→								
2 Record(s)									√ Filters	🕹 Download	d 🔻	III Manage Co	lumns
				-									
Filter				8									
Filter Claim Number	٥	Guarantee Number	٥	8 Beneficiary Name	٥	Claim Date	٥	Claim Amount	Undertaking Amount	Claim Status	¢	Transaction Type	0
Claim	٥			Beneficiary	Ý				Undertaking Amount 2000		\$		¢

View Claims - Guarantee Search Results

Field Name	Description
Search Result	
Claim Number	The claim number registered under the guarantee.
Guarantee Number	The inward/ outward guarantee number.
Applicant Name	The name of the applicant. This field appears for Outward Bank Guarantee/Stand By LC .
Beneficiary Name	The name of the beneficiary of Inward Guarantee claims. This field appears for Inward Bank Guarantee/Stand By LC .
Claim Date	The date on which the claim is lodged.
Claim Amount	The claimed amount.
Undertaking Amount	The undertaking amount along with the currency for which the guarantee is issued.
Claim Status	Search result displays the transactions based on the selected claim status.
Transaction Type	The transaction type of transaction.

^{4.} Click the <u>Claim Number</u> link to view the claim details. The View Claims details screen appears.



OR

Click the **Download** icon to download all or selected columns in the View Claim details list. You can download the list in PDF or CSV formats.

5. Click on the Manage Column icon to setup a column preferences by rearranging or removing columns.

26.2 View Claim Details

The user can view the details entered for a claim that is lodged against the issued guarantee.

To view a claim:

View Claim – Details

😑 💐 Futura Bank		Q What would you like to do to	oday?		Û 📟 OC
↑	-646				
View Claim Islamic GOODCARE PLC ***04	14				
Guarantee Number 000GUAD211251001	Claim Nun 2	nber Claim Status Lodged	Lodgement Date 5/5/21	Claim Expiry 8/3/21	Date
View Claim Det	ails	View Claim Details			
Attached Docu	ments	31L Date of Demand 5/5/21		32B Claim Amount GBP 1,000.00	
Charges & Taxe	15	49A Demand Statement		78 Additional Amount Information	
SWIFT Messag	es	22G Demand Type		31E New Expiry Date	
Advice		Settle 72Z		8/3/21	
		Sender to Receiver Information			
		Back			G
		Copyright © 2006, 2023, Oracle and/or its affil	liates. All rights reserved. Security in	formation Terms and Conditions	

Field Name	Description
Guarantee Number	The guarantee number of the guarantee against which the user has lodged a claim.
Claim Number	The claim number of the lodged claim.
Claim Status	The status of the lodged claim.
Lodgement Date	The date on which the claim was lodged.



Field Name	Description
Claim Expiry Date	The expiry date of the claim.
View Claim Detai	Is
Date of Demand	The date on which the demand was raised by the beneficiary.
Demand Statement	The demand statements.
Demand Type	This field specifies the type of demand.
	Values are:
	Pay or Extend
	Pay Only
Sender To Receiver Information	The additional information for the receiver.
Instruction	Displays the special instructions details which is fetched from Remarks field of OBTF.
Claim Amount	The amount to be claimed against the guarantee.
	The user has to select the claim currency.
Additional Amount Information	The details on additional amount.
New Expiry Date	The new expiry date of the Guarantee.
	This field appears if you select Pay Only option in the Demand Type field.

6. Click Settle to initiate a settlement of Claim. The Bank Guarantee Settlement screen appears. (For more information refer Bank Guarantee/Stand By LC Settlement transaction in this User Manual.)

Click **Back** to navigate back to previous screen.

Note: Settle button is not applicable for Claims under Inward Guarantee.

26.3 Attached Documents

You can view the list of all documents specific to claim attached under the Claim at every respective stage of the claim.



OR

7. Click **Attached Documents** tab to view the list of all documents uploaded or to attach document.

The Attached Documents details appears in the View Claim screen. OR Click Back.

The View Claim screen appears.

≡	📄 Futura Bank	Q Wh	at would you like to do today	?		Û 📷 OC
1						
	View Claim Islamic GOODCARE PLC ***044				1715-555 1715-555 1717-555	
	Guarantee Number Cla PK2GNAI211611504 2	im Number	Claim Status Injunction Received	Lodgement Date 6/10/21	Claim Expiry Da 12/1/22	te
	View Claim Details	Attache	ed Documents			
	Attached Documents	Curren	tly no documents attached to	o this contract		
	Charges & Taxes	Back				
	SWIFT Messages					
	Advice					
		Copyright © 20	006, 2023, Oracle and/or its affiliates. A	Il rights reserved. SecurityInformati	on Terms and Conditions	

Field Description

Field Name	Description
Sr No	The serial number of the attached document records.
Document Id	Displays the unique identification number for the attached document. Displays the link to download the attached document.
Document Category	Displays the category of the document uploaded.
Document Type	Displays the type of the document uploaded.
Remarks	Displays the notes added, if any, for attaching the document.
8. Click the requi	red link in the Document ID column to download the attached document.

 Click the required link in the Document ID column to download the attached document. OR Click Back. The View Claim screen appears.

26.4 Charges & Taxes

This tab lists charges and taxes specific to claim generated at every respective stage of the claim.

9. Click **Charges & Taxes** tab to view list of charges, commissions and taxes for the claim. The **Charges** detail appears in the **View Claim** screen.



OR Click **Back**. The **View Claim** screen appears.

≡	F	utura Bank	C	Q What would you li	ke to do today?				Û. 📷 OC
1									
		aim Islamic ARE PLC ***044							
			Claim Number 5	Claim Sta Lodged	itus	Lodgement Da 5/5/21	te	Claim Expiry Date 8/3/21	
		View Claim Details	5	Charges & Taxes					
		Attached Docume	nts	Charges					
		Charges & Taxes		Account No		I	Description of Charges		Amount
		SWIFT Messages				I	LI Advising Charges		50.00
		Advice		Total Charges					50.00
				Commissions Account No	Des	scription of Co	nmissions		Amount
				No data to display.	Des				Amount
				i to data to display.					
				Taxes					
				Account No	Description of	Taxes	Value Date	Amount	Equivalent Amount
				No data to display.					
				Back					
			Conur	ioht @ 2006-2023. Oracle ar	vd/or.its.affiliates. All.r	ights reserved ISoci	rityloformationlTerms and Cor	vditions	Help

/iew Claim – Charges,	Commissions	&	Taxes ta	b
-----------------------	-------------	---	----------	---

Field Name	Description
Charges	
Account No	Debit account number of the applicant.
Description of Charges	Displays the description of charges applicable.
Amount	Displays the amount of charges.



Field Name	Description
Total Charges	Displays the total charge amount.
Commissions	
Account No	Debit account number of the applicant.
Description of Commissions	Displays the description of commission applicable.
Amount	Displays the amount of commission.
Total Commission	Displays the total commission amount.
Taxes	
Account No	Debit account number of the applicant.
Description of Taxes	Displays the description of taxes applicable.
Value Date	Displays the value date of the taxes.
Amount	Displays the amount of taxes.
Equivalent Amount	t Displays the equivalent amount of taxes.
Total Taxes	Displays the total tax amount.

Note: If there is a Relationship pricing maintained for the customer, the same would be reflected in the charges instead of the standard pricing.

26.5 SWIFT Messages

This tab lists and displays list of all SWIFT messages specific to claim generated at every respective stage of the claim.

 Click SWIFT Messages tab. the summary of all the SWIFT messages between both the parties appears. OR Click Back. The View Claim screen appears.

View Claim – SWIFT Messages tab



📑 Futura Bank	٩	What woul	d you like to do today?				Ô‱ oo
View Claim Islamic GOODCARE PLC ***044							
Guarantee Number PK2GUAI21125A0DY	Claim Number 2		Claim Status Lodged	Lodgement D 5/5/21		Claim Expiry Date 8/3/21	
View Claim Details	s SV	VIFT Messa	ges				
Attached Docume	ents	Sr No. ≎	Message ID 🗘	Date 🗘	Description \$	Sending/Receiving 🗧 🗧	Message Type
Charges & Taxes		1	0562271931853222	5/5/21	Guarantee Claim Advice	GOODCARE PLC	GUA_CL
SWIFT Messages							
Advice							
		Back					
	Copyrig	ht © 2006, 202	3, Oracle and/or its affiliates. All	l rights reserved. S	ecurityInformation Terms and Cond	itions	

Field Description

Field Name	Description
Sr. No.	The serial number of the SWIFT messages.
Message ID	Unique identification number for the message.
Date	Date of sending advice.
Description	The SWIFT message detailed description.
Sending/Receivi ng Bank	This displays the name of bank who has sent/received the message
Message Type	This shows the type of message sent/received such as MT 740etc
Action	The action to be taken that is to download the SWIFT details.

11. Click on the desired Message ID to view the respective SWIFT details. The SWIFT detail appears in popup window along with the event date and description.

12. Click the **Download** link against the SWIFT messages to download in selected format like PDF or CSV formats, if required.



26.5.1 SWIFT Message Details

	3/29/23 Guarantee Claim Advice Instance Type and Transmission n Application - Outgoing Draft
Priority/Delivery : Urg	ent Message HeaderBuarantee/Standby Letter of Credit Demand : AAEMNL21XXX AGEMENT B.V.
AAEMNL21XXX Receiver Swift addres: MASHREQ BANK CAII MSHQEGCAXXX ENGLAND UK - IND7	RO
	User Header nce : 0562347743588595

Field Description

Field Name	Description
Event Date	Displays the event date.
Event Description	Displays the description of the event.
Description	The details of the SWIFT message.
a. Click 🗙	to close the window.

Note: Only SWIFT messages in which ACK has been received by bank is being displayed.

26.6 <u>Advice</u>

This tab displays the Advice specific to claim generated at every respective stage of the claim.



 Click Advice tab. The summary of all the Advice being exchanged. OR Click Back. The View Claim screen appears.

···· ··· ··· ··· ··· ··· ··· ··· ···

View Claim - Advice Tab

🚍 🛢 Futura Bank 🛛 🔾	What would you like to do today?	Û🚥 oc	
î			
View Claim Islamic GOODCARE PLC ***044		SECTION DE SAM	21 GANA SI SI 27 7 1 63
Guarantee Number Claim Number PK2GNAI211611504 2	Claim Status Injunction Received		laim Expiry Date 2/1/22
View Claim Details	Advice		
Attached Documents	Sr No. ≎ Message ID ≎	Date Description	Event ≎ Action ≎ Description
Charges & Taxes	1 3162243255727417	6/10/21 Guarantee Claim Advice	Claim Lodgement Download
SWIFT Messages			
Advice			
	Back		
Соруг	ight © 2006, 2023, Oracle and/or its affiliates. A	Il rights reserved. SecurityInformation Terms and Conditio	ins

Field Description

Field Name	Description
Message ID	Unique identification number for the message.
Date	Date of sending advice.
Description	The detail description of advice.
Event Description	Displays the description of the event.
Action	The action to be taken that is to download the advice details.

14. Click on the desired Message ID to view the respective advice details. The advice detail appears in popup window along with the event date and description.

15. Click the **Download** link against the advice to download in selected format like PDF or CSV formats, if required.



26.6.1 Advice Details

Event Date	7/31/23	
Event Description DEBIT ADVICE/TAX IN	Claim Lodgement	
DATE: 31-JUL-23 PAGE BRANCH ID: BRANCH NAME: BANK TRN: 100282764 TRANS TIME:		
Air Arabia Air Arabia		
Debit Advice		

Field Description

Field Name	Description		
Event Date	Displays the event date.		
Event Description	Displays the description of the event.		
Description	The details of the advice.		

i. Click \land to close the window.

16. Click Back.

The View Inward Guarantee screen appears.

<u>Home</u>



27. Modify Claims

The user can view and modify the details of the lodge claim for the Outward Guarantee. The user can update the details of the claim lodge by the Beneficiary, for the Outward Guarantee.

Pre-Requisites

User must have a valid corporate party Id and login credentials in place .

How to reach here:

Dashboard > Toggle menu > Trade Finance > Bank Guarantee/ Stand By LC > Outward Bank Guarantee/ Stand By LC > Modify Guarantee Claim > Modify Claim

27.1 Search Claims

User can search the bank guarantee against which he wants to modify the lodged claim.

To search a lodged claim:

1. Navigate to Modify Claims screen.

2.Click ∇ to filter based on the filter criteria. The Filter overlay screen appears.

Modify Claim - Guarantee Search

=	👕 Futura Bank	Q What would you like to do today?	F	ilters	×
	↑ Modify Claim Islam GOODCARE PLC ***044	nic		Bank Guarantee Reference Number	
<u> 1</u>	Related Party			Claim Number	
	1 Record(s)		•	Claim Date Range	
	Filter	8		Claim Status	•
	Claim Number © Guarantee Number		Claim Amount	Transaction Type	•
	1 PK2GLIR2211030	02 GOODCARE PLC 7/19/2022	GBP 5,000.00		
	 All authorized and on hold transaction Displayed Local currency amount is in 	is are listed here. Others will be listed once app dicative and actual amount may differ.	roved. Please contact the bank for	Apply Cancel Clear Hey, I am here to help if you need it!	Į)



Field Description

Field Name	Description					
Bank Guarantee Reference Number	The inward/ outward guarantee reference number against which user has odged a claim.					
Claim Number	The claim registered under the guarantee.					
Claim Date Range	The claim date range to select the Claims as per the selected period.					
Claim Status	The status of the lodged claim.					
	The options are:					
	• Lodged					
	Rejected					
	Settled					
	Injunction Received					
	Query to Extend or Settle					
	Extended					
Transaction Type	The transaction type of transaction to filter the claims based on Guarantee and Stand By LC.					

Click **Cancel** to cancel the transaction. The **Dashboard** appears.

OR

Click **Clear** to clear the search criteria.

Modify Claims - Guarantee Search Result



🖱 Futura	Banl	c	Q 1	What would y	ou like to a	do today?						Û	0
		Claim Islan	nic										
				No. 7777					140 GYG		70		
Related Party					→								
Record(s)									V Filters	⊥ Download	4 🔻	Manage Col	umns
Filter				8]								
Claim Number	0	Guarantee Number	٥	Applicant Name	\$	Claim Date	٥	Claim Amount	Undertaking Amount	Claim Status	٥	Transaction Type	٥
1		PK2GLIR2211030	002	GOODCAR	E PLC	7/19/20	022	GBP 5,000.00	GBP 50,000.00	Lodged		Guarantee	
		on hold transaction rrency amount is in					e appro	ved. Please contact the b	oank for details.	Hev I	am ber	e to help if you	
 Displayed Lo 	car cu	rrency amount is in	laicativ	e anu actual a	imount ma	ay amer.				Hey, I need		e to help if you	

Field Name	Description
Search Result	
Claim Number	The claim number registered under the guarantee.
Guarantee Number	The inward/ outward guarantee number.
Applicant Name	The name of the applicant.
Claim Date	The date on which the claim is lodged.
Claim Amount	The claimed amount.
Undertaking Amount	The undertaking amount along with the currency for which the guarantee is issued.
Claim Status	Search result displays the transactions based on the selected claim status.
Transaction Type	The transaction type of transaction.

- 4. Click the <u>Claim Number</u> link to view the claim details. The View Claims details screen appears.
- 5. Click the **Download** icon to download all or selected columns in the View Claim details list. You can download the list in PDF or CSV formats.
- 6. Click on the Manage Column icon to setup a column preference by rearranging or removing columns.



View Claim Details

The user can view the details entered for a claim that is lodged against the issued guarantee.

To view a claim:

View Claim – Details

😑 📮 Futura Bank	Q What would you like to do today?		Ĉ∞ oc
↑ Modify Claim Islam GOODCARE PLC ***044	nic		
Guarantee Reference Number PK2GLIR221103002	Claim Number 1	Undertaking Amount Claim Amou GBP 50,000.00 GBP 5,000	
Claim Response Charges, Commissions & Taxes Attachments	View Claim Details 31L Date of Demand 4/20/2022 28 Claim Amount GBP 5,000.00 49A Demand Statement Claim Response Reject Claim	78 Additional Amount Information 226 Demand Type Settle 316 New Expiry Date 722 Sender to Receiver Information	
	773 Reason for Refusal Incomplete information Instruction Next Cancel	778 Disposal Of Documents Disposed documents Required	Required

Field Name	Description
Guarantee Reference Number	The guarantee reference number of the guarantee against which the user has lodged a claim.
Claim Number	The claim number of the lodged claim.
Undertaking Amount	The undertaking amount along with the currency for which the guarantee is issued.
Claim Amount	The claimed amount.
View Claim Deta	ils
Date of Demand	The date on which the demand was raised by the beneficiary.



Field Name	Description			
Claim Amount	The amount to be claimed against the guarantee.			
	The user has to select the claim currency.			
Demand Statement	The demand statements.			
Additional Amount Information	The details on additional amount.			
Demand Type	This field specifies the type of demand.			
	Values are:			
	Pay or Extend			
	Pay Only			
New Expiry Date	The new expiry date of the Guarantee.			
	This field appears if you select Pay Only option in the Demand Type field.			
Sender To Receiver Information	The additional information for the receiver.			
Claim Response	The response of the lodged claim.			
	The options are:			
	• Extend			
	Settle Claim			
	Reject Claim			
	Legal Injuction			
Below fields appe	ars if Reject Claim option is selected from Claim Response list.			
Reason for Refusal	Specify the reason for refusal of lodged claim.			
Disposal Of Documents	Specify the text for disposal of documents.			
Instruction	Displays the special instructions details which is fetched from Remarks field of OBTF.			

7. Modify the details, if required.



- 8. From the **Claim Response** list, select the appropriate option.
- 9. If you select Reject Claim option, specify the **Reason of Refusal** and **Disposal Of Documents.**
- 10. Click **Next** to save the details entered and proceeds to next level of details. OR

Click **Cancel** to cancel the transaction, The Dashboard appears.

27.2 Charges & Taxes

This tab lists charges and taxes specific to claim generated at every respective stage of the claim.

 Click Charges & Taxes tab to view list of charges, commissions and taxes for the claim. The Charges detail appears in the Modify Claim screen. OR Click Back. The Modify Claim screen appears.

Modify Claim – Charges, Commissions & Taxes tab

=	📑 Futura Bank	Q What would you like to do too	day?		⊕ [©] oc
	↑ Modify Claim Isla GOODCARE PLC ***044	amic			
	Guarantee Reference Number PK2GUIR221106092	Claim Number 2	Undertaking Amount GBP 10,000.00	Claim Amount GBP 200.00	
	Claim Response	Charges			
	Charges, Commissions & Taxes	Account No	Description of Charges		Amount
	Attachments	xxxxxxxxxx0017	SWIFT CHARGES FOR LC ISSUE		GBP 50.00
		xxxxxxxxxx0017	COURIER CHARGES FOR LC ISSUE		GBP 121.00
		xxxxxxxxx0017	LC Charges receivables		GBP 50.00
		xxxxxxxxxx0017	LC Charges receivables		GBP 50.00
		xxxxxxxxx0017	LC Charges receivables		GBP 50.00
		xxxxxxxxxx0017	LC Charges receivables		GBP 50.00
		Total Charges			GBP 371.00
		Commissions			
		Account No	Description of Commissions		Amount
		No data to display.			
		Taxes			
		Account No	Description of Taxes		Amount
		No data to display.			
		Next Cancel Back			—



Field Name	Description
Charges	
Account No	Debit account number of the applicant.
Description of Charges	Displays the description of charges applicable.
Amount	Displays the amount of charges.
Total Charges	Displays the total charge amount.
Commissions	
Account No	Debit account number of the applicant.
Description of Commissions	Displays the description of commission applicable.
Amount	Displays the amount of commission.
Total Commission	Displays the total commission amount.
Taxes	
Account No	Debit account number of the applicant.
Description of Taxes	Displays the description of taxes applicable.
Value Date	Displays the value date of the taxes.
Amount	Displays the amount of taxes.
Equivalent Amount	t Displays the equivalent amount of taxes.
Total Taxes	Displays the total tax amount.

Note: If there is a Relationship pricing maintained for the customer, the same would be reflected in the charges instead of the standard pricing.

27.3 Attached Documents

You can view the list of all documents specific to claim attached under the Claim at every respective stage of the claim. You can also add multiple documents if required, or delete the existing documents.



 Click Attached Documents tab to view the list of all documents uploaded or to attach document. The Attached Documents details appears in the Modify Claim screen.

OR Click Back.

The Modify Claim screen appears.

Modify Claim – Attached Documents

≡		Futura Bank	Q What would you like to do today?			Ôoc
	î	Modify Claim Islan GOODCARE PLC ***044	nic			
		intee Reference Number SUIR221106092	Claim Number 2	Undertaking Amount GBP 10,000.00	Claim Amount GBP 200.00	
		Claim Response Charges, Commissions &	Attachments			
		Taxes Attachments	Drag and Drop Select or drop files here.			
			File size should not be more than 5 JPEG, PNG, DOC, PDF, TXT, Multi at a time. The characters that are available to name (alphanumeric, dot, underso: Please click on Upload to attach the OU Document () Document Type Aadha LetterofCredit.txt Upload Delete All It laccept the Terms & Condition	tiple files can be uploaded to used for Document ore and space) documents. Remarks		
			Preview Draft Copy Submit Cancel Back			

Field Name	Description
Sr No	The serial number of the attached document records.
Document Id	Displays the unique identification number for the attached document. Displays the link to download the attached document.
Document Category	Displays the category of the document uploaded.
Document Type	Displays the type of the document uploaded.
Remarks	Displays the notes added, if any, for attaching the document.



- 13. Click **Drag and Drop** to browse and select the required document present on your computer. The **Attach Document** popup window appears.
- 14. Select the required document present on your computer to upload.
- Click Upload to upload document. The Attach Documents tab appears along with list of attached documents. OR

Click Delete All to delete the uploaded documents.

- 16. Select the Terms and Conditions checkbox to accept the Terms and Conditions.
- 17. Select the Kindly Go through all the Standard Instructions, check box.
- 18. Click Preview Draft Copy to have a preview of draft.
- 19. Click **Submit**. The transaction is saved and the **Claims Review** screen appears. OR

Click **Back** to go back to previous screen.

OR

Click **Cancel** to cancel the transaction, The **Dashboard** appears.

20. Verify the details, and click **Confirm**.

OR

Click **Cancel** to cancel the transaction. The **Dashboard** appears. OR

Click Back to go back to previous screen.

21. The success message appears along with the reference number. Click **OK** to complete the transaction.



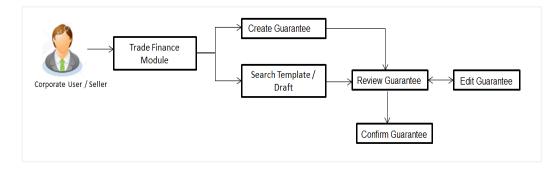
28. Initiate Islamic Outward Guarantee/Stand By LC

Using this option, you can apply for an Outward Bank Guarantee (BG). For the BG application, you must enter the details under the five heads of the application available in this option viz. Parties, Commitment Details, Bank Instructions and Guarantee Advice and Attachments. The Outward Guarantee application goes through the "Maker-Checker" cycle and once it is authorized, the details are sent to the host system.

Pre-Requisites

• User must have a valid corporate party Id and login credentials in place

Workflow



User has three options to initiate Collection

- a. Using existing Templates
- b. Using existing Drafts
- c. Initiating Guarantee (New Application)

These are explained in detail underneath.

How to reach here:

Dashboard > Toggle menu > Trade Finance > Bank Guarantee/Stand By LC > Outward Bank Guarantee/Stand By LC > Initiate Outward Guarantee/Stand By LC – Islamic > Initiate Islamic Outward Guarantee/Stand By LC

28.1 Search Islamic Guarantee/Stand By LC template

User can save guarantee application as a Template so that same can be used for creation of similar kind of Collections, if required in future repeatedly. User can search the saved guarantee template using Template Name. Also, it has different access levels for user to save.

Note: Guarantee Application saved as **Template** can be re used any number of times for Guarantee Initiation.

To search the Islamic Guarantee template:

- 1. In the **Search** field, enter the template name.
- 2. Click \bigcirc . The saved guarantee templates appears based on search criteria.



😑 🛢 Futura Bank	Q What would you like to do today?	Û <u>∞</u> oc
↑ Initiate Islamic Out GOODCARE PLC 1***044	ward Guarantee/Stand By LC	
• Your application for Initiate I click here	Sank Guarantee was auto saved, to resume your application please	×
Templates Copy & Initiate E	Drafts	Initiate Outward Guarantee
Templates	Q Search	
Bulktestnewmlemd Updated on 5/10/23 Public		
Beneficiary Name Product Hdfc bank Guarantee Issuance Reissuance upon receiving request Amount		
GBP 4,000.00		9
	Conversity @ 2006-2023. Oracle and /or its affiliates. All rights reserved [SecurityInformation] Terms and Conditions	

Initiate Islamic Outward Guarantee/Stand By LC - Templates - Search Result

Field Description

Field Name	Description
Search Result	
Name	The name using which template is stored and can be clicked to initiate a Guarantee application.
Updated On	The latest updated date of the template.
Access Type	The type of access granted to template whether it is public or private.
Beneficiary Name	The name of the beneficiary of the Islamic Outward Guarantee.
Created by	The name of the maker who created the template.
Product	Product for the given Islamic Bank Guarantee.
Amount	The currency and amount of the Islamic Outward Guarantee application.

3. Click Initiate Outward Guarantee. The Initiate Islamic Outward Guarantee/Stand By LC screen appears.



OR Click **Cancel** to cancel the transaction, The **Dashboard** appears. OR

Click to view the initiate Islamic Outward Guarantee template as Summarized or Tabular view.

28.2 Copy and Initiate Outward Guarantee/Stand By LC

User can initiate trade transaction by copying the contents from a similar and existing trade instrument, so that he does not have to provide the details again.

To search the Outward Guarantee:

- 1. In the **Search** field, enter the Bank Guarantee Number with its reference number.
 - 2. Click $^{ ext{Q}}$. The saved Outward Guarantee appears based on search criteria.

OR Click **Clear** to reset the data entered. OR

Click **Cancel** to cancel the transaction.



📄 Futura Bank	Q What would	you like to do today?				Û@
↑ Initiate Islan GOODCARE PLC ***044	nic Outward Gua	arantee/Stand By L	.C			
A A A A A A A A A A A A A A A A A A A				146.646		
Templates Copy & Initiate	Drafts				Initia	te Outward Guarantee
Search Guarantee						
Lookup any previous Bank Gua	arantee with its reference no a					
All Parties		→ →				
196 Record(s)				Filters	↓ Download ▼	Manage Columns
Filter	8					
Guarantee Number 💲	Applicant Name 🗘	Beneficiary Name 🗘	Amount 🗘	Issue Date 💲	Date of Expiry 🗘	Status 🗘
PK2GUIR221106098	GOODCARE PLC	MARKS AND SPENCER	GBP 100.00	4/20/2022	11/28/2022	Active
PK2GUIR221106100	GOODCARE PLC	MARKS AND SPENCER	GBP 100.00	4/20/2022	12/28/2022	Active
PK2GUIR221106130	GOODCARE PLC	ABC CORP	GBP 75,000.00	4/20/2022	12/31/2024	Active
PK2GUIR221106132	GOODCARE PLC	ABC CORP	GBP 75,000.00	4/20/2022	1/30/2026	Active
PK2GUIR221106200	GOODCARE PLC	MARKS AND SPENCER	GBP 100.00	4/20/2022	12/28/2022	Active
PK2GUIR221106210	GOODCARE PLC	MARKS AND SPENCER	GBP 100.00	4/20/2022	11/28/2022	Active
PK2GUIR221106230	GOODCARE PLC	MARKS AND SPENCER	GBP 100.00	4/20/2022	12/28/2022	Closed
PK2GUIR221106097	GOODCARE PLC	MARKS AND SPENCER	GBP 100.00	4/20/2022	12/28/2022	Cancelled
PK2GUIR221106128	GOODCARE PLC	MARKS AND SPENCER	GBP 2,000.00	4/20/2022	8/31/2022	Active
PK2GUIR221106129	GOODCARE PLC	MARKS AND SPENCER	GBP 2,000.00	4/20/2022	4/20/2025	Cancelled
PK2GUIR221106201	GOODCARE PLC	MARKS AND SPENCER	GBP 100.00	4/20/2022	11/2 need it	to help if you

Initiate Islamic Outward Guarantee/Stand By LC - Copy & Initiate - Search Result

Field Name	Description
Bank Guarantee Number	The existing Islamic Outward Guarantee reference number which needs to be copied and similar one initiated.
Applicant Name	The name of the applicant party of the Islamic Outward Guarantee.
Beneficiary Name	The name of the beneficiary of the Islamic Outward Guarantee.
Issue Date Range (From To)	The start and end date of the issuance of Islamic Outward Guarantee.
Undertaking Amount Range (From To)	The currency and the undertaking amount range of the Islamic Outward Guarantee application that are to be searched.
Expiry Date Range (From To)	The expiry start and end date of the Islamic Outward Guarantee that are to be searched.
	This field appears, if you click the More Search Options link.



Field Name	Description
Status	The status of the Islamic Outward Guarantee application. This field appears, if you click the More Search Options link.
Search Result	
Reference No.	The existing Islamic Outward Guarantee reference number to be copy and initiate.
	Click on the link to view the details of Islamic Outward Guarantee initiated.
Applicant Name	The name of the applicant party of the Islamic Outward Guarantee.
Beneficiary Name	The name of the beneficiary of the Islamic Outward Guarantee.
Amount	The currency and amount of the Islamic Outward Guarantee application.
Expiry Date	The expiry date of the Islamic Outward Guarantee.
Issue Date	The start and end date of the issuance of Islamic Outward Guarantee.
Status	The status of the Islamic Outward Guarantee application.

- 3. Click on the desired Outward Guarantee reference number whose details to be copied. The **Initiate Islamic Outward Guarantee/Stand By LC** screen appears.
- 4. Click the **Download** icon to download in the Initiate Outward Guarantee details list. You can download the list in PDF or CSV formats.
 - 5. Click on the Manage Column icon to setup a column preferences by rearranging or removing columns.
 - 6. Do the desired changes and, click **Initiate Islamic Outward Guarantee/Stand By LC** to create new Outward Guarantee.

28.3 Search Islamic Guarantee/Stand By LC Drafts

User can save Guarantee application as a Draft so that it can be used if required in future. User can search the saved Collection draft using Draft Name.

Note: Guarantee Application saved as **Draft** can be used only one time for Guarantee Application initiation.

To search the Islamic Outward Guarantee draft:

- 1. In the **Search** field, enter the draft name.
- 2. Click $^{ ext{O}}$. The saved guarantee draft appears based on search criteria.

Islamic Outward Guarantee/Stand By LC Draft - Search Result



😑 🏮 Futura Bank	Q What would you like to do today	?	Û. 🖦 OC
↑ Initiate Islamic Outv GOODCARE PLC ***044	ward Guarantee/Stand	By LC	
Your application for Initiate click here	Bank Guarantee was auto saved, to resu	ime your application please	×
Templates Copy & Initiate Drafts	Drafts	Q Search	Initiate Outward Guarantee
Test123 Updated on 5/30/23 geneficiary Name Product Test ben Amount AED 10,000	1_test bg template Updated on 3/30/23 _{Beneficiary Name} Product Test1234 Amount GBP 10,000.00		•••
	Copyright © 2006, 2023, Oracle and/or its affiliates.	All rights reserved. Securityinformation Terms and Conditions	Help

Field Description

Field Name	Description
Search Result	
Draft Name	The name of the Guarantee application saved as draft.
Updated On	The date on which the draft is last updated.
Beneficiary Name	The name of the beneficiary of the Outward Guarantee.
Product	Product for the given Bank Guarantee.
Amount	The currency and amount of the Outward Guarantee application.

3. Click Initiate Outward Guarantee. The Initiate Outward Guarantee screen appears. OR

Click **Cancel** to cancel the transaction, The **Dashboard** appears.

4. Click is or to view the initiate Outward Guarantee template as Summarized or Tabular view.

28.4 Initiate an Islamic Outward Guarantee/Stand By LC

Using this option, you can initiate an Islamic Outward Guarantee in the application.

To initiate Islamic Bank Guarantee application:

1. Click Initiate Guarantee on Initiate Outward Guarantee/Stand By LC screen.



≡		Futura Bank	Q What would you like to do today?	
	ſ	Initiate Islamic Ou goodcare PLC ***044	utward Guarantee/Stand By L	2
	-			8 W
			Outward Guarantee Details	
	\oslash	Outward Guarantee Details	Outward Guarantee Details	
	\oslash	Commitment Details	50 Applicant Name	
	\oslash	Presentation Terms and Conditions	GOODCARE PLC	•
	\oslash	Instructions	Address	
	\oslash	Delivery Details	12 King Street lane no 4 London	
	\oslash	Local Undertaking	GB	
	\oslash	Linkages	Accountee	
	\oslash	Charges	NATIONAL FREIGHT CORP	•
		Attachments	Address	
			PKBANK71XXX Country	
			GB	
			22D Form of Undertaking	-
			Demand Guarantee	•
			Select Product GLIS - Islamic Guarantee Issuance-Arrears Perodic F	ш
			Type of Undertaking Customs Guarantee	•
			39F	
			Supplementary Information About Amount	
			22A	
			Purpose of Message Issue of undertaking	•
			40C Applicable Rules	
			Uniform Rules For Demand Guarantees	•
			51	
			Instructing Party Name asd	
			Address	
			asd	
			Country	_
			Andorra	•

Initiate Islamic Outward Guarantee - Outward Guarantee Details



	59A Beneficiary Details			
	○ Existing ● New			
	Beneficiary Name etretyui			
	erreryui			
	Address			
	dfghj			
	Address Line 2			
	Address Line 2			
	Country			
	Andorra	•		
	59A			
	Beneficiary Details			
	○ Existing			
	Beneficiary Name			
	etretyui			
	Address			
	dfghj			
	Address Line 2			
	Country	•		
	Albania	•		
	23X			
	File Identification Email Transfer	ш		
	● SWIFT ○ Mail			
	56A Advising Bank			
	SWIFT Code O Bank Address			
	SWIFT Code Verify			
	Lookup SWIFT Code			
	57A Advising Through Bank			
	SWIFT Code O Bank Address			
	SWIFT Code Verify			
l	ookup SWIFT Code			pm 1
	Next Save As Draft Cancel Back		Hey, I am here to help if you need it!	
			11000 10	T

Field Name	Description	
Party Name	The name of the applicant is displayed.	
Party ID	The party Id of the customer which has access to creating guarantee.	



Field Name	Description	
Limits	Indicates the available limits for Accountee under the selected Line.	
Applicant Details		
Applicant Name	The name of applying party.	
Address	The address of applying party.	
Country	The country of applying party.	
Accountee	The name of the accountee.	
Address	The address of accountee.	
Country	The country of accountee.	
Form of Undertaking	Indicates the form of undertaking. The options are: • Demand Guarantee • Standby Letter of Credit	
Select Product	The product type as coming from Host.	
Type of Undertaking	Indicates the various guarantee type. The options are: Advance Payment Guarantee Bill of Lading Guarantee Customs Guarantee Direct Pay Guarantee Insurance Guarantee Judicial Guarantee Lease Guarantee Other Guarantee Payment Guarantee Performance Guarantee Retention Guarantee Shipping Guarantee Tender Guarantee Warranty/ Maintenance	



Field Name	Description
Narrative	Specify the narrative.
	This field appears if Other Guarantee is selected from Type of Undertaking list.
Supplementary Information About	The additional information about amount, if any.
Amount	The details of the obligator/ Concerning party for the Outward Guarantee, and information for the undertaking such as interests, tolerances.
	+/- Tolerances to be specified as 2n/2n format.
Purpose of Message	Indicates the purpose of message.
	The options are:
	 Issue of undertaking – when selected, Local Undertaking screen is disabled
	 Issuance of counter-counter-undertaking – when selected, Local Undertaking screen gets enabled
	Issuance of counter-undertaking – when selected, Local Undertaking screen and all its field except "Counter SBLC/Guarantee Issuing Bank" field is enabled.
Applicable Rules	Indicates the applicable rules for guarantee.
Instructing Party Name	The name of the obligator or instructing party.
Address	The address of the obligator or instructing party.
Country	The country of instructing party.
Beneficiary Details	Indicates beneficiary party type.
	The options are:
	Existing
	• New
Beneficiary Name	The name of beneficiary party.
	This field allows you to enter the beneficiary's name, if you select New option from Beneficiary Details field.
	This field allows you to select the beneficiary's name, if you select Existing option from Beneficiary Details field.
Address	The address of beneficiary party.
	This field is enabled only if the New option is selected in the Beneficiary Type field.



Field Name	Description	
Country	The country of beneficiary party.	
	This field is enabled only if the New option is selected in the Beneficiary Type field.	
File Identification	The file identification of outward guarantee.	
Medium	The medium of outward guarantee.	
	The options are:	
	• SWIFT	
	• Mail	
Advising Bank	The option to select the mode of advising bank.	
	The options are:	
	SWIFT Code	
	Name and Address	
SWIFT Code	The SWIFT code of Advising Bank.	
Bank Address	The bank address of the Advising Bank.	
Lookup SWIFT Code	Search and select the SWIFT code of the advising bank available in the application.	
	This field is enabled if the SWIFT Code option is selected in the Advising Bank field.	
SWIFT code Look up		
The following fields appea	r on a pop up window if the Lookup SWIFT Code link is clicked.	
Swift Code	The facility to lookup bank details based on SWIFT code.	
City	The facility to search for the SWIFT code based on city.	
Bank Name	The facility to search for the SWIFT code based on the ban name.	
SWIFT Code Lookup - Se	earch Result	
Bank Name	The names of banks as fetched on the basis of the search criteria specified.	
Address	The complete address of each bank as fetched on the basis of the search criteria specified.	



Field Name	Description
SWIFT Code	The list of SWIFT codes as fetched on the basis of the search criteria specified.
Bank Name	The name of Bank who acts on behalf of Advising.
	This field is enabled if the Bank Address option is selected in the Advising Bank field.
Address	The address of Advising Bank.
	This field is enabled if the Bank Address option is selected in the Advising Bank field.
Country	The name of Advising Bank's country.
	This field is enabled if the Bank Address option is selected in the Advising Bank field.
Advising Through Bank	The option to select the mode of advising bank.
	The options are:
	SWIFT Code
	Name and Address
SWIFT Code	The SWIFT code of Advising Through Bank.
Bank Address	The bank address of the Advising Through Bank.
Lookup SWIFT Code	Search and select the SWIFT code of the advising bank, available in the application.
	This field is enabled if the SWIFT Code option is selected in the Advising Through Bank field.
Bank Name	The name of Bank who acts on behalf of Advising Through Bank.
	This field is enabled if the Bank Address option is selected in the Advising Through Bank field.
Address	The address of Advising Bank.
	This field is enabled if the Bank Address option is selected in the Advising Through Bank field.
Country	The name of Advising Bank's country. This field is enabled if the Bank Address option is selected in the Advising Through Bank field.

2. From the Applicant Name list, select the applicant for whom guarantee is to be initiated.

3. From the **Accountee** field, select the accountee.



- 4. From the **Form of Undertaking** list, select the appropriate option.
- 5. From the **Select Product** look up, select the appropriate option.
- 6. From the **Type of Guarantee** list, select the appropriate option.
- 7. From the **Purpose of Message** list, select the appropriate option.
- 8. From the **Applicable Rules** list, select the appropriate option
- 9. In the Instructing Party Name field, enter the name of Obligator / Instructing party.
- 10. In the Address field, enter the address of Obligator / Instructing party.
- 11. From the **Country** list, select the country of Obligator / Instructing party.
- 12. In the Beneficiary Details field, select the appropriate option to select the beneficiary.
 - a. If you select **Existing** option:
 - i. From the **Beneficiary Name**, select the appropriate option.
 - b. If you enable **New** option:
 - i. In the **Beneficiary Name** list, enter the name of the beneficiary.
 - ii. In the Address field, enter the address of the beneficiary.
 - iii. From the **Country** list, select the appropriate country.
- 13. In the **Advising Bank** field, select the appropriate option.
 - a. If you select Swift Code option, use the lookup and select the right swift code or enter the SWIFT Code and click Verify. The Advising Bank detail appears. OR

If you select Bank Address option:

- i. In the **Name** field, enter the name of the advising bank.
- ii. In the Address (1-3) field, enter the address of the advising bank.
- iii. From the Country list, select the appropriate country.
- 14. In the Advising Through Bank field, select the appropriate option.
- If you select Swift Code option, use the lookup and select the right swift code or enter the SWIFT Code and click Verify. The Advising through Bank detail appears. OR

Click Reset to cancel entered details.

OR

If you select Bank Address option:

- i. In the Name field, enter the name of the advising bank.
- ii. In the Address (1-3) field, enter the address of the advising bank.
- iii. From the **Country** list, select the appropriate country.
- 16. Click Next or click the Commitment Details tab.

The Commitment Details tab appears in the Initiate Islamic Outward Guarantee screen. OR

Click Save As Draft, system allows transaction details to be saved as a template or draft.



(For more details, refer Save As Template or Save As Draft section.) OR Click **Back** to go back to previous screen. OR Click **Cancel** to cancel the transaction.

28.4.1 Initiate Islamic Outward Guarantee - Commitment Details tab

This tab includes the commitment details of the Islamic Outward Guarantee application.



📮 Futu	ıra E	Bank	Q What	vould you like to do today?	Û வ
-	ſ	Initiate Outwa GOODCARE PLC •••044	rd Gua	rantee/Stand By LC	
	Ø	Outward Guarantee Deta	ils	Commitment Details	
	\oslash	Commitment Details		Contract Reference Number asdasd	
	0	Presentation Terms and Conditions		328	
		Instructions		GBP Undertaking Amount GBP GBP GBP 1,000.00	
		Delivery Details Local Undertaking		Local Currency Equivalent 0	
		Linkages		30	
		Charges		Effective Date	
		Attachments		4/20/2022	
	-			48D	
				Transfer Indicator O Yes No	
				Ist	
				Underlying Transaction Details asdasd	
				710	
				Charges asd	
				14]	
				Governing Law and/or Place of Jurisdiction IN MUM	
				88	
				Demand Indicator Multiple demands not permitted	
				Next Save As Draft Cancel Back	

Initiate Islamic Outward Guarantee - Commitment Details tab

Field Name	Description
Contract Reference Number	The beneficiary's reference number for the Islamic Outward Guarantee contract.
Undertaking Amount	The amount for which the Islamic Outward Guarantee was created along with the currency.
Local Currency Equivalent	Displays the local currency equivalent value for the undertaking amount from back office (with decimal places).
Effective Date	The effective date of the Islamic Outward Guarantee.



Field Name	Description
Transfer Indicator	The option to define whether transfer of the instrument is permissible for the Islamic Outward Guarantee.
	The options are:
	• Yes
	• No
Transfer Conditions	The details of the transfer values under the Islamic Outward Guarantee.
	This field is enabled only if the Transfer Indicator is Yes.
Underlying Transaction Details	The details of the underlying business transactions for which undertaking is issued.
Charges	The details of the charges, and who will bear it for the Islamic Outward Guarantee.
Governing Law and/or Place of Jurisdiction	The details of the Governing Law and/or Place of Jurisdiction applicable to the undertaking.
Demand Indicator	The details of whether the multiple or partial demands are permissible while initiating Islamic Outward Guarantee or not.
	The options available for selection are:
	NMLT Multiple demands not permitted
	NMPT Multiple and partial demands not permitted
	NPRT Partial demands not permitted

- 17. In the **Contract Reference No.** field, enter the beneficiary's reference number for the Outward Guarantee contract.
- 18. In the Undertaking Amount field, enter the amount for the Outward Guarantee application.
- 19. In the Effective Date field, select the effective date of the Outward Guarantee.
- 20. In the **Transfer Indicator** field, select the option to decide whether the undertaking is transferrable or not.

If Transfer Indicator is "Yes";

- i. In the **Transfer Condition** field, enter the details of the transfer values under the Outward Guarantee.
- 21. In the **Underlying Transaction Details** field, enter the details of the underlying business transactions for which undertaking is issued.
- 22. In the **Charges** field, enter the details of the charges, and who will bear it for the Outward Guarantee.
- 23. In the **Governing Law and/or Place of Jurisdiction** field, enter the details of the Governing Law and/or Place of Jurisdiction applicable to the undertaking.



- 24. From the **Demand Indicator** list, select the permissible demands for initiating Outward Guarantee.
- 25. Click Next or click the Presentation Documents And Undertaking Terms and Conditions tab.

The **Presentation Documents And Undertaking Terms and Conditions** tab appears in the **Initiate Outward Guarantee** screen.

OR

Click Initiate Guarantee. The transaction is saved and the Initiate Outward Guarantee – Verify screen appears.

OR

Click **Save As Draft**, system allows transaction details to be saved as a template or draft. (For more details, refer **Save As Template** or **Save As Draft** section.)

OR

Click **Back** to go back to previous screen.

OR

Click **Cancel** to cancel the transaction.

28.4.2 Initiate Islamic Outward Guarantee - Presentation Documents and Undertaking Terms and Conditions tab

This tab includes the documents and undertaking terms and conditions present in the Islamic Outward Guarantee application.



Initiate Islamic Outward Guarantee - Presentation Documents and Undertaking Terms and Conditions tab

😑 👕 Futura Bank	Q What would you like to do today?	Û∞ oc
↑ Initiate Islamic Outw GOODCARE PLC ***044	ard Guarantee/Stand By LC	
⊘ Outward Guarantee Details	Presentation Documents and Undertaking Terms and Condition	ons
Commitment Details		
Presentation Terms and Conditions	77U Undertaking Terms and Conditions	
© Instructions	Standard O Non standard	
@ Instructions		
⊘ Delivery Details	WE FUTURA BANK LONDON ON BEHALF OF OUR	
⊘ Local Undertaking	CLIENT SUPREME CORP HEREBY PRESENT OUR CONFIRMATION OF THE FUNDS WHICH IS THE ABOVE	
⊘ Linkages	MENTIONED AMOUNT IN AN ACCOUNT NUMBER WITH US AS OF THE DATE OF THIS TRANSMISSION. BY	
0.51	VIRTUE OF THIS INSTRUMENT WE FUTURA BANK	
⊘ Charges		
⊘ Attachments	45C	
	Document and Presentation Instructions new cond for docs	
	Next Save As Draft Cancel Back	
	Copyright © 2006, 2023, Oracle and/or its affiliates. All rights reserved. [SecurityInformation] Terms and Conditions	

Field Name	Description
Undertaking Terms and Condition	The applicable terms and condition of the undertaking.The options are:StandardNon Standard
Terms and Condition	The details of applicable terms and condition of the undertaking. The standard details of applicable terms and condition of the undertaking appears, if you select Standard option in the Undertaking Terms and Condition field.
	This field allows you to enter the terms and condition of the undertaking, if you select Non Standard option in the Undertaking Terms and Condition field.

Field Name	Description
Document and Presentation Instruction	The details of the document and presentation instructions present in the Islamic Outward Guarantee.
	Please provide the presentation instructions (for example, form and/or place of presentation) including documents required to make a complying demand.
26. In the Undertaking Te	erms and Condition field, select the appropriate option.
a. If you select Non the undertaking	Standard option, enter details of the applicable terms and condition of
	Presentation Instruction field, enter details of the document and ons present in the Outward Guarantee.
28. Click Next or click the Expiry and Extension Instructions tab. The Expiry and Extension Instruction tab appears in the Initiate Islamic Outward Guarantee screen. OR	

Click **Back** to go back to previous screen.

OR

Click **Cancel** to cancel the transaction.

28.4.3 Initiate Islamic Outward Guarantee – Instructions tab

This tab includes the expiry condition and extension applicable for the Outward Guarantee application.



=		Futura Bank	Q What would you like to do today?	⊖∞ oc
	↑	Initiate Islamic O	utward Guarantee/Stand By LC	
		GOODCARE PLC ****044		
			41A	
	C	Outward Guarantee Details	4 IA Available With HSBCGB2SXXX	
	C	Commitment Details	HSBCGB2SXXX HSBCGB2SXXX	
	C	Presentation Terms and Conditions	Reset	
	0		49 Confirmation Instructions	
	0	Delivery Details	Confirm	
	Ģ	Cocal Undertaking	O May Add	
		➢ Linkages	O Without 58A	
			Requested Confirmation Party Requested Confirmation Party	
		Charges	Advising Bank 23B	
	0	Attachments	Expiry Type Open	
			Auto Renewal	
			Liability Schedule Required	
			Yes O No	
			Liability Change Basis O Event Base O Time Base	
			144	
			Monthly	
			Prequency 2	
			Amount O In Percentage	
			Amount GBP 1,000,00	
			Liability Type	
			Increase O Decrease	
			O Both	
			Reset	
			Serial Schedule Date Amount Percentage	Liability Type
			1 5/20/2022 🛗 GBP 1,000.00 0	Increase
			2 6/20/2022 İİ GBP 1,000.00 0	Increase
			722 Sender to Receive Information dfsf	
			Special Instruction dsfds	
Standard Instructions Kindly go through all the Standard Instructions				
			Next Save As Draft Cancel Back need it!	ere to help if you

Initiate Islamic Outward Guarantee - Instructions tab



Field Name	Description
Available With	Indicates the details of Bank where credit would become available. The option to select the mode issuing of counter guarantee. The options are: • SWIFT Code • Bank Address This field is enabled only if Standby Letter of Credit option selected in the Form of Undertaking list.
SWIFT Code	The SWIFT code of counter guarantee issuing bank. This field is enabled if the SWIFT Code option is selected in the Counter Guarantee Issuing Bank field.
Lookup SWIFT Code	Search and select the SWIFT code of the counter guarantee Issuing bank, available in the application.
Bank Details	The name and address details of the bank which issued the counter undertaking. This field is enabled if the Bank Address option selected in the Counter Guarantee Issuing Bank field.
Confirmation Instructions	 The confirmation instructions for the requested confirmation party. The options can be: Confirm - The requested confirmation party is requested to confirm the credit May Add - The requested confirmation party may add its confirmation to the credit Without - No confirmation is requested
Requested Confirmation Party	Bank which is requested to add its confirmation or may add its confirmation. This field is enabled only if Confirm or May Add option is selected in the Confirmation Instructions field.
Below SWIFT Code r Confirmation Party fiel	elated fields appear if Others option selected in Requested
SWIFT Code	The SWIFT code of counter guarantee issuing bank. This field is enabled if the SWIFT Code option is selected in the Counter Guarantee Issuing Bank field.
Lookup SWIFT Code	Search and select the SWIFT code of the counter guarantee Issuing bank, available in the application.



Field Name	Description	
Bank Details	The name and address details of the bank which issued the counter undertaking.	
	This field is enabled if the Bank Address option selected in the Counter Guarantee Issuing Bank field.	
Expiry Type	 The type of validity applicable to the Islamic Outward Guarantee. The options are: Fixed Conditional Open 	
Expiry Condition	The expiry condition for the Islamic Outward Guarantee. This field is enabled only if Conditional option selected in the Expiry Type list.	
Auto Renewal	Indicates whether auto renewalof guarantee is required or not. This field is enabled if Open option selected in the Expiry Type list.	
Guarantee Expiry Date	The date after which Islamic Outward Guarantee will expire.	
Automatic Extension Required	The option for the user to select, whether automatic extension is required to the Outward Guarantee or not.	
	 The options are: Yes No This field does not appear for 'Open' Expiry Type. 	
Automatic Extension Period	The period after which automatic extension is given to the Outward Guarantee.	
	The options are:	
	• Days	
	One Year	
	Other	

Below Automatic Extension related fields appear, if **Yes** option is selected in the **Automatic Extension Required** field.



Field Name	Description	
Automatic Extension Details	The details of the automatic extension of the Islamic Outward Guarantee.	
	This field is enabled to fill details only if the Other option is selected in the Automatic Extension Period list.	
	And if Days option is selected the number of days can be entered.	
Automatic Extension Non-Extension Notification	The notification given for non-extension of automatic extension while creating Outward Guarantee.	
Automatic Extension Notification Period	The period after which notification given for non-extension of automatic extension while creating Islamic Outward Guarantee.	
Automatic Extension Final Expiry Date	The date after which validity of automatic extension to the Islamic Outward Guarantee expires.	
Liability Schedule Required	The option for the user to select, whether liability schedule is required to the Islamic Outward Guarantee or not.	
	The options are:	
	• Yes	
	• No	
Below Liability Schedule related fields appear, if Yes option is selected in the Liability Schedule Required field.		

Liability Change Basis The option for the user to select the liability change basis i.e. whether it would be triggered on an event or in a time bound manner.

The options are:

- Event Based
- Time Bound
- Additional Details This field allows the user to enter the additional details.

Unit The units, based on which the schedule, retention dates should be calculated.

The options are:

- Yearly
- Half Yearly
- Quarterly
- Monthly



Field Name	Description	
Frequency	The frequency based on which the schedule, retention dates would be calculated.	
Amount	The amount of each schedule.	
	The options are:	
	In Percentage	
	In value	
Amount	The user can enter the amount for each schedule.	
	This field is enabled only if In Value option is selected in the Amount field.	
Percentage	The percentage of each schedule.	
	This field is enabled only if In Percentage option is selected in the Amount field.	
Liability Type	The liability type of the scheduler.	
	The options are:	
	 Increase: User can select this option, if he wants to increase the undertaking amount on the fixed scheduled dates and amount. 	
	 Decrease: User can select this option, if he wants to decrease the undertaking amount on the fixed scheduled dates and amount. 	
	• Both : User can customize as per his requirements and would not be able to default using the scheduler.	
Serial	The serial number of the schedule record.	
	This field appears if the user clicks Get Schedule button after entering the details in Unit, Frequency, Amount, Percentage and Liability Type fields.	
Schedule Date	The schedule date of the schedule.	
	This field appears if the user clicks Get Schedule button after entering the details in Unit, Frequency, Amount, Percentage and Liability Type fields.	
Amount	The amount for each schedule.	
	This field appears if the user clicks Get Schedule button after entering the details in Unit, Frequency, Amount, Percentage and Liability Type fields.	



Field Name	Description
Percentage	The percentage of each schedule.
	This field appears if the user clicks Get Schedule button after entering the details in Unit, Frequency, Amount, Percentage and Liability Type fields.
Liability Type	The liability type of the scheduler.
	This field appears if the user clicks Get Schedule button after entering the details in Unit, Frequency, Amount, Percentage and Liability Type fields.
Sender to Receiver Information	The additional information for the receiver.
Special Instructions	The instruction which is provided by user to Bank to be taken care of while creating Guarantee.

- 1. In the Available With field, select the appropriate option:
- If you select Swift Code option, use the lookup and select the right swift code or enter the SWIFT Code and click Verify. The Advising through Bank detail appears. OR
 Click Reset to cancel entered details.
 OR

If you select **Bank Address** option, specify the ban details.

- 3. In the **Confirmation Instructions** field, select the appropriate option.
- 4. If you have selected **Confirm** or **May Add** option; select the option from **Requested Confirmation Party** list.
- 5. Specify the SWIFT details, if Others is selected from Requested Confirmation Party list.
- 6. From the **Expiry Type** list, select the type of expiry applicable to the Islamic Outward Guarantee.
 - a. If Expiry Type is Conditional;
 - i. In the **Expiry Condition** field, enter the expiry conditions for the Outward Guarantee.
 - b. If Expiry Type is Fixed or Open;

i.

- ii. In the Auto Renewal field, select the appropriate option.
- 7. From the **Guarantee Expiry Date** list, select the expiry date for the Islamic Outward Guarantee.
- 8. From the **Automatics Extension Period** list, select the period after which automatic extension is given to the Outward Guarantee.
 - a. If the Automatics Extension Period is selected as Days;
 - i. In the **Automatics Extension Details** field, enter the details i.e. the no of days for the automatic extension of the Islamic Outward Guarantee.



- b. If the Automatics Extension Period is selected as Other;
 - i. In the **Automatics Extension Details** field, enter the details of the automatic extension of the Outward Guarantee.
- 9. In the **Automatic Extension Non-Extension Notification** field, displays the details about the non-extension to the automatic expiry date extension, such as notification method, and notification recipient details.
- 10. In the **Automatic Extension Notification Period** field, enter the period after which notification would be given for non-extension of automatic extension while creating Islamic Outward Guarantee.
- 11. From the **Automatic Extension Final Expiry Date** list, select the date after which automatic extension validity expires of the Outward Guarantee.
- 12. In the Liability Schedule Required field, select whether liability schedule is required or not.
 - a. If you have selected **Yes** option; select the option if it would be triggered on an event or in a time bound manner, in the **Liability Change Basis** field,
 - i. If Liability change basis is Time Bound, select the appropriate option from Unit list.
 - ii. Enter the values in Frequency, Amount and Percentage fields.
 - iii. In the Liability Type field, select appropriate option.
 - iv. Click **Get Schedule** the schedule with dates/ amount/ percentage would appear along with an option to see whether the change requested is to increase or decrease. The user can modify these details.
- 13. In the Sender to Receiver Information field, enter the additional information.
- 14. In the **Special Instructions** field, enter additional instructions that you want to give to the Bank.
- 15. Select the Kindly Go through all the Standard Instructions, check box.
- 16. Click the **Kindly Go through all the Standard Instructions** link to view the customer instructions maintained by bank from back office.
- 17. Click Next or click the Delivery Details tab.
 The Delivery Details tab appears in the Initiate Outward Guarantee screen.
 OR
 Click Back to go back to previous screen.
 OR
 Click Cancel to cancel the transaction.

28.4.4 Initiate Islamic Outward Guarantee - Delivery Details tab

This tab includes the details of the delivery of the Outward Guarantee will be done.

Initiate Islamic Outward Guarantee - Delivery Details tab



😑 🖣 Futura Bank	Q What would you like to do today?	ÛOC
↑ Initiate Islamic Outwa GOODCARE PLC ***044	rd Guarantee/Stand By LC	
 Outward Guarantee Details Commitment Details Presentation Terms and Conditions Instructions Delivery Details Local Undertaking Linkages Charges Attachments 	Delivery Of Amendment to the undertaking By Collection Delivery of Amendment to the undertaking By Collection 246 Delivery To/Collection by	

Copyright © 2006, 2023, Oracle and/or its affiliates. All rights reserved. [SecurityInformation] Terms and Conditions



Field Description

Field Name	Description
Delivery Of Original Undertaking	The details of delivery of the original undertaking will be done.
Delivery To/ Collection by	The details to whom the delivery of undertaking will be done.The options are:BeneficiaryOther
Name & Address	Displays the name and address details of the beneficiary to whom delivery of undertaking will be given. This field is auto populated only if the Beneficiary option is selected in the Delivery To/ Collection By field.
Name & Address	The name and address details of the person to whom delivery of undertaking will be given. This field is enabled only if the Other option selected in the Delivery To/ Collection By field.

18. In the **Delivery Of Original Undertaking** field, enter the details of delivery of the original undertaking will be done.

19. In the **Delivery To/ Collection** by field, select the appropriate option to whom the delivery of undertaking is given.

- a. If Delivery To/ Collection By is Other;
 - i. In the **Name & Address** field, enter the details of person whom undertaking delivery is to be given.
- 20. Click **Next** or click the **Linkages** tab.

The Linkages tab appears in the Initiate Outward Guarantee screen. OR Click Back to go back to previous screen. OR

Click **Cancel** to cancel the transaction.

28.4.5 Local Undertaking tab

This tab is used to capture the details of the Local Guarantee. This screen is enabled when the "Issuance of counter-counter-undertaking" and "Issuance of counter-undertaking" options are selected in the "Purpose of Message" field.



🔲 阿 Futura Bank	Q What would you like to do today?	Д	ос
	ward Guarantee/Stand By LC		
GOODCARE PLC ***044			
			11.71
Outward Guarantee Details	Local Undertaking		
Commitment Details	Local Undertaking Issuing Bank		
 Presentation Terms and Conditions 	Swirt code O bailk Address		
Instructions	SWIFT Code		
Delivery Details	MARGUS2SXXX		
© Local Undertaking	Verify		
⊘ Linkages	Lookup SWIFT Code Applicable Rules		
⊘ Charges	International Standby Practices		
⊘ Attachments	31C		
	Requested Issue Date		
	6/30/23		
	23B Expiry Type		
	Open 👻		
	22Y		
	Standard Wording Required O Yes No		
	44H		
	Governing Law		
	STADARD LAW		
	48D		
	Transfer Indicator		
	488		
	Demand Indicator Multiple demands not permitted		
	45L Underlying Transaction Details		
	fff		
	24E		
	Delivery of Local Undertaking By Registered Mail or Airmail		
	by Registered Hon of Annual		
	24G		
	Delivery to/Collection by		
	Name & Address		
	Test1234		
	555		
	77L		
	Undertaking Terms and Conditions Standard Non Standard		
	Undertaking Terms and Conditions WE, FUTURA BANK, LONDON ON BEHALF OF OUR		
	CLIENT SUPREME CORP, HEREBY PRESENT OUR CONFIRMATION OF THE FUNDS WHICH IS THE ABOVE		
	MENTIONED AMOUNT IN AN ACCOUNT NUMBER WITH US, AS OF THE DATE OF THIS TRANSMISSION, BY		
	45C Document and Presentation Instructions		
	Next Save As Draft Cancel Back		

Initiate Outward Guarantee/Stand By LC - Local Undertaking tab



Field Name Description	
Local Guarantee	Indicates the party that issues the local undertaking.
Issuing Bank	The options are:
	SWIFT Code
	Bank Address
	Local Guarantee Issuing Bank and Advise Through Bank cannot be the same.
SWIFT Code	The SWIFT code of local guarantee issuing bank.
	This field is enabled if the SWIFT Code option is selected in th Local Guarantee Issuing Bank field.
Lookup SWIFT Code	Search and select the SWIFT code of the local guarantee Issuin bank, available in the application.
Name	The name of the bank which issued the local undertaking.
	This field is enabled if the Bank Address option selected in th Local Guarantee Issuing Bank field.
Address	The address details of the bank which issued the loca undertaking.
	This field is enabled if the Bank Address option selected in th Local Guarantee Issuing Bank field.
Country	The country of the local undertaking bank.
Counter SBLC/	Indicates the party that issues the counter guarantee.
Guarantee Issuing Bank	The options are:
	SWIFT Code
	Bank Address
	Counter Guarantee Issuing Bank and Advise Through Ban cannot be the same.
SWIFT Code	The SWIFT code of counter guarantee issuing bank.
	This field is enabled if the SWIFT Code option is selected in th Counter Guarantee Issuing Bank field.
Lookup SWIFT Code	Search and select the SWIFT code of the counter guarante Issuing bank, available in the application.



Field Name	Description	
Name & Address	The name and address details of the bank which issued the counter undertaking.	
	This field is enabled if the Bank Address option selected in the Counter Guarantee Issuing Bank field.	
Country	The country of the counter undertaking bank.	
Applicable Rules	Indicates the applicable rules for guarantee.	
	The options are:	
	Uniform Rules For Demand Guarantee	
	Uniform Customs and Practice	
	International Standby Practices	
	Not subject to any rules	
	• Other	
Applicable Other Details	Indicates the applicable other details for guarantee.	
	This field is enabled if the Other option selected in the Applicable Rules field.	
Requested Issue Date	The requested issue date of guarantee.	
	Requested Issue Date cannot be less than the branch date.	
Expiry Type	Displays the type of validity applicable to the Outward Guarantee. The options are:	
	 Fixed - Specified date of expiry (either with or without automatic extension) 	
	 Conditional - Expiry condition (including option for specified date of expiry) 	
	Open - No specified date of expiry	
Expiry Condition/Event	The expiry condition for the Outward Guarantee.	
	This field is enabled only if Conditional option selected in the Expiry Type list.	
Expiry Date	The date after which Outward Guarantee will expire.	
Automatic Extension Required	The option for the user to select, whether automatic extension is required to the Outward Guarantee or not.	
	The options are:	
	• Yes	
	• No	



Field Name Description

Below Automatic Extension related fields appear, if **Yes** option is selected in the **Automatic Extension Required** field.

Automatic Extension Period	The period after which automatic extension is given to the Outward Guarantee.
	The options are:
	• Days
	One Year
	• Other
	This field is enabled if the Yes option is selected in the Automatic Extension Required list.
Automatic Extension	The details of the automatic extension of the Outward Guarantee.
Details	This field is enabled to fill details only if the Other and Days option is selected in the Automatic Extension Period list.
	And if Days option is selected the number of days can be entered.
Non Extension Details	The details of non extension.
Non Extension Notice Period	The period after which notification given for non-extension of automatic extension while creating Outward Guarantee.
Automatic Extension Final Expiry Date	The date after which validity of automatic extension to the Outward Guarantee expires.
Standard Wording Required	The option for the user to select, whether standard wording is required to the Outward Guarantee or not.
	The options are:
	• Yes
	• No
Guarantee Language	The option to select the guarantee language of the Outward Guarantee.
	This field appears if Yes option is Yes selected in Standard Wording Required field.
Governing Law	The details of the Governing Law and/or Place of Jurisdiction applicable to the undertaking.



Field Name	Description			
Transfer Indicator	The option to define whether transfer of the instrument is permissible for the Outward Guarantee.			
	The options are:			
	• Yes			
	• No			
Transfer Conditions	The details of the transfer values under the Outward Guarantee.			
	This field is enabled only if the Transfer Indicator is Yes.			
Demand Indicator	The details of whether the multiple or partial demands are permissible while initiating Outward Guarantee or not.			
	The options available for selection are:			
	Multiple demands not permitted			
	Multiple and partial demands not permitted			
	Partial demands not permitted			
Underlying Transaction Details	The details of the underlying business transactions for whic undertaking is issued.			
Delivery of Local	The details of delivery of the local undertaking.			
Undertaking	The options are:			
	By Collection			
	By Courier			
	By Mail			
	By Messenger - Hand-deliver			
	By Registered Mail or Airmail			
	Other method			
Narrative	The additional details of delivery of the local undertaking, if B Courier or Other method option is selected in Delivery of Loca Undertaking field.			
Delivery To/ Collection	The details to whom the delivery of undertaking will be done.			
by	The options are:			
	Beneficiary			
	Specified Address			



Field Name	Description
Name & Address	Displays the name and address details of the beneficiary to whom delivery of undertaking will be given.
	This field is auto populated only if the Beneficiary option is selected in the Delivery To/ Collection By field.
Narrative	The name and address details of the person to whom delivery of undertaking will be given.
	This field is enabled only if the Specified Address option selected in the Delivery To/ Collection By field.
Undertaking Terms and	The applicable terms and condition of the undertaking.
Conditions	The options are:
	Standard
	Non Standard
Undertaking Terms and Conditions	The details of applicable terms and condition of the undertaking. The standard details of applicable terms and condition of the undertaking appears, if you select Standard option in the Undertaking Terms and Condition field.
	This field allows you to enter the terms and condition of the undertaking, if you select Non Standard option in the Undertaking Terms and Condition field.
Document and Presentation Instruction	The details of the document and presentation instructions present in the Outward Guarantee.
	Please provide the presentation instructions (for example, form and/or place of presentation) including documents required to make a complying demand.

- undertaking. 22 In the Counter SBI C/ Guarantee Issuing Bank field, select the party that issues the
- 22. In the **Counter SBLC/ Guarantee Issuing Bank** field, select the party that issues the counter SBLC/ guarantee.
- 23. From the Applicable Rule list, select the appropriate option.
- 24. From the Requested Issue Date list, select the requested date of issue of guarantee.
- 25. From the **Expiry Type** list, select the type of expiry applicable to the Outward Guarantee.
 - a. If Expiry Type is Conditional;
 - i. In the **Expiry Condition/Event** field, enter the expiry conditions for the Outward Guarantee.
 - ii. From the Expiry Date list, select the date of expiry for the Outward Guarantee.
 - b. If **Expiry** Type is **Fixed**;
 - i. From the **Expiry Date** list, select the date of expiry for the Outward Guarantee.



- 26. In the Automatics Extension Required field, select the appropriate option.
- 27. if Yes option is selected in Automatics Extension Required field:
 - a. From the Automatics Extension Period list, select the period after which automatic extension is given to the Outward Guarantee, If the Automatics Extension Period is selected as Days;
 - i. In the **Automatics Extension Details** field, enter the details i.e. the no of days for the automatic extension of the Outward Guarantee.
 - b. If the Automatics Extension Period is selected as Other;
 - i. In the **Automatics Extension Details** field, enter the details of the automatic extension of the Outward Guarantee.
 - c. In the **Non-Extension Details** field, enter the details about the non-extension to the automatic expiry date extension, such as notification method, and notification recipient details.
 - d. In the **Non- Extension Notification Period** field, enter the period after which notification would be given for non-extension of automatic extension while creating Outward Guarantee.
 - e. From the **Automatic Extension Final Expiry Date** list, select the date after which automatic extension validity expires of the Outward Guarantee.
- 28. In the **Standard Wording Required** field, select the appropriate option.
- 29. Select the Guarantee Language, if standard wording is required.
- 30. In the **Governing Law** field, specify the details of the Governing Law and/or Place of Jurisdiction applicable to the undertaking.
- 31. In the **Transfer Indicator** field, select the option to decide whether the undertaking is transferrable or not.
 - a. If **Transfer Indicator** is **Yes**; enter the details of the transfer values under the Outward Guarantee in the **Transfer Condition** field.
- 32. From the **Demand Indicator** list, select the permissible demands for initiating Outward Guarantee.
- 33. In the **Underlying Transaction Details** field, enter the details of the underlying business transactions for which undertaking is issued.
- 34. In the **Delivery of Local Undertaking** field, enter the details of delivery of the local undertaking will be done.
 - a. In the **Narrative** field, enter the additional details, if **Courrier** or **Other method** option is selected in **Delivery of Local Undertaking** field.
- 35. In the **Delivery To/ Collection by** field, select the appropriate option to whom the delivery of undertaking is given.
 - a.lf Delivery To/ Collection By is Specified Address;
 - i. In the **Narrative** field, enter the details of person whom undertaking delivery is to be given.
- 36. In the **Undertaking Terms and Condition** field, select the appropriate option.
 - a. If you select **Non Standard** option, enter details of the applicable terms and condition of the undertaking
- 37. In the **Document and Presentation Instruction** field, enter details of the document and presentation instructions present in the Outward Guarantee.



38. Click **Next** or click the **Linkages** tab.

The Linkages tab appears in the Initiate Outward Guarantee screen. OR Click Save As Draft, system allows transaction details to be saved as a template or draft. (For more details, refer Save As Template or Save As Draft section.) OR Click Back to go back to previous screen. OR Click Cancel to cancel the transaction.

28.4.6 Initiate Islamic Outward Guarantee - Linkages tab

This tab allows the user to view the default percentage of collateral and the corresponding amount of cash collateral as maintained at back office and can edit the same.

The user has options to attach multiple accounts and indicate the contribution amount or percentage of the total collateral amount. This will be based on the mapped settlement accounts for user. User can add the cash collaterals in transaction currencies only, however customer account can be in any currency. He will get to see the exchange rate in cases where transaction currency and settlement account currency is different.

User will be shown the sum of all linkages for easy reference.



<u>Ос</u> 😑 📄 Futura Bank Q What would you like to do today? Initiate Islamic Outward Guarantee/Stand By LC 1 GOODCARE PLC | ***044 ⊘ Outward Guarantee Details Linkages Commitment Details Cash Collateral Linkages Presentation Terms and Conditions Currency Description Cash Collateral Amount Pound sterling Instructions Collateral Amount Percent Delivery Details 20 GBP 800.00 Local Undertaking Contribution Exchange Contri Contribution Account Number Amount for Collateral \oslash Linkages Percentage Rate in Acc ⊘ Charges GBP 50.00 6.25 xxxxxxxxxxxx0017 GBP 50 1 ⊘ Attachments + Add Account Total Collateral Amount GBP 50.00 Select Deposits Amount in Transactional Sr. Maturity Account Number Amount No. Date Currency 1 xxxxxxxxxxx0001 -GBP 60.00 60.00 4/20 + Add Account Total Disclaimer: The total amount transactional currency may vary as per the rate applied during transaction by the bank. Next Save As Draft Cancel Back Copyright © 2006, 2023, Oracle and/or its affiliates. All rights reserved. [SecurityInformation] Terms and Conditions

Initiate Outward Guarantee - Linkages tab

Field Name	Description
Cash Collateral Linkage	S
Currency	The contract currency of cash collateral as maintained at back office.
	The user can change the currency.
Description	The description of collateral linkage.
Percent	Percentage of LC to be used as collateral – as maintained at OBTF.



Field Name	Description
Collateral Amount	Amount to be used as Collateral for LC.
Sr. No.	The serial number of the schedule record.
Account Number	The accounts that are mapped to the user.
Contribution Amount for Collateral	The amount to be used from the selected account towards the collateral.
Contribution Percentage	Percentage of the total collateral to be taken from the selected account.
Exchange Rate	If the selected account is in another currency from that of contract's currency the exchange rate between them is to be displayed.
Contribution amount in Account currency	The amount to be contributed from selected account in the account's currency.
Total Collateral Amount	The total collateral amount.
Select Deposits	
Account Number	The deposit account that has to be mapped to the transaction.
Amount	The amount that is to be linked for the transaction, and partial linkages to be supported.
Amount in Transactional Currency	The tentative equivalent amount in transactional currency.
Maturity Date	The maturity date of the deposit.
Total	The total deposit amount.

- 39. From the **Currency** list, select the contract currency, if you want to change the default currency.
- 40. Click the **Search** icon, to select the Account Number from lookup, select the appropriate deposit account that has to be mapped to the transaction.
- 41. In the Contribution Amount for Collateral field, enter the contribution collateral amount.
- 42. Click the <u>Add Account</u> link to add multiple cash collateral linkage.
 OR
 Click **Delete** to delete the cash collateral linkage.
- 43. In the **Select Deposits** section, select the appropriate deposit account from the **Account Number** list that has to be mapped to the transaction.
- 44. In the **Amount** field, enter the amount that is to be linked for the transaction.



45. Click Next or click the Charges tab.

The charges tab appears in the Initiate Outward Guarantee screen. OR Click Save As Draft, system allows transaction details to be saved as a template or draft. (For more details, refer Save As Template or Save As Draft section.) OR Click Back to go back to previous screen. OR Click Cancel to cancel the transaction

28.4.7 Initiate Outward Guarantee - Charges Tab

This tab defaults the charges details, if charges, commissions and taxes are available under the product.

Charges

🕼 futura bank		Search	Q. 2000 Welcome, Obdx checker Last login 9/3/22, 11:11 AM
Initiate Islamic Outward Guara GOODCARE PLC ***044	ntee		
Outward Guarantee Details	Charges		Split Charges
Commitment Details	Account No	Description of Charges	Amount
Presentation Terms and Conditions	xxxxxxxxxxxxx0000000000000000000000000		
Instructions	Balance GBP 999999999891,255,300.00	BC COURIER CHARGES	GBP 100.00
 Delivery Details Linkages 	xxxxxxxxx1039		
⊘ Charges	Balance GBP 1.000.000.000.000.000.000.00	BC SWIFT CHARGES	GBP 150.00
 Attachments 	xxxxxxxxxxxxxxxxxxxxxxxxxxxxxxxxxxxxxx		
	Balance GBP 999,999,999,891,255,300.00	BC SWIFT CHARGES	GBP 150.00
	Total Charges		GBP 400.00
	Taxes		
	Account No	Description of Taxes	Amount
	x00000000001030	BCTAX1	GBP 1.49
	xxxxxxxxxxx1039	BCTAX2	G8P 1.49
	Total Taxes		GBP 2.98
	Next Save As Draft Cancel	Back	

Field Name	Description
Charges	
Account No	The applicant account.



Field Name	Description
Balance	Balance in debit account of the applicant.
Description of Charges	The description of the charges.
Amount	The amount that is maintained under the charge.
Total Charges	The total amount that is maintained under the charge.
Taxes	
Account No	The applicant account.
Balance	Balance in debit account of the applicant.
Description of Taxes	Displays the description taxes applicable.
Amount	Displays the amount of taxes.
Total Taxes	The total amount of taxes.

- 46. In the **Charges** section, select the appropriate account number from the From the **Account No.** list, select the applicant account.
- 47. Click Split Charges link on the top right corner of the screen, if you want to split the charges.
 The Initiate Islamic Outward Guarantee Charges screen appears with split charge details.

Charges – Split Charges

The user can enter the split percentage borne by them. System defaults the split percentage as 50. The user can view the actual value that is to be paid by him in the 'Split Amount Bourne by You' field.



						ATM & Branch Locator	English 👻
≡ II futura bank			Search		९ 4 🚥 🚾	Welcome, Obdx checker Last login 11/23/22, 4:59 PM	1
Initiate Islamic Outward Guaran GOODCARE PLC ***044	ntee						
Outward Guarantee Details Commitment Details	Charges					Reset	
 Commitment Details Presentation Terms and Conditions 	Split Required	Account No	Description of Charges	Charge Amount	Split Percentage Borne by You	Split Amount Borne by You	
InstructionsDelivery Details		XXXXXXXXXXXXXXXXXXXXXXXXXXXXXXXXXXXXXX	COURIER CHARGES FOR LC ISSUE	GBP 121.00	25	GBP 30.25	
 Linkages Charges 		XXXXXXXXXXXXXXXXXXXXXXXXXXXXXXXXXXXXXX	AR AP TESTING	GBP 50.00	0	GBP 0.00	
⊘ Attachments		******	LC Charges receivables	GBP 50.00	0	GBP 0.00	
	Total Charges	Balance : -GBP 2,34		GBP 371.00		GBP 30.25	9
	Taxes						
	Account No		Description of Taxes			Amount	
	XXXXXXXXX	xxxx1039	BCTAX1			GBP 1.49	
	*****	xxxx1039	BCTAX2			GBP 1.49	
	Total Taxes					GBP 2.98	
	Next	Save As Draft Ca	Back				
		C 8 9					0
	Convisite © 2004	2020. Oracle and /or its of	filiates. All rights reserved. SecurityInformation	Terms and Conditions			•

Field Name	Description
Charges	
Split Required	Select the check box for which split of charge is required.
Account No.	Displays the account number for levying Cancellation Charges / Import Advice Charges.
Description of Charges	Displays the reason/ narration of charges levied for various LC processes.
Charge Amount	Displays the amount of charges.
Split Percentage Borne by You	The system defaults the split percentage that is to be paid by you, which is 50. The user can change the value
Split Amount Borne by You	Displays the split amount that is to be paid by you.
Total Charges	Displays the total charge amount.



Field Name	Description
Taxes	
Account No.	Debit account number of the applicant.
Description of Taxes	Displays the description of taxes applicable.
Amount	Displays the amount of taxes.
Total Taxes	Displays the total tax amount.
•	s section, select the appropriate account, from the Account No . list. Ercentage Borne by You field, edit the value, if required.

50. Click Next or click the Attachments tab. The Attachments tab appears in the Initiate Outward Guarantee screen. OR Click Save As Draft, system allows transaction details to be saved as a template or draft. (For more details, refer Save As Template or Save As Draft sections.) OR Click Back to go back to previous screen. OR Click Cancel to cancel the transaction. The Dashboard appears

Note: If there is a Relationship pricing maintained for the customer, the same would be reflected in the charges instead of the standard pricing.

28.4.8 Initiate Outward Guarantee - Attachments tab

Displays the list of documents presented to initiate the guarantee.



Ос 😑 📑 Futura Bank Q What would you like to do today? Initiate Islamic Outward Guarantee/Stand By LC 1 Outward Guarantee Details Attachments Commitment Details Drag and Drop Presentation Terms and Conditions Select or drop files here Instructions File size should not be more than 5 MB. Supported files: .JPEG, .PNG, .DOC, .PDF, .TXT, .ZIP. Multiple files can be uploaded at a time Delivery Details The characters that are available to be used for Document name (alphanumeric, dot, underscore and space) Local Undertaking Document Category GUARANTEE Aadhar Card * * Remarks 峃 Linkages LetterofCredit.txt Charges Upload Delete All \oslash Attachments Save As Template ● Yes ○ No Access Type Public O Private Template Name BULKTestNEWMLEMD B I accept the Terms & Conditions Preview Draft Copy Submit Save As Draft Cancel Back O Displayed Local currency amount is indicative and actual amount may differ. Copyright © 2006, 2023, Oracle and/or its affiliates. All rights reserved. |SecurityInformation|Terms and Conditions

Initiate Outward Guarantee - Attachments tab

Field Description

Field Name	Description
Drag and Drop	Click to browse and select the file to be uploaded or drag and drop the file to be uploaded.
Document Name	Displays the name of the attached documents. Displays the link to download the attached document.
Document Category	Displays the category of the document uploaded.



Field Name	Description
Document Type	Displays the type of the document uploaded.
Remarks	Displays the notes added, if any, for attaching the document.
	Click the icon to remove the attached document-
Save as Template	Options to save the transaction as template.
	The options are:
	• Yes
	• No
Access Type	Indicates the type of access for the template.
	The options are:
	Public
	Private
	This field is enabled if the Yes option is selected in Save as Template.
Template Name	The name using which template is stored and can be used in future.
computer.	Drop to browse and select the required document present on your
	ument popup window appears.
-	red document present on your computer to upload.
	s Template field, select Yes , if you want to save the transaction as template.
b. If you select Y	
	Access Type field, select the appropriate option.
ii. In the T e	emplate Name field, enter the name of the template.
53. Select the Term	s and Conditions check box to accept the Terms and Conditions.
54. Click Preview D	Praft Copy to have a preview of draft.
55. Select the Term	as and Conditions checkbox to accept the Terms and Conditions.

56. Click **Submit**. The transaction is saved and the **Initiate Outward Guarantee – Verify** screen appears.

OR

Click **Save As Draft**, system allows transaction details to be saved as a template or draft. (For more details, refer **Save As Template** or **Save As Draft** section.) OR

Click Back to go back to previous screen.

OR

Click **Cancel** to cancel the transaction.



57. The review screen appears. It displays all the sections with their respective fields with an option to edit them individually.

Verify the details, and click **Confirm**. OR Click **Back** to go back to previous screen. OR

Click **Cancel** to cancel the transaction, The **Dashboard** appears.

58. The success message initiation of Outward Guarantee appears along with the reference number. Click **OK** to complete the transaction.

28.5 Save As Template

User can save Outward Guarantee application as a Template so that same can be used for creation of similar Guarantee, if required in future. The application allows the template access as public or private if saved as template.

- Public: A template marked as 'Public' is visible to all the users mapped to the Party ID for which the user has created the template. All such users will only be able to view and use this template, however they will not be able to edit or delete the template. Only the creator of the template is allowed to edit or delete the template.
- Private: A template marked as 'Private' is available to only the creator of the template. Only
 creator of the template can use the template while initiating Guarantee and modify or delete
 such templates.

User can search the saved Outward Guarantee template by template name in search tab. The Outward Guarantee applications earlier saved as template can also be saved as draft while initiating an Outward Guarantee.

Note: User cannot save application with attached document as Template.

To save Guarantee application as template:

- 1. Enter the required details in Guarantee application.
- 2. Click Save As and then select Template option.

Save as Template

Save As Template	\times
The details filled will be saved as a template which can be accessed from Templat Template Type	.es tab.
O Public Private	
Template Name	
Samd11	
Save	



Field Description

Field Name	Description
Template Type	Indicates the type of access for the template.
	The options are:
	 Public: A template marked as 'Public is visible to all the users mapped to the Party ID of the user who created the template. All such users will only be able to view and use whereas they will not be able to edit and delete template. Only the creator of the template is allowed to edit or delete the template.
	 Private: A template marked as 'Private' is available to only the creator of the template. Only creator of the template can use while initiating Guarantee and modify or delete such template.
Template Name	Name of the template.

- 3. From the Template Type list, select the appropriate option.
- 4. In the **Template Name** field, enter the desired name for the template.
- Click Save to save the template. The transaction details are saved as a template which can be access from the Template tab. OR
 Click Cancel to cancel the transaction

Click **Cancel** to cancel the transaction.

28.6 Save As Draft

User can save Guarantee application as a Draft so that it can be used if required in future. It can be re used only one time for Guarantee Application initiation. User can search the saved Guarantee draft using the draft name in search box. The saved drafts can be accessed from the **Draft** tab. The Guarantee applications, which were saved as draft can also be saved as template after adding all other necessary fields.

Note: User cannot save application with attached document as Draft.

To save Guarantee application as draft:

- 1. Enter the required details in Guarantee application.
- 2. Click Save As, and then select Draft option.



Save as Draft

Save As Draft	<
The details filled will be saved as a draft which can be accessed from Drafts tal Draft Name	b.
SAM434	
Save Cancel	

Field Description

Field Name	Description
Draft Name	Name of the draft.

3. In the **Draft Name** field, enter the desired name for the draft.

 Click Save to save the draft. The transaction details are saved as a draft which can be access from the Draft tab. OR

Click **Cancel** to cancel the transaction.

<u>Home</u>



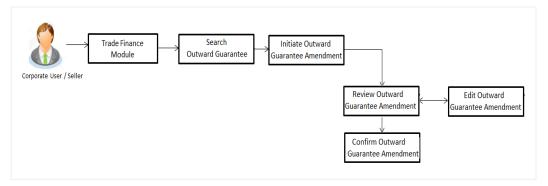
29. Amend Islamic Outward Guarantee

Using this option, you can apply for amendment of an existing Islamic Outward Guarantee. You can also attach the scanned copies of the supporting documents for the amendment, file size should not be more than 5 MB. Supported file types: .jpeg, .png, .doc, .pdf, .txt, .zip. Multiple files can be uploaded at a time.

Pre-Requisites

- User must have a valid corporate party Id and login credentials in place
- At least a single Outward Guarantee should exist for the party ID and party must having view rights for it

Workflow



How to reach here:

6.

Dashboard > Toggle menu > Trade Finance > Bank Guarantee > Outward Bank Guarantee > Amend Outward Guarantee - Islamic > Amend Islamic Outward Guarantee

29.1 Search Islamic Outward Guarantee Amendments

User can search the list existing undertaking application using Guarantee Number/ Applicant Name/ Beneficiary Name/ Undertaking Amount and apply for amendments.

To search the Islamic Outward Guarantee amendments:

- 5. Navigate to Amend Bank Guarantee/Stand By LC screen
 - Click ee to filter based on the filter criteria. The Filter overlay screen appears.

Amend Bank Guarantee/Stand By LC - Search



😑 🍵 Futura Bank	Q What would you like to do too	lay?		Filters ×
↑ Amend Outward G GOODCARE PLC ***044	iuarantee			Beneficiary Name
Related Party] →			Customer Reference No.
164 Record(s)				Currency Amount From Amount To
Filter	8			Transaction Type 🔻
Guarantee C Applicant Number Name	Seneficiary Name	Customer Reference ≎ Number	Undertakin Amoun	Apply Cancel Clear
PK2GUIR221106098 GOODCARE	PLC MARKS AND SPENCER		GBP 10	
PK2GUIR221106101 GOODCARE	PLC MARKS AND SPENCER		GBP 75,00	Hey, I am here to help if you
PK2GUIR221106116 GOODCARE	PLC PK2WALKIN1		GBP 75,00	need it!

Field Description

Field Name	Description
Beneficiary Name	The name of the beneficiary of the Outward Guarantee.
Customer Reference Number	The user provided customer reference number for the transaction.
Currency	The name of the currency under the guarantee.
Undertaking Amount From	The start of the amount range used for searching the Outward Guarantee along with currency.
Undertaking Amount To	The end of the amount range used for searching the Outward Guarantee.
Transaction Type	The transaction type of transaction to filter the transaction based on Guarantee and Stand By LC.
7 Enter the filte	r criteria and click Apply. The search results matching search criteria appears

7. Enter the filter criteria and click Apply. The search results matching search criteria appears on the screen.
 OR
 Click Cancel to cancel the transaction. The Dashboard appears.
 OR
 Click Clear to clear the search criteria.

8.



chara Gaaran	ee/Stand By L	-				
						2112
→						
			∀ Filters	,↓, Download ▼	Manage Colu	mns
			_			
8						
Seneficiary National Sector	Customer me ≎ Reference Number	≎ Und	ertaking Amount Under	Equivalent ᅌ taking Amount	Transaction Type	0
			P 50,000.00	GBP 50.000.00		
	8	S Customer Customer Reference	Customer ↓ Unde	✓ Filters ✓ Filters Customer Undertaking Anount Loder	♥ Filters ↓ Download ▼ ♥ Equivalent ● Beneficiary Name ● Customer Undertaking ● Equivalent Equivalent ● Hordertaking Amount	▼ Filters ↓ Download ▼ I Manage Colum ③ Customer Undertaking ≎ Equivalent ≎ Transaction ● Beneficiary Name ≎ Reference ♀ Undertaking ↑ Equivalent ♀ Transaction

Amend Islamic Outward Guarantee - Search Result

Field Description

Field Name	Description
Search	
Related Party	Select the specific party to filter the search result based on specific party.
Filter	Specify the Guarantee Number/ Applicant Name/ Beneficiary Name/ Undertaking Amount of Outward Guarantee for whom amendments to be made.
Search Result	
Guarantee Number	The Outward Guarantee reference number generated while creating.
Applicant Name	The Outward Guarantee applicant name based on the selected party ID.
Beneficiary Name	The name of the beneficiary of the Outward Guarantee.
Undertaking Amount	The undertaking amount for the Outward Guarantee along with the currency.
Equivalent Undertaking Amount	The equivalent undertaking amount for the Outward Guarantee along with the currency.

 From the **Related Party** list, select the appropriate option and click the Arrow icon to search the guarantee based on specific party. OR



Click the **Download** icon to download all or selected columns in the Import LC details list. You can download the list in PDF or CSV formats.

- 2. Click on the Manage Column icon to setup a column preferences by rearranging or removing columns.
- 3. Click on the desired <u>Guarantee Number</u> for whom amendments are to be made. The Initiate Outward Guarantee Amendment screen appears.

😑 🗻 Futura Bank	Q What would you like to do today	?		Û₀ oc
↑ Initiate Outward (Guarantee Amendme	ent		
GOODCARE PLC ***044				
Guarantee Number PK2GUIR221106132	Product Guarantee Issuance Reissuance upo receiving request	Contract Amount on GBP 75,000.00	Expiry Date 1/30/2026	
 Outward Guarantee Details 	Outward Guarantee Details			
⊘ Commitment Details	50 Applicant Name GOODCARE PLC			
Presentation Terms & Conditions				
Instructions	London Country			
 Delivery Details 	United Kingdom Date of Application			
O Local Undertaking	4/20/2022			
⊘ Linkages	59A Beneficiary Name			
⊘ Charges, Commissions & Taxes	ABC CORP			
Attachments	Address			
	LANE 2			
	Country			
	United Arab Emirates	•		
	51 Instructing Party Medium			
	SWIFT 56A			
	Advising Bank			
	Swift Code Bank Address			
		Verify		
	Lookup Swift Code 57A			
	Advising Through Bank Product			
	Guarantee Issuance Reissuance upor	receiving request		
	Type of Guarantee Performance Guarantee			
	22A Purpose of Message			
	Amendment to undertaking	~		
	39F Supplementary Information About	Amount		
	Next Cancel Back			
			Hey, I am here to he need it!	əlp if you

Initiate Outward Guarantee Amendment

- 4. Update the Outward Guarantee details in the required editable fields.
- 5. Select the **Terms and Conditions** checkbox to accept the Terms and Conditions.



6. Click Amend to initiate the Outward Guarantee amendment.

OR Click **Back**. The **Initiate Outward Guarantee Amendment – Search** screen appears. OR Click **Cancel** to cancel the transaction, The **Dashboard** appears.

- The review screen appears. It displays all the sections with their respective fields with an option to edit them individually. Verify the details, and click Confirm. OR
 Click Back to go to previous screen. OR
 Click Cancel to cancel the transaction, The Dashboard appears.
- 8. The success message initiation of Outward Guarantee amendment appears along with the reference number.
- 9. Click Go To Dashboard to go to dashboard.

Note: Following are the fields which can be amended: Beneficiary Name and Address, Undertaking Amount, Contract Reference Number, Effective Date, Underlying Transaction Details, Transfer Indicator, Demand Indicator, Governing Law and/or Place of Jurisdiction, Other Amendments to Undertaking, Expiry Type, Guarantee Expiry Date, Closure Date, Automatic Extension Notification Period, Automatic Extension Final Expiry Date, Delivery of Amendment to Undertaking, and Delivery To/Collection By.

<u>Home</u>



30. View Islamic Outward Guarantee/Stand By LC

Using this option, you can view existing Islamic Outward Guarantees in the application.

A guarantee from a lending institution ensures that the liabilities of a debtor will be met. In other words, if the applicant fails to fulfil a commitment, the lending institution will cover it. A Bank Guarantee enables user to show more credibility while doing business.

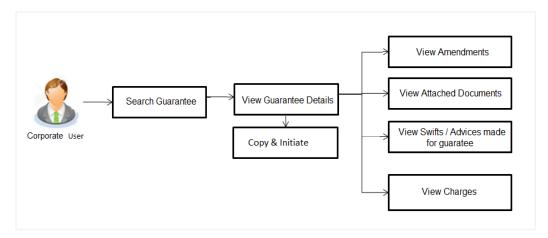
Guarantees can be initiated in the system using the Initiate Islamic Guarantee option. This option allows you to search for guarantees based on a certain search criterion. It allows you to view a list of Bank Guarantees (also called Outward Guarantee) for the selected customer. Details of an individual guarantee can be viewed and Exported in various formats.

Note: Whenever the API services are called by the OBDX, then OBTF pass only those incoming and outgoing SWIFT messages details that are flagged as External by the bank in the "Trade Finance Message Type Maintenance" screen.

Pre-Requisites

- User must have a valid corporate party Id and login credentials in place
- At least a single Islamic Outward Guarantee should exist for the party ID and party must having view rights for it

Workflow



How to reach here:

Dashboard > Toggle menu > Trade Finance > Bank Guarantee/Stand By LC > Outward Bank Guarantee/Stand By LC > View Bank Guarantee – Islamic/Stand By LC > View Islamic Outward Guarantee/Stand By LC

To view Outward Guarantee:

- 1. The View Islamic Outward Guarantee/Stand By LC screen appears.
- 2. Click \checkmark to filter based on the filter criteria. The **Filter** overlay screen appears.



View Islamic Ou GOODCARE PLC ***044			anu by LC	64 WE		Beneficiary Name			
Related Party						Outward Guarantee	Status		F
Record(s)						Customer Reference	No.		
Filter		8	Customer			Currency 🗸	Amount	From	Amount To
Guarantee O Applica Number Name	nt 🌣 Ben	neficiary Name 💲	Reference Number	Issue 🗘 Date	Date of Expiry	Issue Date From	Ē	Issue Dat	te To
PK2GLIR221103002 GOODO	ARE PLC MA	RKS AND SPENCER		4/20/2022	7/19/20				

View Outward Guarantee - Search

Field Description

Field Name	Description
Beneficiary Name	The name of the beneficiary of the Outward Guarantee.
Outward Guarantee	The status of the Outward Guarantee.
Status	The options are:
	Active
	Hold
	Cancelled
	Reversed
	Closed
Customer Reference Number	The option to search outward guarantee via customer reference number.
Currency	The name of the currency under the guarantee.
Issue Date From - To	The range of issue date for the Outward Guarantee.
Expiry Date From - To	The expiry date range for the Outward Guarantee.

3. Enter the filter criteria to search the Outward Guarantee.



4. Click Apply.

The View Islamic Outward Guarantee/Stand By LC screen appears with the search results. OR

Click **Reset** to reset the search criteria.

OR

Click **Cancel** to cancel the transaction, The **Dashboard** appears.

OR

Click **Clear** to clear the search criteria.

View Islamic Outward Guarantee/Stand By LC – Search Result

GOODCARE PLC ***044		uarantee/Stan						<i></i>
Related Party		→						
196 Record(s)						Filters	↓, Download ▼] Manage Columr
Filter		⊗						
Guarantee 🗘	Applicant 🗘 Name	Beneficiary Name 💲	Customer Reference ≎ Number	lssue 🗘 Date	Date of Strain S	Status 🗘	Undertaking Amount	Equivalent Undertaking Amount
PK2GUIR221106098	GOODCARE PLC	MARKS AND SPENCER		4/20/2022	11/28/2022	Active	GBP 100.00	GBP 100
PK2GUIR221106100	GOODCARE PLC	MARKS AND SPENCER		4/20/2022	12/28/2022	Closed	GBP 100.00	GBP 100
PK2GUIR221106101	GOODCARE PLC	MARKS AND SPENCER		4/20/2022	12/31/2024	Active	GBP 75,000.00	GBP 75,000
PK2GUIR221106116	GOODCARE PLC	PK2WALKIN1		4/20/2022	12/31/2024	Active	GBP 75,000.00	GBP 75,00
PK2GUIR221106132	GOODCARE PLC	ABC CORP		4/20/2022	1/30/2026	Active	GBP 75,000.00	GBP 75,000
PK2GUIR221106200	GOODCARE PLC	MARKS AND SPENCER		4/20/2022	12/28/2022	Active	GBP 100.00	GBP 100
PK2GUIR221106210	GOODCARE PLC	MARKS AND SPENCER		4/20/2022	11/28/2022	Active	GBP 100.00	GBP 100
PK2GUIR221106230	GOODCARE PLC	MARKS AND SPENCER		4/20/2022	12/28/2022	Closed	GBP 100.00	GBP 100
PK2GUIR221106097	GOODCARE PLC	MARKS AND SPENCER		4/20/2022	12/28/2022	Cancelled	GBP 100.00	GBP 100
PK2GUIR221106128	GOODCARE PLC	MARKS AND SPENCER		4/20/2022	8/31/2022	Active	GBP 2,000.00	GBP 2,000
PK2GUIR221106129	GOODCARE PLC	MARKS AND SPENCER		4/20/2022	4/20/2025	Cancelled	GBP 2,000.00	GBP 2,000
PK2GUIR221106201	GOODCARE PLC	MARKS AND SPENCER		4/20/2022	11/28/2022	Active	GBP 100.00	GBP 100

Field Name	Description
Guarantee Number	The Outward Guarantee number. Displays the link to view details of the Outward Guarantee.
Applicant Name	Displays the name of the applicant who has made the Outward guarantee in favour of Beneficiary.
Beneficiary Name	Displays the name of the beneficiary of the Outward Guarantee.



Field Name	Description
Customer Reference Number	The user provided customer reference number for the transaction.
Issue Date	Displays the issue date of the Outward Guarantee.
Date Of Expiry	Displays the expiry date of the Outward Guarantee.
Status	Displays the status of the Outward Guarantee.
Undertaking Amount	Displays the amount of the Outward Guarantee.
Equivalent Undertaking Amount	Displays the equivalent amount of the Outward Guarantee.
Outstanding Amount	Displays the undrawn amount of the Outward Guarantee.
Equivalent Outstanding Amount	Displays the equivalent undrawn amount of the Outward Guarantee.
Total Equivalent Outstanding Amount	Displays the total outstanding equivalent amount in local currency.

Note: If there is a Relationship pricing maintained for the customer, the same would be reflected in the charges instead of the standard pricing.

- 5. Click the **Download** icon to download all or selected columns in the Outward Guarantee details list. You can download the list in PDF or CSV formats.
- 6. Click on the Manage Column icon to setup a column preferences by rearranging or removing columns.
- Click the required link in the Guarantee Number column. The View Outward Guarantee screen appears with the details of the selected Outward Guarantee. By default, the Outward Guarantee Details tab appears.
- 8. Click **Outward Guarantee Details** tab.

30.1 Outward Guarantee Details

 The View Islamic Outward Guarantee Details screen appears. OR

Click **Copy and Initiate** to copy details of Outward Guarantee, and initiate a new Outward Guarantee. The **Initiate Islamic Outward Guarantee** screen appears. OR

Click **back** to navigate back to previous screen.



🗧 阿 Futura Bank	Q What would you	like to do today?		Û.
View Outward Islam				
NATIONAL FREIGHT CORP *	**153			-
Guarantee Number PK2GUIR211259502	Maturity Date 9/30/21	Contract Amount GBP 100.00	Product Guarantee Issuance Reissuance upon receiving request	
Initiate Tracer				
View Guarantee Details	View Guarantee Det	tails		
Amendments				
Attached Documents	50 Applicant Name		59A Beneficiary Name	
Linkages	GOODCARE PLC Address		MARKS AND SPENCER Address	
Charges, Commissions & Taxes	12 King Street lane no 4		MARGUS2SXXX 87 knights street	
	London Country			
SWIFT Messages	Accountee Name		Country Product Details	
Advices	PK2WALKIN1 Address		Product	
	MARGUS2SXXX		Guarantee Issuance Reissuance upon receiving request	
	Country		Type of Guarantee Customs Guarantee	
	Date of Application		Applicable Rules	
	5/5/21 Form of Undertaking		URDG	
	51		Medium SWIFT	
	Instructing Party		56A	
	72Z Sender to Receiver In	formation	Advising Bank Swift Code	
			WELLS FARGO LA	
			WFBIUS6S US	
			5 7A Advising Through Bank	
	View claims			
	Commitment Detail	ls		
	Contract Reference N	lo	Effective Date 5/5/21	
	32B Undertaking Amount GBP 100.00		39D Additional Amount Information	
	71D Charges		48D Transfer Indicator	
	44H		No	
	Governing Law and/o	or Place of Jurisdiction		
	48B Demand Indicator		45L Underlying Transaction Details	
	Presentation Docur	nents and Undertaking Ter	ms and Conditions	
	770		45C	
	Undertaking Terms a Non standard	nd Conditions	Document and Presentation Instructions	
	frgtj jyujl hty			
	Expiry & Extension	Instructions		
	Confirmation Instruct	tions	Requested Confirmation Party	
	WITHOUT Available With		- Confirming Bank	
			-	
	23B Expiry Type		23B Guarantee Expiry Date	
	Conditional		8/31/21	
	35G Expiry Condition			
	GRTH		Closure Date	
	23F Automatic Extension	Period	9/30/21	
	78		26E	
		Non-Extension Notification	Automatic Extension Notification Period	
			31S Automatic Extension Final Expiry Date	
	Delivery Details			
	24E		24G	

View Islamic Outward Guarantee – View Guarantee Details



Local Undertaking	
Local Undertaking Issuing Bank Swift Code CITIBANK NY	Counter Stand by LC/Guarantee Issuing Bank Swift Code RBS FUC RBOSCB2L
CITIUS33 Applicable Rules Uniform Rules For Demand Guarantees	31C Requested Issue Date
238 Expiry Type Conditional	238 Guarantee Expiry Date 8/30/21
35G Expliny Condition GRTH 23F	78
29: Automatic Extension Period Others Automatic Extension Details 1	78 Automatic Extension Non-Extension Notification
26E Automatic Extension Notification Period	31S Automatic Extension Final Expiry Date
22Y Standard Wording Required No	44H Governing Law and/or Place of Jurisdiction
48D Transfer Indicator No	488 Demand Indicator
45L Underlying Transaction Details 24E	24G
Delivery of Local Undertaking 77L Undertaking Terms and Conditions Non standard	Delivery To/Collection by
45C Document and Presentation Instructions	
Copy and Initiate Back O Displayed Local currency amount is indicative and a	ctual amount may differ.
Copyright © 2006, 2023, Oracle and/or its affiliates. All rights reserved. Security	nformation]Terms and Conditions

Field Name	Description
Party ID	Displays the party ID of the customer which has access to creating guarantee.
Branch	Displays the bank branch ID where the guarantee was made.
Guarantee Number	The Islamic Outward Guarantee number.
Product	Displays the product type as coming from Host.
Contract Amount	The contract amount of the Islamic Outward Guarantee.
Expiry Date	The expiry date of the Islamic Outward Guarantee.
View Guarantee Details	
Applicant Name	Displays the name of applying party.
Address	Displays the address of applying party.



Field Name	Description
Country	Displays the country of applying party.
Accountee Name	Displays the accountee name.
Address	The address of accountee.
Country	The country of accountee.
Date of Application	Displays the application date when Bill has been initiated.
Form of Undertaking	Indicates the form of undertaking. The options are: • Demand Guarantee • Standby Letter of Credit
Beneficiary Name	Displays the name of beneficiary party.
Address	Displays the address of beneficiary party.
Country	Displays the country of beneficiary party.
Medium	The medium of outward guarantee. The options are: • SWIFT • Mail
Purpose of Message	Indicates the purpose of message.
Instructing Party	
Name	Displays the name of the instructing party.
Address	Displays the address of the instructing party.
Product Details	
Product	Displays the product type as coming from Host.
Type of Guarantee	Displays the guarantee type.
Advising Bank	
SWIFT Code	Displays the SWIFT code of Advising Bank.



Field Name	Description
Bank Name	Displays the name of Advising Bank
Address	Displays the address of Advising Bank.
Country	Displays the name of Advising Bank's country.
Advising Through Bank	Displays the advise through bank.
Sender to Receiver Information	Displays the details of Sender to Receiver Information while initiating a Bank Guarantee so that any information for receiver can be passed under SWIFT message.
Commitment Details	
Contract Reference No	Displays the beneficiary's contract reference number of the Outward Guarantee.
Undertaking Amount	Displays the currency and amount of the Outward Guarantee application.
Charges	Displays the details charges, and who will bear it for the Outward Guarantee.
Governing Law and/or Place of Jurisdiction	The details of the Governing Law and/or Place of Jurisdiction applicable to the undertaking.
Demand indicator	Displays the details of whether the multiple or partial demands are permissible while initiating Outward Guarantee or not.
Effective Date	Displays the effective date of the Outward Guarantee
Additional Amount Information	Displays the details of the details the obligator/ Concerning party for the Outward Guarantee, and information for the undertaking such as interests, tolerances.
	+/- Tolerances to be specified as 2n/2n format.
Transfer Indicator	Displays the whether the multiple or partial demands are permissible for the Outward Guarantee.
Transfer Conditions	The details of the transfer values under the Outward Guarantee. This field is visible only if the Transfer Indicator is opted.
Underlying Transaction Details	Displays the details of the underlying business transactions for which undertaking is issued.



Field Name	Description
Presentation Document	s And Undertaking Terms and Conditions
This tab includes the pres in the Islamic Outward Gu	sentation documents and undertaking terms and conditions present uarantee application.
Undertaking Terms and Condition	Displays the details of applicable terms and condition of the undertaking.
Document and Presentation Instruction	Displays the details of the document and presentation instructions present in the Islamic Outward Guarantee.
Expiry and Extension In	structions
Confirmation	The confirmation instructions for the requested confirmation party.
Instructions	The options can be:
	 May Confirm - The requested confirmation party may add its confirmation to the credit
	Confirm - The requested confirmation party is requested to confirm the credit
	Without - No confirmation is requested
Requested Confirmation Party	Bank which is requested to add its confirmation or may add its confirmation.
Available With	Indicates the details of Bank where credit would become available. It is captured by Bank's SWIFT code.
Confirming Bank	Indicates the confirming party is the Confirming bank.
Expiry Type	Displays the type of validity applicable to the Islamic Outward Guarantee. The options are:
	 COND Expiry condition (including option for specified date of expiry).
	 FIXD Specified date of expiry (either with or without automatic extension).
	OPEN No specified date of expiry.
Automatic Extension Period	Displays the period after which automatic extension is given to the Islamic Outward Guarantee.



Field Name	Description
Automatic Extension Details	Displays of the automatic extension of the Islamic Outward Guarantee.
	This field appears only if the Other option is selected in the Automatic Extension Period list.
	And if Days option is selected the number of days can be seen.
Guarantee Expiry Date	Displays the date after which Islamic Outward Guarantee will expire.
Closure Date	Displays the closing date of the Islamic Outward Guarantee.
	The closure date must be after expiry date of the Outward Guarantee.
Automatic Extension Non-Extension Notification	Displays the notification given for non-extension of automatic extension while creating Islamic Outward Guarantee.
Automatic Extension Notification Period	Displays the period after which notification given for non-extension of automatic extension while creating Islamic Outward Guarantee.
Automatic Extension Final Expiry Date	Displays the date after which validity of automatic extension to the Islamic Outward Guarantee expires.
Special Instruction	Displays the special instructions.

Delivery Details

This tab includes the details of the delivery of the Islamic Outward Guarantee will be done.

Delivery Of Amendment Displays the details about how delivery of the amendment to the undertaking will be done.

The options can be:

- By Collection
- By Courier
- By Mail
- By Messenger Hand-deliver
- By Registered Mail or Airmail
- Other method

Delivery To/ CollectionDisplays the details to whom the delivery of undertaking will be
done.

Local Undertaking Issuing Bank



Field Name	Description
Local Guarantee Issuing Bank	Displays the mode issuing of local guarantee.
SWIFT Code	Displays the SWIFT code of local guarantee issuing bank.
Name	Displays the name of the bank which issued the local undertaking.
	This field is available if the Bank Address option selected in the Local Guarantee Issuing Bank field.
Address	Displays the address details of the bank which issued the local undertaking.
	This field appears for Bank Address option in the Local Guarantee Issuing Bank field.
Country	Displays the country of the local undertaking bank.
Counter SBLC/ Guarantee Issuing Bank	Displays the mode issuing of counter guarantee.
SWIFT Code	Displays the SWIFT code of counter guarantee issuing bank.
Name & Address	The name and address details of the bank which issued the counter undertaking.
	This field appears for the Bank Address option selected in the Counter Guarantee Issuing Bank field.
Country	Displays the country of the counter undertaking bank.
Applicable Rules	Displays the applicable rules for guarantee.
Applicable Other	Displays the applicable other details for guarantee.
Details	This field appears for Other option selected in Applicable Rules field.
Requested Issue Date	Displays the requested issue date of guarantee.
Expiry Type	Displays the type of validity applicable to the Outward Guarantee.



Field Name	Description
Expiry Condition/Event	The expiry condition for the Outward Guarantee.
	This field appears for Conditional option selected in the Expiry Type list.
Guarantee Expiry Date	Displays the date after which Outward Guarantee will expire.
Auto Renewal	Indicates whether auto renewalof guarantee is required or not. This field is appears if Expiry Type is Open .
Automatic Extension Period	Displays the period after which automatic extension is given to the Outward Guarantee.
Automatic Extension	Displays of the automatic extension of the Outward Guarantee.
Details	This field appears only if the Other option is selected in the Automatic Extension Period list.
	And if Days option is selected the number of days can be seen.
Automatic Extension Non-Extension Notification	Displays the notification given for non-extension of automatic extension while creating Outward Guarantee.
Automatic Extension Notification Period	Displays the period after which notification given for non-extension of automatic extension while creating Outward Guarantee.
Automatic Extension Final Expiry Date	Displays the date after which validity of automatic extension to the Outward Guarantee expires.
Standard Wording Required	Displays whether the standard wording is required to the Outward Guarantee or not.
Governing Law / Jurisdiction	Displays the details of the Governing Law and/or Place of Jurisdiction applicable to the undertaking.
Transfer Indicator	Displays whether the transfer of the instrument is permissible for the Outward Guarantee.
Transfer Conditions	Displays the details of the transfer values under the Outward Guarantee.
	This field apeears only if the Transfer Indicator is Yes.



Field Name	Description
Demand Indicator	Displays whether the multiple or partial demands are permissible while initiating Outward Guarantee.
Underlying Transaction Details	Displays the details of the underlying business transactions for which undertaking is issued.
Delivery of Local Undertaking	Displays the details of delivery of the local undertaking.
Delivery To/ Collection by	Displays the details to whom the delivery of undertaking will be done.
Undertaking Terms and Conditions	Displays the applicable terms and condition of the undertaking.
Document and Presentation Instruction	Displays the details of the document and presentation instructions present in the Outward Guarantee.

 Click Copy and Initiate to copy details of Islamic Outward Guarantee, and initiate a new Outward Guarantee. The Initiate Outward Guarantee screen appears. OR
 Click Initiate Amondment to go to the Initiate Outward Guarantee transaction

Click Initiate Amendment to go to the Initiate Outward Guarantee transaction. OR

Click **Back** to navigate back to previous screen.

30.2 Amendments

This tab displays the amendments done for the Islamic Outward Guarantee. Also one can initiate a new amendment request.

 Click Amendments tab to view amendment details for the Outward Guarantee. The Amendments detail appears in the View Islamic Outward Guarantee screen. OR Click Back. The View Islamic Outward Guarantee screen appears. OR

Click **Cancel** to cancel the transaction, The **Dashboard** appears.

30.2.1 Initiate Amendment

For more information on Initiate Outward Guarantee Amendment, refer Initiate Islamic Outward Guarantee Amendment transaction.

30.2.2 View Amendment

This tab displays the amendments done to the guarantee.



View Islamic Outward Guarantee/Stand By LC



≡ø	futura bank Search	Q.	Last login 23 Feb 10:25 AM	~
	View Islamic Outward Gua NATIONAL FREIGHT CORP ***153	rantee		
	Guarantee Number PK2GLIR21125A5EH		turity Date Sep 2021	
	View Guarantee Details	Amendments		
	Amendments	Amendment Number $ \lor $ Issue Date $ \lor $ Expiry Date $ \lor $ New Guarantee Ame	ount V Status V	
	Attached Documents	1 05 May 2021 03 Aug 2021 GBP1,000.00	ACCEPTED View	
	Linkages	2 05 May 2021 03 Aug 2021 GBP1,000.00	ACCEPTED View	
	Charges,Commissions & Taxes Swift Messages	Page 1 of 1 (1-2 of 2 items) \times (1 \rightarrow)		
	Advices	Back		
		$\oplus\;$ Displayed Local currency amount is indicative and actual amount may differ.		

View Islamic Outward Bank Guarantee - Amendments tab

Field Description

Field Name	Description					
Amendment No.	Displays the amendment number of the Islamic Outward Guarantee.					
	Displays the link to view details of the Islamic Outward Guarantee amendment.					
Issue Date	Displays the issue date of the Islamic Outward Guarantee.					
New Expiry Date	Displays the modified expiry date of the Islamic Outward Guarantee, if changed.					
New Outward Guarantee amount	Displays the modified amount of the Islamic Outward Guarantee, if changed.					

4. Click the **View** link.

The **Islamic Outward Guarantee Amendment** screen appears for the selected Islamic Outward Guarantee amendment.

OR

Click **Copy and Initiate** to copy details of Outward Guarantee, and initiate a new Outward Guarantee. The **Initiate Islamic Outward Guarantee** screen appears. OR

/K Niele Indiana II

Click Initiate Amendment to go to the Initiate Islamic Outward Guarantee transaction. OR

Click **Back** to navigate back to previous screen.

30.2.3 View Islamic Amendment Details

This screen allows the user to view the details of the amendment done under selected Islamic Outward Bank Guarantee.



Amendments Details

futura bank Search	Q					40	Welcome, obdx che Last login 28 Sep 03:33 PM
View Islamic Outward Guarant	tee						
Guarantee Number	Product	Contract Amo	unt	Maturity Date			
PK2GLIR21125A5EH	Islamic Guarantee Issuance / Reissuance upon receiving request	GBP10,000.0	0	12 Sep 2021	turity Date Sep 2021		
View Guarantee Details	e in san in de annie a sess		2011/02/2011/02/022			Comp	re with Previous Value
50			59A Modified Beneficiary Name				
Applicant Name NATIONAL FREIGHT CORP			Trade Indiv 1				
Address PKBANK71XXX			Address 16,Fox Lane Bliss Gate United Kingdom				
Country United Kingdom			Country United Kingdom				
Accountee Name NATIONAL FREIGHT CORP			United Kingdom				
Address PKBANK71XXX							
Country United Kingdom							
Date of Application 05 May 2021							
56A Advising Bank							
Type of Guarantee							
Commitment Details			28			Comp	ire with Previous Value
Contract Reference No		U	ndertaking Amount BP11,000.00				
39D			Effective Date				
Additional Amount Information			05 May 2021				
			48D Transfer Indicator No				
71D			45L				
Charges			Underlying Transaction Details				
44H			48B				
Governing Law and/or Place of Jurisdiction			Demand Indicator				
Presentation Terms and Conditions						Comp	re with Previous Value
770 Modified Other Amendments to Undertaking srirama							
45C							
Document and Presentation Instructions							
Instructions 23B						Compa	re with Previous Value
Expiry Type			23B Guarantee Expiry Date				
Open 23F			03 Aug 2021				
Closure Date 02 Sep 2021 722							
Sender to Receiver Information							
Special instruction							
Delivery Details 24E			24G			Compa	re with Previous Value
Delivery of Original Undertaking			Delivery To/Collection by				
Linkages							
Currently, there are no deposits linked to	o this contract.						
Confirm Cancel Back							

 a. Click Cancel to cancel the transaction, The Dashboard appears. The View Islamic Outward Guarantee screen appears. OR

Click **Back** to navigate back to previous screen.



30.3 Attached Documents

This tab allows you to attach documents required for the Outward Guarantee contract. You can also view the list of all documents uploaded by you.

5. Click **Attached Documents** tab to view the list of all documents uploaded or to attach document.

The **Attached Documents** detail appears in the View Outward Guarantee screen. OR

Click **Back**. The **View Outward Guarantee** screen appears. OR

Click **Cancel** to cancel the transaction, The **Dashboard** appears.

30.3.1 Attached Documents

6. Click **Attach Document** to upload the document. The **Attach Document** popup window appears.

View Islamic Outward Guarantee – Attach Documents popup

\equiv (futura bank				(ຊ ⊵ໜາ	Velcome, OBDX Checker 🧹 Last login 29 Apr 05:22 PM
View Outward Guar	antee	Attach Document		×		
Guarantee Number 000Gl	JIR20076ABYM	Document Category IDPROOF	Document Type	~		
View Guarantee Details	Currently, there are no (j) File size should not be	Remarks Adhar card		an be uploaded	at a time.	Attach Document
Amendments	Back	Choose file to attach				
Attached Documents		AA3.png				
Charges		Upload Cancel				
Swift Messages				_		
Advices						

Field Name	Description					
Document Category	The category of the document to be uploaded.					
Document Type	The type of the document to be uploaded for the selected category.					
Remarks	The notes added, if any for attaching the document.					
Choose File to attach	Browse the file to be attached.					
	Note: File size should not be more than 5 MB. Supported file types: .jpeg, .png, .doc, .pdf, .txt, .zip. Multiple files can be uploaded at a time.					



- 7. From the **Document Category** select the appropriate option.
- 8. From the **Document Type** select the appropriate option.
- 9. In the **Remarks** field add notes for attaching documents.
- 10. Click Choose File to browse and select the required document present on your computer.
- Click Upload to upload document. The Attached Documents tab appears along with list of attached documents. OR

Click Cancel to cancel the transaction.

12. Click Submit to attach supporting documents.
OR
Click Back to go back to previous screen.
OR
Click Cancel to cancel the transaction. The Dashboard appears.

30.3.2 View Attached Documents

View Islamic Outward Guarantee – Attached Documents tab

= 🏟 futura bank Search		Q				elcome, OBDX maker 🗸 t login 23 Feb 10:25 AM
View Islamic Outward Guar NATIONAL FREIGHT CORP ***153	antee					
Guarantee Number PK2GLIR21125A5EH	Product Islamic Guara upon receivir	antee Issuance / Reissuance ng request	Contract Amount GBP10,000.00	Maturity Da 12 Sep 202		
View Guarantee Details	Sr No	Document Id	Document Category	Document Type	Remarks	Attach Document
Amendments	1 [Nerrol]	3.IPM_****13	IDPROOF	IDPROOF	Adhar card	Û
Attached Documents Linkages	File size sho Initiate Ame		Back	TXT, ZIP. Multiple files can be uploaded	at a time.	
Charges,Commissions & Taxes Swift Messages	① Displayed	Local currency amount is indica	tive and actual amount may	differ.		
Advices						
		Dracle and/or its affiliates. All rig				

Field Name	Description					
Sr No	The serial number of the attach document records.					
Document Id	Displays the unique identification number for the attached document. Displays the link to download the attach document.					
Document Category	Displays the category of the document uploaded.					
Document Type	Displays the type of the document uploaded.					



Field Name	Description
Remarks	Displays the notes added, if any, for attaching the document.
OR Click Back . The View Islan OR	ed link in the Document ID column to download the attach document. nic Outward Guarantee screen appears. • cancel the transaction, The Dashboard appears.
Note: Attached doc	uments section is not qualified with Oracle TFPM in this release.

30.4 Linkages

This tab allows the user to view the linked deposit account while initiating a transaction.

Linkages tab

						Viewer 🔻	ATM & Branch Loca	itor E
≡ @futu	ura bank		Search		Q (100		Welcome, Obdx check Last login 9/3/22, 12:38 PM	^{ker} ∨
	iew Islamic Outward Guaran DODCARE PLC ***044	tee			I	Initiate Trace	ſ	
	iarantee Number (2GLIR211254501 <mark>ACTIVE</mark>	Product Islamic Guarantee Issuance / Reissuance upon receiving request	Contract Amount GBP 100.00		aturity Date 14/24			
		Linkages						
	View Guarantee Details	LIIKUECS						
	Amendments	Total Linkage Amount GBP 0.00						
	Attached Documents	Cash Collateral Linkages						
	Linkages	Currency	Description					
1	Charges,Commissions & Taxes	GBP Percent	Cash Collateral Amount Collateral Amount					
	Swift Messages	40	GBP 0.00					
	Advices		Contribution Amount					
		Sr. No. Account Number		Contribution Percentage				
		No data to display.						
		Total Collateral Amount	GBP 0.00					
		Deposit Linkages						
		Account Number 0		A	mount C			
		No data to display.						
		Total Amount in Local Currency		G	BP 0.00			
		Page 1 (0 of 0 items) ζ ∢	1 > >					
		Initiate Amendment Copy and Initia	ate Back					
		① Displayed Local currency amount is indi	icative and actual amount may d	liffer.				
		Copyright @ 2006, 2020, Oracle and/or its affiliates. All	rights reserved. [SecurityInformation]]	Ferms and Conditions				

Field Name	Description



Total Linkage Amount	The total linkage amount.						
Cash Collateral Linkage	Cash Collateral Linkages						
Currency	The contract currency of cash collateral as maintained at back office.						
	The user can change the currency.						
Description	The description of collateral linkage.						
Percent	Percentage of LC to be used as collateral – as maintained at OBTF.						
Collateral Amount	Amount to be used as Collateral for LC.						
Sr. No.	The serial number of the schedule record.						
Account Number	The accounts that are mapped to the user.						
Contribution Amount for Collateral	The amount to be used from the selected account towards the collateral.						
Contribution Percentage	Percentage of the total collateral to be taken from the selected account.						
Total Collateral Amount	t Total amount to be used as Collateral for LC.						
Deposit Linkages							
Account Number	The deposit account that has to be mapped to the transaction.						
Amount	The amount that is to be linked for the transaction, and partial linkages to be supported.						
Total Amount in Local Currency	The tentative equivalent total amount in local currency.						

 Click Copy and Initiate to copy details of Outward Guarantee, and initiate a new Outward Guarantee. The Initiate Outward Guarantee screen appears. OR

Click Initiate Amendment to go to the Initiate Outward Guarantee transaction. OR

Click **Back** to navigate back to previous screen.

30.5 Charges, Commissions and Taxes

This tab lists charges, commissions and taxes levied for the Outward Guarantee.

15. Click **Charges, Commissions and Taxes** tab to view list of commissions and charges for the Outward Bank Guarantee.



The Charges, Commissions and Taxes detail appears in the View Islamic Outward Guarantee screen. OR Click Back. The View Outward Guarantee screen appears. OR Click Cancel to cancel the transaction, The Dashboard appears.

View Islamic Outward Guarantee – Charges, Commissions and Taxes tab

futura bank			Search		Q	4 00	Welcome, OBD Last login 11/22/22, 8	
View Islamic Outward Guar NATIONAL FREIGHT CORP ***153	rantee					Initi	ate Tracer	
Guarantee Number PK2GLIR211250003	Product Islamic Guarantee Issu upon receiving reques		Contract Amount GBP 10,000.00		Maturity 9/12/21			
View Guarantee Details	Charges,Commissior	is & Taxes						
Amendments	Charges							
Attached Documents	Account No	Description of Charg	es	Amount	Split Amount Borne I Yo		mount Borne by Other Party	
Linkages	xxxxxxxxxxxx5025	LC Charges receivable	es	GBP 50.00	GBP 50.0	00	GBP 0.00	
Charges,Commissions & Taxes	xxxxxxxxxxx5025	Courier CHARGES FO		GBP 50.00	GBP 50.0		GBP 0.00	
Advices	xxxxxxxxxxxxx5025	LC Charges receivab	les	GBP 50.00 GBP			GBP 0.00	
	Total Charges			200.00	GBP 200.0	10	GBP 0.00	
	Taxes							
	Account No	Description of Ta	xes	Value Date		Amount	Equivalent Amount	
	xxxxxxxxxxxx5025	LITAX2		5/5/21		GBP 1.81	GBP 1.81	
	xxxxxxxxxxxxxxxx5025	LITAX		5/5/21		BP 800.00	GBP 800.00	
	Total Taxes				(GBP 801.81		
	Commissions							
	Account No Des	cription of Commissio	ns Amount	Split Amou	nt Borne by You	Split Amoun	it Borne by Other Party	
	No data to display.							
	Copy and Initiate	Back						
	① Displayed Local co	urrency amount is indi	cative and actual an	ount may diffe	r.			9

Field Name	Description
Charges	
Account No	Displays the account number for levying Cancellation Charges / Advice Charges.
Description of Charges	Displays the description charges applicable.



Field Name	Description
Amount	Displays the amount charged for the various processes.
Split Amount Borne by You	Displays the split charge amount which is to be paid by you.
Split Amount Borne by Other Party	Displays the split charge amount which is to be paid by other party.
Total Charges	The total amount that is maintained under the charge.
Taxes	
Account No	Displays the account number for taxes.
Description of Taxes	Displays the reason of taxes levied for Various Guarantee related processes.
Value Date	Displays the value date of the taxes.
Amount	Displays the amount of taxes.
Equivalent Amoun	t Displays the equivalent amount of taxes.
Total Taxes	The total amount of taxes.
Commissions	
Account No	Displays the account number for commissions.
Description of Commissions	Displays the description of commission applicable.
Amount	The commission amount.
Split Amount Borne by You	Displays the split commission amount which is to be paid by you.
Split Amount Borne by Other Party	Displays the split commission amount which is to be paid by other party.
Total Commissions	Displays the total amount charged as commission.

Note: If there is a Relationship pricing maintained for the customer, the same would be reflected in the charges instead of the standard pricing.



30.6 SWIFT Messages

This tab lists and displays list of all SWIFT messages exchanged between both the parties. It allows the user to view and download the SWIFT messages generated for the selected Outward Guarantee.

16. Click **SWIFT Messages** tab.

The summary of all the all SWIFT messages between both the parties appears. OR Click **Back**. The **View Islamic Outward Guarantee** screen appears.

OR

Click **Cancel** to cancel the transaction.

View Islamic Outward Guarantee – SWIFT Messages tab

🗮 🕼 futura bank Search	Q,				elcome, OBDX maker 🧹 t login 23 Feb 10:25 AM
View Islamic Outward Guaran NATIONAL FREIGHT CORP ***153	tee				
Guarantee Number	Product	Contract Amount	Maturity Date		
PK2GLIR21125A5EH ACTIVE	Islamic Guarantee Issuance / Reissuance upon receiving request	GBP10,000.00	12 Sep 2021		
View Guarantee Details	Swift Messages				
Amendments	Message ID Date	Description	Sending/Receiving Bank	Message Type	Action
Attached Documents	2582049899144174	Receive Notice	MANHATTAN BANK	210	Download
Linkages	2582049899166301	Receive Notice	MANHATTAN BANK	210	Download
Charges,Commissions & Taxes	2582049899179720	Receive Notice	MANHATTAN BANK	210	Download
Swift Messages	2582049899193906	Receive Notice	MANHATTAN BANK	210	Download
Advices	Page 1 of 1 (1-4 of 4 items) K	< 1 > ×			
	Initiate Amendment Copy and Initiate	Back			
	$\ensuremath{\mathbbm O}$ Displayed Local currency amount is indica	tive and actual amount may	y differ.		
Соругі	ght © 2006, 2020, Oracle and/or its affiliates. All	rights reserved. SecurityInfi	ormation Terms and Conditions		

Field Name	Description
Message ID	Unique identification number for the message.
Date	Date of sending advice.
Description	The SWIFT message detailed description.
Sending/Receiving Bank	This displays the name of bank who has sent/received the message
Message Type	This shows the type of message sent/received such as MT760, MT767 etc
Action	The action to be taken that is to download the SWIFT details.



- 17. Click on the desired Message ID to view the respective SWIFT details. The SWIFT detail appears in popup window along with the event date and description.
- 18. Click the **Download** link against the SWIFT messages to download in selected format like PDF or CSV formats, if required.

30.6.1 SWIFT Message Details

View Islamic Outward Guarar	ntee				
NATIONAL FREIGHT CORP ***153					
Guarantee Number	Product		Contract Amount	Maturit	y Date
PK1GIRR200112003 ACTIVE	GIRR Guarantee Issuanc request	e / Reissuance upon receiving	GBP10,000.00	30 May	y 2020
View Guarantee Details	Swift Messages				
Amendments	Message ID	Date Description	Sending/Receiving Bank	Message Type	Action
Attached Documents	2582049899144174		× MANHATTAN BANK	210	Download
Attached Documents	2582049899166301	View Swift Message	MANHATTAN BANK	210	Download
Charges,Commissions & Taxes	2582049899179720	Event Date	MANHATTAN BANK	210	Download
Swift Messages	2582049899193906	Event Receive Notice Description	MANHATTAN BANK	210	Download
Advices	Page 1 of 1 (1-4 o	f 4 items) K < 1 > 3	1		
	Back				

Field Description

Field Name	Description
Event Date	Displays the event date.
Event Description	Displays the description of the event.
Description	The details of the SWIFT message.
c. Click 🔀 to clos	se the window.

Note: Only SWIFT messages in which ACK has been received by bank is being displayed.

30.7 Advices

This tab denotes all the Advices being exchanged. It allows the user to view and download the advices generated for the selected outward Guarantee.

19. Click Advices tab. The summary of all the Advices being exchanged.

OR Click Back. The View Islamic Outward Guarantee screen appears.



Welcome, OBDX maker V

OR

Click **Cancel** to cancel the transaction.

Q		
		Maturity Date
	Q d Guarantee 53 Product	53

View Islamic	Outward	Guarantee -	Advices	Tab
--------------	---------	-------------	---------	-----

View Islamic Outward Gu	arantee				
NATIONAL FREIGHT CORP ***153					
Guarantee Number	Product	Contr	act Amount	Maturity Date	
PK2GLIR21125A5EH	Islamic Guarantee Issuanc upon receiving request	e / Reissuance GBP1	10,000.00	12 Sep 2021	
View Guarantee Details	Advices				
Amendments	Message ID	Date	Description	Event Description	Action
Attached Documents	2582049899122457		Guarantee Instrument	Booking LC or Guarantee Issue	Download
Linkages	Page 1 of 1 (1 of 1 ite				
March March	Page 1 of 1 (Torina	ams) K < 1	K K		
Charges,Commissions & Taxes					
Swift Messages	Initiate Amendment	Copy and Initiate	Back		
Advices	Displayed Local curre	ncy amount is indicative	and actual amount may differ.		
			ts reserved. SecurityInformation Term:		

Field Description

Field Name	Description
Message ID	Unique identification number for the message.
Date	Date of sending advice.
Description	The detail description of advice.
Event Description	Displays the description of the event.
Action	The action to be taken that is to download the advice details.

20. Click on the desired Message ID to view the respective advice details. The advice detail appears in popup window along with the event date and description.

21. Click the **Download** link against the advice to download in selected format like PDF or CSV formats, if required.



30.7.1 Advice Details

🕼 futura bank		Q,		Welcome, Acme Corporation Checker V Lest login 25 Feb 07:02 PM
View Islamic Outward Guarant NATIONAL FREIGHT CORP ***153	20			
Guarantee Number PK1GIRR200112003 (ACTIVE)	View Advice	×		Maturity Date 30 May 2020
View Guarantee Details	Event Date 01 Jan 2014 Event Description Liquidation of a BC Contract DEBIT ADVICE			
Amendments	ADU DATE CCY ANNUNT VALUE-DATE CCY SETTLEMENT ANT ANOUNTIWORDS AVAILUTED AND ANOUNT CON CONTROL OF ANNUNT LIQUIDATION CHARGES GBP 100.00 DEBITED AMOUNT : GBP 100.00 FOR BRANCHNAME AUTHORIZED SIGNATORY		tion	Action
Attached Documents		antee r	ssue	Download
Charges,Commissions & Taxes	Page 1 of 1 (1 of 1 items) K < 1 > N			
Swift Messages	Back			
Advices				

Field Description

Field Name	Description
Event Date	Displays the event date.
Event Description	Displays the description of the event.
Description	The details of the advice.

a. Click \times to close the window.

22. Click Back.

The **View Outward Guarantee** screen appears. OR Click **Cancel** to cancel the transaction.

Home



31. Cancel Islamic Outward Guarantee

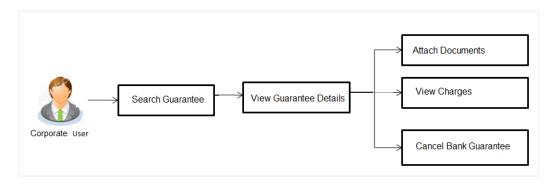
Using this option, user can apply for cancellation of Islamic Bank Guarantee and accept the requests for cancellation existing Islamic Outward Guarantees in the application.

This option allows the user to search for guarantees based on a certain filter criterion which he wishes to cancel. The searched guarantee then displays the summary of the Islamic Bank Guarantee.

Pre-Requisites

- User must have a valid corporate party Id and login credentials in place
- At least a single Islamic Outward Guarantee should exist for the party ID and party must having view rights for it

Workflow



How to reach here:

Dashboard > Toggle menu > Trade Finance > Bank Guarantee > Outward Bank Guarantee > Cancel Bank Guarantee > Outward Bank Guarantee Cancellation - Islamic > Cancel Islamic Outward Guarantee

To cancel Islamic Outward Guarantee:

1. Navigate to the Cancel Islamic Outward Guarantee screen



Cancel Islamic Outward Guarantee - Search

= @futura bank Search	٩	Q Welcome, of Last login 18 Aug	bdx checker 🧹
Cancel Outward Guarantee GOODCARE PLC ***044			
⊘ Outward Guarantee Details	Outward Guarantee Details		
⊘ Charges ⊘ Attachments	Lookup Guarantee Beference No Please Select Virify Advanced Lookup Next Carnel Back		
			\odot
Copyri	ght © 2006, 2020, Oracle and/or its affiliates. All rights reserved. [SecurityInformation] Terms and Conditions		

Field Description

Field Name	Description
Lookup Guarantee Reference No.	The Outward Guarantee reference number.
2.From the Lookup G number.	uarantee Reference No list, select the appropriate guarantee reference

OR

Click the **Advanced Lookup** link. The Advanced Lookup overlay screen appears.



Advanced Lookup

		Advanced Lookup					×
≡ @fu	ıtura bank	Beneficiary Name					
	Cancel Islamic (
	GOODCARE PLC	Customer Reference No					
	⊘ Outward Guarant						
	⊘ Charges	Issue Date					
	⊘ Attachments	From		То			
		Expiry Date					
		From	Ē	То			
		Undertaking Amount					
		All	From		То		
		Apply Cancel (Clear				
		Guarantee Number 💲	Customer Reference Num	ber 0	Applicant Name 🛛 🗘	Beneficiary name	Undertaking Amount 0
		PK2GLIR211250005			NATIONAL FREIGHT CORP	GOODCARE PLC	GBP 10,000.00
		PK2GLIR211250008			NATIONAL FREIGHT CORP	GOODCARE PLC	GBP 10,000.00
		PK2GLIR211250002			NATIONAL FREIGHT CORP	GOODCARE PLC	GBP 0.00
		PK2GLIR211251001			NATIONAL FREIGHT CORP	GOODCARE PLC	GBP 10,000.00
		PK2GLIR211252501			NATIONAL FREIGHT CORP	GOODCARE PLC	GBP 10,000.00
		000GLIS211250001			NATIONAL FREIGHT CORP	FIXNETIX	GBP 10,000.00
		PK2GLIR211255001			NATIONAL FREIGHT CORP	GOODCARE PLC	GBP 10,000.00
		PK2GLIR211250003			NATIONAL FREIGHT CORP	GOODCARE PLC	GBP 10,000.00
		Page 1 of 17 (1-8 c	of 136 items) 🛛 🏹 🖣 🕇 🕇	2345	. 17 🕨 刘		

Field Name	Description
Beneficiary Name	The name of the beneficiary of the Outward Guarantee.
Customer Reference Number	The customer reference number for the transaction.
Issue Date	The issue start date and end date of the Outward Guarantee.
Expiry Date	The expiry date range for the Outward guarantee.
Undertaking Amount	The Outward Guarantee amount range used for searching the Outward Guarantee.

- 3. Enter the filter criteria to search the Outward guarantee.
- Click Apply. The Advanced Lookup screen appears with the search results. OR Click Cancel to cancel the transaction. The Dashboard appears. OR Click Clear to clear the filter criteria
 - b. Click on the desired Guarantee Number link.



 Click Verify. The Bank Guarantee Details appear. OR Click Reset to clear the search.

31.1 Outward Guarantee Details

This screen displays the summary of the selected Bank Guarantee.

Outward Guarantee Details

			Viewer	ATM & Branch Locator	English 🗸
E futura bank Search	Q,		4	Welcome, OBDX maker Last login 23 Feb 11:42 AM	
Cancel Islamic Outward Gua GOODCARE PLC ***044	arantee				
Outward Guarantee Details	Outward Guarantee Details				
⊘ Charges ⊘ Attachments	Lookup Guarantee Reference PK2GLIS21125A001				
	Bank Guarantee Details soA/soB AppRant NATIONAL FREIGHT CORP	50 Beneficiary Name Trade Indiv 1			
	Address PKBANK/TXXXX Country United Kingdom	Address 16,Fox Lane Bliss Gate Country United Kingdom			
	Undertaking Amount GBPH0,000,00 Product Namic Guarantee Issuance-Arrears Perodic Rate(days) -sleb Amount	Expiry Date 03 Aug 2021			
	Next Cancel				_
Cog	yright © 2006, 2020, Oracle and/or its affiliates. All rights reserved. Securi	tyInformation]Terms and Conditions			0

Field Name	Description
Lookup Guarantee Reference No.	The Outward Guarantee reference number.
Bank Guarantee Details	
Displays the bank guarantee	e details of the selected Guarantee.
Applicant	Displays the name of the applicant who has made the outward guarantee in favour of Beneficiary.
Address	Displays the address of applying party.
Country	Displays the country of applying party.
Undertaking Amount	Displays the amount of the Outward Guarantee.
Product	Displays the product type as coming from Host.



Field Name	Description
Beneficiary Name	Displays the name of the beneficiary of the Outward Guarantee.
Address	Displays the address of beneficiary party.
Country	Displays the country of beneficiary party.
Expiry Date	Displays the expiry date of the Outward Guarantee.

- 6. Click Next or click the Charges tab.
- The Charges tab appears in the Cancel Islamic Outward Guarantee screen. OR Click Cancel to cancel the transaction. The Dashboard appears. OR

Click **Back** to go back to previous screen.

31.2 Charges

This screen allows the user to view the Cash Margin Amount and the account used for the cash Margin. He can however change the account (one of his mapped accounts) in which reversal of cash margin (if any) can be credited.

Also user can provide "Special Instructions" against the transaction.



Charges

			Viewer 👻 ATM & Bra	anch Locator
🕼 futura bank		Search Q	Ame Coc Welcome, Ob Last login 9/3/22, 1	dx checker ∨ ≥38 PM
Cancel Islamic Outward Gua GOODCARE PLC ***044	rantee			
🕏 Outward Guarantee Details	Charges			
⊘ Charges	Account No	Description of Charges	Amoun	t.
⊘ Attachments	xxxxxxxxxxx017	•		
	Balance GBP 999,999,999,891,255,300.00	LC Cancellation Charges	GBP 95.0	D
	Total Charges		GBP 95.00	þ
	Taxes			
	Account No	Description of Taxes	Amoun	α
	200000000000000000000000000000000000000	LCTAX	GBP 5,600.00	D
	Total Taxes		GBP 5,600.0	D
	Commissions			
	Account No	Description of Commissions	Tax Amount Percentage	
	××××××××××××××××××××××××××××××××××××××	Gurantee issuance Commission	GBP 379.73 3	
	xxxxxxxxxxxx0017	Amendment Commi(Flat Amount Rate-Tired -days)	GBP 63.29 3	
	Total Commission		GBP 443.02	
	Special Instructions			
	Next Cancel Back			
		es. All rights reserved. [Security/information] Terms and Conditions		

Field Name	Description
Charges	
Account No	Debit account number of the applicant.
Description of Charges	Displays the description charges applicable.
Amount	Displays the amount of charges.
Total Charges	Displays the total charge amount.
Taxes	
Account No	Debit account number of the applicant.



Field Name	Description
Description of Taxes	Displays the description of taxes applicable.
Amount	Displays the amount of taxes.
Total Taxes	Displays the total tax amount.
Commissions	
Account No	Debit account number of the applicant.
Description of Commissions	Displays the al description of commissions charged by bank.
Tax Amount	Displays the amount of commission.
Percentage	Displays the percentage of LC charged as commission.
Total Commission	Displays the total commission amount.
Special Instructions	The special instructions that is to be provided against the transaction.

- 8. From the Account No list, select appropriate account.
- 9. In the **Special Instructions** field, enter special instructions if any.
- 10. Click Next or click the Attachment tab.
- The Attachment tab appears in the Cancel Islamic Outward Guarantee screen. OR Click Cancel to cancel the transaction. The Dashboard appears.

OR

Click Back to go back to previous screen.

31.3 Attachments

This tab allows you to attach multiple documents required for the cancellation of outward Guarantee contract. The user can also enter a remark against each document.



Attachments

		Viewer	✓ ATM & Branch Locator	English \vee
🗏 🕼 futura bank search	Q	Ą	Welcome, OBDX maker V Last login 23 Feb 1042 AM	
Cancel Islamic Outward Gua GOODCARE PLC ***044 © Outward Guarantee Details © Charges © Attachments	Attachments	s time.		
	Climbing through all the Standard Instructions Age to surrender original guarantee Accept the Terms & Conditions Preview Draft Copy Suturnt Cancel Back			•
Cop	yright © 2006, 2020, Oracle and/or its affiliates. All rights reserved. [SecurityInformation] Terms and Conditions			-

Field Description

Field Name	Description		
Drag and Drop	Click to browse and select the file to be uploaded or drag and dro the file to be uploaded.		
	Note : File size should not be more than 5 MB. Supported file types: .jpeg, .png, .doc, .pdf, .txt, .zip. Multiple files can be uploaded at a time.		
Document Attached	Displays the attached document. Displays the link to view the attached document.		
Document Category	The category of the document to be uploaded.		
Document Type	The type of the document to be uploaded for the selected category.		
Add Remarks	The notes added, if any for attaching the document.		

12. Click **Drag and Drop Files** to browse and select the required document present on your computer. The Attach Document popup window appears.

13. Select the required document present on your computer to upload.

14. From the **Document Category** select the appropriate option.

15. From the **Document Type** select the appropriate option.

16. In the Add Remarks field add notes for attaching documents.



17. Click **Upload** to upload document. The Attach Documents tab appears along with list of attached documents.

OR

Click to remove the attached document.

Click **Delete All** to delete all the attachments.

- 18. Select the Kindly Go through all the Standard Instructions, check box.
- 19. Click the <u>Kindly Go through all the</u> <u>Standard Instructions</u> link to view the customer instructions maintained by bank from back office.
- 20. Select the **I accept the Terms and Conditions** check box to accept the Terms and Conditions.
- 21. Select the **I agree to surrender original guarantee** check box to accept the agreement to surrender the original guarantee.
- 22. Click **Preview Draft** Copy to have a preview of draft.
- 23. Click Submit to attach supporting documents. OR
 Click Cancel to cancel the transaction. The Dashboard appears. OR
 Click Back to go back to previous screen.
- The review screen appears. It displays all the sections with their respective fields .Verify the details, and click **Confirm**. OR

Click $\ensuremath{\textbf{Cancel}}$ to cancel the transaction. The Dashboard appears. OR

Click Back to go back to previous screen.

25. The success message initiation of outward guarantee cancellation appears along with the reference number. Click **OK** to complete the transaction.

Home



32. Bank Guarantee Islamic Settlement

Using this option a corporate user can settle their unsettled claims.

User can view all the available unsettled claims under Bank Guarantee and can select and click to view the details of the same. The user has also an option to indicate the amount to be settled, and source account, collaterals, and loans that can be used to settle the claim. There is an option to view the limits available to the user.

Pre-Requisites

- User must have a valid corporate party Id and login credentials in place
- At least a single Collection should exist for the party ID and party must having view rights for it

How to reach here:

Dashboard > Toggle menu > Trade Finance > Bank Guarantee/Stand By LC > Outward Bank Guarantee/Stand By LC > Bank Guarantee/Stand By LC Settlement – Islamic > Bank Guarantee Islamic Settlement

32.1 Search Unsettleted Claim

User can search the list existing assignment using filter Bank Guarantee Reference Number/Claim Number/Claim Date From-To/Transaction Type.

To search and view the unsettled claim:

1. Navigate to the **Bank Guarantee Settlement** screen.

Bank Guarantee Islamic Settlement

Bank Guarante	ee/Stand By LC	Settlement				
GOODCARE PLC ***044						
Related Party		→				
7.0						
3 Record(s)					√ Filters	III Manage Columns
Filter		8				
Claim Number 🗘	Guarantee Number 💲	Applicant Name 🗘	Claim Date 🗘	Claim Amount 🗘	Undertaking Amount 🗘	Transaction Type 🗘
1	PK2SBLI221100001	GOODCARE PLC	Jul 19, 2022	GBP 5,000.00	GBP 65,000.00	Stand By LC
1	PK2GLIR221103002	GOODCARE PLC	Jul 19, 2022	GBP 5,000.00	GBP 50,000.00	Guarantee
	PK2GLIR221103501	NATIONAL FREIGHT CORP	Jul 19, 2022	GBP 5,000.00	GBP 50,000.00	Guarantee



Field Description

Field Name	Description
Related Party	Select the specific party to filter the search result based on specific party.
Filter	Specify the Bank Guarantee Reference Number/Claim Number/Claim Date From-To/Transaction Type to search the claim.
Search Result	
laim umber	The claim number of the lodged claim. Click the link to view the unsettled claim details.
Guarantee Number	The guarantee number of the guarantee against which the user has lodged the claim.
Applicant Name	The name of the applicant.
Claim Date	The date on which the claim is lodged.
Claim Amount	The claim amount of the bank guarantee along with the currency.
Undertaking Amount	The undertaking amount for the Outward Guarantee along with the currency.
Transaction Type	The transaction type of transaction.

- 2. From the **Related Parties** list, select the appropriate option.
- 3. In the Filter filed, enter the filter criteria, if required.

The screen appears with the search results.

- 4. Click the **Download** icon to download all or selected columns in the Export LC details list. You can download the list in PDF or CSV format.
- 5. Click on the Manage Column icon to setup a column preference by rearranging or removing columns.
- 6. Click the <u>Claim</u> link to view the unsettled guarantee claim details. The **Bank Guarantee** Islamic Settlement detail screen appears.

Note: If there is a Relationship pricing maintained for the customer, the same would be reflected in the charges instead of the standard pricing.



Filters

🖡 Futura Bank	Q What Would	you like to do today?		_	Filters	
← Bank Guarante	ee/Stand By LC	Settlement			Bank Guarantee Reference Number	
GOODCARE PLC ***044					Claim Number	
Related Party		→			Claim Date From Eb Claim Date To Jul 31, 2022	6
3 Record(s)				\	Filter Guarantee	8
Filter		٥				
Claim Number 💲	Guarantee Number 💲	Applicant Name 🗘	Claim Date 💲	Claim Amount 🗘 🚽	Undi Cancel Clear	
1	PK2SBLI221100001	GOODCARE PLC	Jul 19, 2022	GBP 5,000.00		
1	PK2GLIR221103002	GOODCARE PLC	Jul 19, 2022	GBP 5,000.00		
	PK2GLIR221103501	NATIONAL FREIGHT CORP	Jul 19, 2022	GBP 5,000.00		

Field Description

Field Name	Description
Bank Guarantee Reference Number	The bank guarantee reference number of the guarantee against which the user has lodged the claim.
Applicant Name	The name of the applicant.
Claim Number	The claim number of the lodged guarantee claim.
Claim Date Range - From To	The start and end date of the claim.
Transaction Type	The transaction type of transaction.

7.Enter the filter criteria and click Apply. The search result appears based on search criteria. OR Click Cancel to cancel the search.

OR

Click **Reset** to clear the search criteria.

32.2 Bank Guarantee Islamic Settlement - Settlement Details

To settle a Bank Guarantee Claim:

1.On Click of <u>Claim</u> link user is navigated to **Bank Guarantee Settlement – Settlement Details** tab.



- A factor and the second of				
≡ III futura bank		Search	Q Q Welcome, Obdx	checker 🗸
Bank Guarantee Islamic GOODCARE PLC ***044	Settlement		View Bank Guarantee Deta	lls
Guarantee Reference Number PK2GUIS211448501	Claim Number 2	Undertaking Amount GBP 950,000.00	Claim Amount GBP 250,000.00	
⊗ Settlement Details	Pay with collateral View Collateral Details		Limits Party ID GOODCARE PLC	
⊘ Forex Deals ⊘ Charges	Settlement Account		Line Limit 001044_1	
© Attachments		o process and initiate a finance, based on the est does not guarantee of finance getting	L000.08 Avatable Limit Utilized Sanctioned GBP GBP 152,091.65 9999999999 View Limit Details	

Bank Guarantee Islamic Settlement - Settlement Details

Field Name	Description
Guarantee ReferenceThe bank guarantee reference number of the guaranteeNumberwhich the user has lodged the claim.	
Claim Number	The claim number of the lodged guarantee claim.
Undertaking Amount	The undertaking amount for the Outward Guarantee along with the currency.
Claim Amount	The claim amount of the bank guarantee along with the currency.
Settlement Details	



Pay with Collateral	The user can select this option to settle the claim using Collaterals
	Click the View Collateral Details link to view the collateral details.
Settlement Account	Option to select a Current and Savings Account or Finances account for settlement of guarantee claim.
	Note : The balance in CASA account should be equal or more than the equivalent amount of claim in claim's currency, which is being settled, in case of single claim being liquidated.
Apply for Finances	The user can select this option to apply for finances directly from the page. Bank would be informed that the corporate user is looking for a loan.

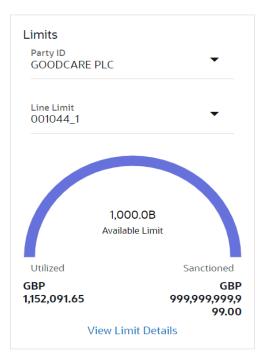
- 2. Select this **Pay With Collaterals** option to settle the collection using collaterals.
 - a. Click the View Collateral Details link. The Collateral Details overlay screen appears.
- 3. Select the **Settlement Account** option, if he wishes to use it for settlement of claim.
 - b. From the **Settlement Account** list, select the account from which the transfer needs to be made for settlement of claim.
- 4. Select the Apply for Finances option to settle the collection using loan account.
- 5. Click <u>View Bank Guarantee Details</u> to view the outward guarantee details. The View Outward Guarantee screen appears.
- 6. From the Limits list, select the appropriate limit.

OR Click **the View Limit Details** link to open the Facility Summary screen. OR

Click **Reset** to reset the limit details. The Reset popup appears.



Limits



Field Description

Field Name	Description
Party ID	The party Id of the LC product.
Line Limit	Indicates the available limits for Accountee under the selected Line.
	Indicates the available limits for Accountee under the selected Lir

- a. From the Party ID list, select the appropriate party Id.
- b. From the **Line Limit** list, select the appropriate limit. The bottom graph appears.

32.3 Forex Deals

This tab allows the user to link forex deals. This tab allows the corporate user to provide a Deal Reference Number and the FX rate on the screen, when they do not have any pre-booked deal to be used or an existing deal. The user can pass these details to the bank.

Bill settlement using deal is available to maker and approver users in maker activity log and pending approval details section to re-initiate and approve the transactions respectively.



Link Forex Deals

🕽 futura bank			Search		Q (1863)	OC	Welcome, Obdx checker Last login 11/30/22, 8:51 PM
Bank Guarantee Islamic Set	ttlement					View	Bank Guarantee Details
GOODCARE PLC ***044 Guarantee Reference Number	Claim Number		ndertaking Amount			Claim	Amount
PK1GUIR21125B77Q	1		JR 10,000.00				D,000.00
Settlement Details	Forex Deals						
⊘ Forex Deals	Deal Reference Number		I	Exchange Rate			
⊘ Charges							
⊘ Attachments	Pre Booked Forex Deals			Search			Q,
	Total Undertaking Amount						EUR 10,000.00
	Forex Reference Number	Expiry \$	Exchange ≎ Rate	Sell Amount \$	Buy Amount	٥	Linked Amount 🗘
	PK2FXF120076A006	9/30/21	1.33	USD 148,960.00	GBP 112,000.00)	
	PK2EXF1200764508	7/16/21	1.33	USD 2,660.00	GBP 2,000.00		
	PK2FXF1200767507	7/16/21	1.33	USD 2,660.00	GBP 2,000.00		
	PK2FXF1200766008	7/16/21	1.33	USD 101,080.00	GBP 76,000.00	1	
	Total Selected Deals						Total Linked Amount USD 0.00
	Next Cancel B	ack					

Field Name	Description
Deal reference Number	The deal reference number of the forex deal to be entered, when pre-booked deal is not available or the user do not want to use an existing deal.
Exchange Rate	The exchange rate for the forex deal.
Total Undertaking Amount	Displays the total undertaking amount.
Forex Reference Number	The deal reference number of the forex deal.
Expiry Date	The expiry date of the forex deal.



Field Name	Description
Exchange Rate	The exchange rate for the forex deal.
Sell Amount	The selling amount of the deal.
Buy Amount	The buying amount of the deal.
Linked Amount	The amount to be linked in the forex deal.
Total Selected Deals	Displays the total selected deals.
Total Linked Amount	Displays the total Linked Amount.

- 7. In the **Deal Reference Number** field, enter the deal reference number.
- 8. In the **Exchange Rate** field, enter the exchange rate.
- 9. Enter the Forex Reference Number in the search field and click ^Q. The searched Deal Reference Number record details appear. OR

Click the check box to select the required searched Deal Reference Number record.

- 10. In the Linked Amount field, enter the linked amount.
- 11. Click **Next** to save the details entered and proceeds to next level of details. OR

Click $\ensuremath{\textbf{Cancel}}$ to cancel the transaction, The Dashboard appears. OR

Click **Back** to go back to previous screen.

32.4 Charges and Taxes tab

This tab captures the charges and taxes for the bank guarantee claim settlement application process.

The user can select the account number from the demand deposit and corporate deposits account list that displays the account number along with the account name, account currency and account branch.



Charges and Taxes tab

Bank Guarantee Islamic Set	tlement		View Bank Guarantee Detail:
GOODCARE PLC [***044			View Bank Guarantee Detail:
Guarantee Reference Number PK2GUIR21125A162	Claim Number 1	Undertaking Amount GBP 1,000.00	Claim Amount GBP 1,000.00
Settlement Details	Charges, Commissions & Taxes		
SForex Deals	Charges		
⊘ Charges	Account No	Description of Charges	Amount
⊘ Attachments	xxxxxxxxxxx0017	LC Charges receivables	GBP 50.00
	Balance : GBP 1,000,000,001,009,187,200.00 Total Charges)	GBP 50.00
	Taxes		
	Account No	Description of Taxes	Amount
	xxxxxxxxxx0017 Balance : GBP 1,000,000,001,009,187,200.00	LCTAX	GBP 80.00
	xxxxxxxxxxx0017 Balance : GBP 1,000,000,001,009,187,200.00	LCTAX1	GBP 4.00
	xxxxxxxxxxx0017	- LCTAX2	GBP 0.14
	Polooco CRD 1000 000 001 000197 200 00 Total Taxes		GBP 84.14
	Commissions		
	Account No De	scription of Commissions	Amount
	No data to display.		
	Next Cancel Back		

Field Name	Description
Charges	
Account No	The account which will be charged for the specific charge.
Balance	The balance in the account which will be charged.
Description of Charges	The description of the charges.
Amount	The amount that is maintained under the charge.



Field Name	Description
Total Charges	Displays the total charge that will be levied in the transaction.
Taxes	
Account No.	The account to be earmarked for taking the Taxes.
Description of Taxes	Displays the description charges applicable.
Amount	Displays the amount of taxes.
Total Taxes	Displays the total tax amount.

12. In the Charges& Taxes section, select the appropriate account, from the Account No. list

 Click Next to save the entered details and proceed to the next level. OR Click the Attachments tab. OR

Click **Back** to go back to previous screen. OR Click **Cancel** to cancel the transaction. The **Dashboard** appears

Note: If there is a Relationship pricing maintained for the customer, the same would be reflected in the charges instead of the standard pricing.

32.5 Attachments tab

The user can attach documents to the settlement in this tab.

To Attach Documents:



Attachments tab

				ATM	& Branch Locator	English 🔻
🗏 🕼 futura bank		Search	Q (1	865 OC	Welcome, Obdx Last login 11/30/22, 8:	
Bank Guarantee Islamic Set GOODCARE PLC ***044	tlement			View	/ Bank Guarantee De	tails
Guarantee Reference Number PK2GUIR21125A162	Claim Number 1	Undertaking Amount GBP 1,000.00			Amount 1,000.00	
Settlement Details	Attachments					
Service Porex Deals						
Charges	Drag and Drop Select or drop files here.					
	GuaranteeClaim.txt GUARANT Upload Delete All Kindly go through all the Standard I accept the Terms & Conditions		Add Remarks		îî	
	Submit Cancel Back					-
	Copyright © 2006, 2020, Oracle and/or its aff	illates. All rights reserved. SecurityInformation Terms	and Conditions			\sim

Field Description

Field Name	Description
Drag and Drop	Click to browse and select the file to be uploaded or drag and drop the file to be uploaded.
Document Name	Displays the name of the attached documents.
	Displays the link to download the attached document.
Document Category	Displays the category of the document uploaded.
Document Type	Displays the type of the document uploaded.
Add Remarks	Displays the notes added, if any, for attaching the document.
	Click the icon to remove the attached document-

14. Click **Drag and Drop** to browse and select the required document present on your computer. The **Attach Document** popup window appears.

15. Select the required document present on your computer to upload.



16. Click **Upload** to upload document. The Attach Documents tab appears along with list of attached documents.

OR

Click i to remove the attached document.

OR

Click **Delete All** to delete all the attachments.

- 17. Select the Kindly Go through all the Standard Instructions, check box.
- 18. Click the <u>Kindly Go through all the Standard Instructions</u> link to view the customer instructions maintained by bank from back office.
- 19. Read the **I accept the Terms and Conditions** by clicking on the hyperlink and click on check box to accept the Terms and Conditions.
- 20. Click **Preview** to have a preview of draft.
- 21. Click Submit.

OR

Click \mbox{Cancel} to cancel the transaction, The $\mbox{Dashboard}$ appears. OR

Click **Back** to go back to previous screen.

22. The review screen appears. Verify the details, and click **Confirm**. OR

Click \mbox{Cancel} to cancel the transaction. The $\mbox{Dashboard}$ appears. OR

Click Back to go back to previous screen.

23. The success message claim settlement appears. Click OK to complete the transaction.



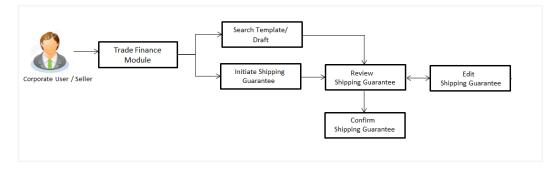
33. Initiate Islamic Shipping Guarantee

Using this option, you can initiate a shipment guarantee in the application.

Pre-Requisites

• User must have a valid corporate party Id and login credentials in place

Workflow



How to reach here:

Dashboard > Toggle menu > Trade Finance > Shipping Guarantee > Initiate Shipping Guarantee - Islamic > Initiate Islamic Shipping Guarantee

33.1 Search Islamic Shipping Guarantee template

User can save shipping guarantee application as a Template so that same can be used for creation of similar kind of shipping guarantees, if required in future. User can search the saved shipping guarantee template using Template Name.

Note: Shipping Guarantee Application saved as Template can be re used any number of times for Shipping Guarantee Initiation.

To search the Islamic shipping guarantee template:

- 1. In the **Search** field, enter the template name.
- 2. Click $^{\bigcirc}$. The saved Collection a templates appears based on search criteria.



= futura bank Search		Q			Φ	Welcome, OBDX maker 🗸 Last login 23 Feb 12:22 PM
Initiate Islamic Shi GOODCARE PLC *						
Templates Drafts					Initiate	Shipping Guarantee
Templates					Search	Q 📰 🗄
Sharik1 Updated on : 11 Feb 2022	Public	Conventional_3 Updated on : 11 Feb 2022				
Beneficiary Name Sony	product SGLI	Beneficiary Name Sony	product SGLI			
Amount GBP1.00	Created By Trade maker	Amount GBP1.00	Created By Trade maker			
Page 1 of 1	(1-2 of 2 items) IC 4	1 → ×				
	Copyright © 2006, 20	20, Oracle and/or its affiliate	es. All rights reserved. Secu	rityInformation Terms and C	onditions	

Islamic Shipping Guarantee Template - Search Result

Field Description

Field Name	Description
Search Result	
Template Name	The name using which template is stored and can be used to initiate a shipping guarantee application.
Updated On	The last updated date of the template.
Beneficiary Name	The beneficiary name against whom shipping guarantee is to be created.
Product	The Islamic shipping guarantee product.
Amount	The Islamic shipping guarantee amount.
Created by	The name of the maker who created the template.
Access Type	The type of access granted to template whether it is public or private.
0. Olisik C anasit	

3. Click **Cancel** to cancel the transaction. OR

Click or to view the initiate Islamic Shipping Guarantee template as Summarized or Tabular view.



33.2 Search Islamic Shipping Guarantee Drafts

User can save Islamic shipping guarantee application as a Draft so that it can be used if required in future. User can search the saved shipping guarantee draft using Draft Name.

Note: Islamic Shipping Guarantee Application saved as Draft can be re used any number of times for Shipping Guarantee Initiation.

To search the Islamic shipping guarantee draft:

- 1. In the **Search** field, enter the Islamic draft name.
- 2. Click \bigcirc . The saved Islamic shipping guarantee drafts appears based on search criteria.

Islamic Shipping Guarantee Draft - Search Result

Initiate Shipping Guarantee GOODCARE PLC ***044					
				Initiate Shipping G	Suarantee
Drafts Drafts			Search		III I=
New In Updated on : 2/11/22	Das Updated on : 8/9/22	Û	Aa Updated on : 8/9/22	Û	
Beneficiary Name Product Sony SGLC	Beneficiary Name Product Autoshipnew SGLA		Beneficiary Name Pro Autoshipnew SGI	duct _A	
Amount Created By GBP 9/900.00 Obdx checker	Amount Created I GBP 11.00 Obdx ch			ated By dx checker	
As Updated on : 8/9/22	Sds Updated on : 2/10/22	Û	Draft_353 Updated on : 2/11/22	Û	
Beneficiary Name Product Rotterdam SGLC	Beneficiary Name Product Sony SGLC		Beneficiary Name Pro Cc SG	aduct LC	
Amount Created By GBP 3,333.00 Obdx checker	Amount Created GBP 9,900,00 Obdx ch		Amount Cre GBP 9,900.00 Ob	eated By dx checker	
Page 1 of 1 (1-6 of 6 items) < ∢ [1) • >I				

Field Name	Description
Search Result	
Draft Name	The name of the shipping guarantee application saved as draft.
Updated On	The date on which the draft was last updated.
Beneficiary Name	The beneficiary name against whom shipping guarantee is to be created.
Product	The Islamic shipping guarantee product.



Field Name	Description
Amount	The Islamic shipping guarantee amount.
Created by	The name of the maker who created the template.
Access Type	The type of access granted to template whether it is public or private.
Template Name	The name using which template is stored and can be used to initiate a shipping guarantee application.

- 3. Click **Cancel** to cancel the transaction.
 - OR

Click or to view the initiate Islamic Shipping Guarantee draft template as Summarized or Tabular view.

33.3 Initiate an Islamic Shipping Guarantee

Using this option, you can initiate an Islamic shipping guarantee in the application. To initiate an Islamic shipping guarantee in the application, you must enter details such as, Shipping Guarantee Details, Shipment Details, Linkages, Instructions, and Attachments etc.

To initiate an Islamic shipping guarantee:

1. Click Initiate Shipping Guarantee on Initiate Islamic Shipping Guarantee screen.



😑 🌹 Futura Bank	Q What would you like to do today?	Ĉ₿ oc
↑ Initiate Islamic Shi GOODCARE PLC ***044	ipping Guarantee	
Shipping Guarantee Details	Shipping Guarantee Details	View Limits
 Goods and Shipment Details Linkages 	○ LC	
Charges, Commissions and Taxes	Applicant Name GOODCARE PLC	
Instructions and Attachments	Address 12 King Street 1ane no 4 1an	
	Date of Explry 2/3/2025	
	Shipping Guarantee Amount	
	GBP - GBP 1,000.00	
	Customer Reference Number	1
	Next Save As Draft Cancel	Hey, I am here to help if you need it!

Initiate Islamic Shipping Guarantee - Shipping Guarantee Details

Field Description

Field Name	Description
Issue Under	 Indicates whether the shipping is initiated under LC or Collection. The options are: LC Collection
Lookup LC Reference No.	Indicates option to select the LC reference number. This field appears if you select LC option in the Issue Under filed.

Advanced Lookup

Below fields appear if you click Advanced lookup link.



Field Name	Description
------------	-------------

Applicant Name The name of the applicant.

Beneficiary The beneficiary name. Name

Status The Status of the LC.

LC Amount The LC amount range. Range From -To

Advanced Lookup Search results

Below fields appear if you click **Advanced lookup** link.

LC Number	The searched LC reference number.		
Beneficiary Name	The name of the beneficiary.		
Issue Date	The issue date of LC.		
Date of Expiry	The start date range and end date the LC gets expired.		
LC Status	The status of the LC.		
LC Amount	Indicates the amount for the Letter of Credit along with the currency under which the LC is issued.		
Outstanding Amount	This field specifies any outstanding amount available along with the currency.		
Applicant Details	5		
Below applicant re	elated fields appear if you select Collection option in the Issue Under filed.		
Applicant Name	The name of applying party.		
Address	The address of applying party.		
Country	The country of applying party.		
Date of Application	Application date when Bill has to be initiated.		
Beneficiary Deta	ils		



Field Name	Description
Beneficiary Type	Indicates beneficiary party type. The options are: • Existing • New
Beneficiary Name	The name of beneficiary party.
Address	The address of beneficiary party.
	This field is enabled only if the New option is selected in the Beneficiary Type field.
Country	The country of beneficiary party.
	This field is enabled only if the New option is selected in the Beneficiary Type field.
Product Details	
Select Product	The product type as coming from Host.
Date of Expiry	The expiry date of the guarantee.
	The expiry date must be later than the application date.
Shipping Guarantee Amount	The shipping guarantee amount along with the currency.
Customer Reference Number	The customer reference number.
Limits	Indicates the available limits for applicant under the selected Line.
	The limit details are also represented in a graphical manner with available, sanctioned and utilized limit details for the users.
View Limit Details	Click the link to open the Facility Summary screen.

2. Select the appropriate option from **Issue Under** field.

a.If you select LC;

- i. From the Loop Up Reference No. field, select the appropriate LC reference number.
- ii. Click View. The summary of LC appears.
 OR
 Click the <u>Advanced Lookup</u> link. The Advanced Lookup overlay screen appears.



iii. Click **Verify** to verify the LC. OR

Click **Reset** to cancel the entered LC reference number.

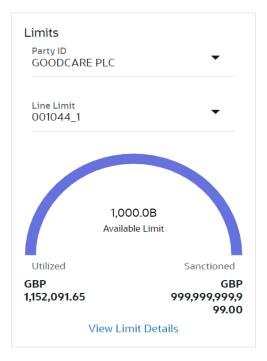
- b. If you select **Collection**,
 - i. From the **Applicant Name** list, select the appropriate applicant. The Applicant details appear
- 3. From the Limits list, select the appropriate limit.
 - OR

Click the View Limit Details link to open the Facility Summary screen.

OR

Click **Reset** to reset the limit details. The Reset popup appears.

Limits



Field Name	Description
Party ID	The party Id of the LC product.
Line Limit	Indicates the available limits for Accountee under the selected Line.

- a. From the **Party ID** list, select the appropriate party Id.
- b. From the **Line Limit** list, select the appropriate limit. The bottom graph appears.
- 4. In the **Beneficiary Details** field, select the appropriate option.
 - a. If you select Existing option:



- i. From the Beneficiary Name, select the appropriate option.
- b. If you enable New option:
 - i. In the **Beneficiary Name** list, enter the name of the LC beneficiary.
 - ii. In the **Address** field in the Beneficiary section, enter the address of the LC beneficiary.
 - iii. From the **Country** list in the Beneficiary section, select the appropriate country.
- 5. From the **Product** list, select the appropriate option.
- 6. In the **Date of Expiry** field, select the expiry date of the shipping guarantee.
- 7. From the **Currency** list, select the appropriate currency for the guarantee.
- 8. In the **Amount** field, enter the amount for the guarantee.

9. Click Next or click the Shipment Details tab. The Shipment Details tab appears in the Initiate Islamic Shipping Guarantee screen. OR
Click Initiate Shipping Guarantee. The transaction is saved and the Initiate Islamic Shipping Guarantee – Verify screen appears. OR
Click Save As system allows transaction details to be saved as a draft. (For more details, refer Save As Draft section.)
OR
Click Back to go back to previous screen.
OR
Click Cancel to cancel the transaction, The Dashboard appears.

33.3.1 Initiate Islamic Shipping Guarantee - Goods and Shipment Details tab

This tab includes the shipment details of the Islamic Guarantee application.



			Viewer V ATM & Branch Locator English V
≡ Ipfutura bank search	Q		Last login 28 Feb 1222 PM
Initiate Islamic Shipping Guarantee GOODCARE PLC ***044			
Shipping Guarantee Details	Shipment Date 05 May 2021		Limits Party ID:GOODCARE PLC Initio01044_1 Reset
Goods and Shipment Details Linkages	Transportation Mode		
Charges.commission and Taxes Instructions and Attachments	Rail Port of loading/ Airport of Departure		USD0.01B Available Limit
	Mumbai Port of discharge/ Airport of Destination London		Utilized Sanctioned GBP5,842,644.08 GBP999,999,999,999,00 View Limit Details
	Carrier name kgv		
	Cargo Arrival Details k		
	Bill of lading		
	Shipment Marks k		
	Shipment Agent Name John Smith		
			antity Cost/Unit Gross Amount
	GOOD12 V	ABLE FAN 10	2) 120 1200 ÎÎ
	+ Add Goods Shipment Guarantee Detail sdfds		
	Next Save As Draft Cancel	Back	
Copyright © 2006, 2020	, Oracle and/or its affiliates. All rights reserved. [SecurityInformation]Terms and Condit	lons

Initiate Islamic Shipping Guarantee – Goods and Shipment Details tab

Field Name	Description			
Shipment Date	The latest date for shipment loading goods on board/dispatch/taking in charge.			
	The Latest Date for Shipment should not be later than the Islamic Guarantee Expiry Date.			
	Note : It is mandatory to enter the values either in the Latest Shipment Date or Shipment Period field.			
Transportation Mode	Indicates which mode of transportation is to be used i.e. Air, Sea, Road, Rail, Multimodal etc.			



Port of Loading/ Airport of Departure	The place of dispatch or taking in charge of the goods or loading on board.
Port of Discharge/ Airport of Destination	The port of discharge.
Carrier Name	The carrier name that carries the shipment.
Carrier Arrival Details	The arrival details of the shipment.
Bill of Lading	The bill of lading of goods.
Shipment Marks	The shipment marks.
Shipment Agent Name	The name of the shipping agent.
Description of G	oods & Services
SR No	Serial Number.
Goods	The type of good being shipped has to be chosen.
Goods Description	The description about the goods.
Quantity	The number of units of the good covered under the Guarantee.
Cost/ Unit	The price per unit of the good covered under the Guarantee.
Gross Amount	The gross amount of goods.
Shipping Guarantee Details	The details of the shipment.

Field Name Description

10. In the **Shipment Date** field, enter the latest shipment date for loading goods on board/ dispatch/ taking in charge.

- 11. From the **Transportation Mode** select the appropriate option.
- 12. In the **Port of Loading/ Airport of Departure** field, enter the port of dispatch or taking in charge of the goods or loading on board.
- 13. In the Port of Discharge/ Airport of Destination field, enter the port of discharge of the goods.



- 14. In the **Carrier Name** field, enter the name of the shipping carrier.
- 15. In the **Carrier Arrival Details** field, enter the details of the shipping carrier arrival.
- 16. In the Bill of Lading field, enter the bill of lading details.
- 17. In the Shipment Marks field, enter the shipment marks.
- 18. In the Shipment Agent Name field, enter the name of the shipping agent.
- 19. In the Description of Goods & Services section,
 - a. From the **Goods** list, select the goods being shipped.
 - b. In the **Description of Goods** field, enter the description of the goods traded under the Guarantee.
 - c. In the **Quantity** field, enter the number of units of the goods traded under the Guarantee.
 - d. In the Cost/ Unit field, enter the price per unit of the goods traded under the Guarantee.
 - e. Click Add Goods to add new good if required.

OR

Click to remove the already added goods.

OR

Click $\ensuremath{\textbf{Continue}}$ to save the details entered and proceeds to next level of details. OR

Click the Instructions tab.

- 20. In the Shipping guarantee Details field, enter the details of shipping guarantee.
- 21. Click **Continue** to save the details entered and proceeds to next level of details. OR

Click the **Charges, Commissions and Taxes** tab. The **Charges, Commissions and Taxes** tab details appear in the Initiate Shipping Guarantee screen. OR

Click Save as Draft system allows transaction details to be saved as a template or draft.

(For more details, refer Save As Draft section.)

OR

Click **Back** to go back to previous screen.

OR

Click **Cancel** to cancel the transaction. The Dashboard appears.

33.3.2 Initiate Islamic Shipping Guarantee - Linkages tab

This tab allows the user to link a deposit account while initiating a transaction.



😑 🐚 Futura Bank	Q What would you like to do today?			Û 😁 🛛 oc
↑ Initiate Islamic Shipp GOODCARE PLC ***044	ing Guarantee			
			144000400	
Shipping Guarantee Details	Linkages			
Goods and Shipment Detail:	Cash Collateral Linkages			
⊘ Linkages	Currency GBP	Description Cash Collateral Amount		
⊘ Charges, Commissions & Ta:	Percent 45	Collateral Amount GBP 450.00		
$\ensuremath{\oslash}$ Instructions and Attachmen	Reset			
	Sr. No. Account Number	Contribution Amount for Collateral	Contribution Percentage	Exchange Rate
	1 xxxxxxxxxx3021	▼ GBP 225.00	50	1
	+ Add Account			
	Total Collateral Amount			GBP 0.00
	Select Deposits			
	Sr. Account Number No.	Amount	Amount in Transactional Currency	Maturity Date
	1 xxxxxxxxx •	GBP 10.00	10.00	4/20/23 🔟
	+ Add Account			
	Total			
Disclaimer: The total amount transactional currency may vary as per the rate applied during transaction by the				action by the bank.
	Next Save As Draft Cancel	Back		
	Copyright © 2006, 2023, Oracle and/or its affiliates. Al	rights reserved. SecurityInformation Ter	ms and Conditions	

Initiate Islamic Shipping Guarantee - Linkages tab

Field Description

 Field Name
 Description

 Cash Collateral Linkages

 Note:
 Multiple lines for Collateral details to be supported as multiple Collateral accounts can be used.

 Currency
 The contract currency of cash collateral as maintained at back office. The user can change the currency.

 Description
 The description of collateral linkage.

 Percent
 Percentage value is the total Cash Collateral Percentage maintained under the Shipping Guarantee.



Field Name	Description
Collateral Amount	Amount to be used as Collateral for shipping guarantee.
	The Collateral Amount gets calculated by the system, when the user enters the value in Percent field.
Sr. No.	The serial number of the schedule record.
Account Number	The accounts that are mapped to the user.
Contribution Amount for Collateral	The amount to be used from the selected account towards the collateral.
	The Contribution Amount for Collateral gets calculated by the system, when the user enters the value in Contribution Percentage field.
Contribution Percentage	Percentage of the total collateral to be taken from the selected account.
	Percentage of contribution gets calculated by the system, when the user enters the value in Contribution Amount for Collateral field.
Exchange Rate	If the selected account is in another currency from that of contract's currency the exchange rate between them is to be displayed.
Contribution amount in Account currency	The amount to be contributed from selected account in the account's currency.
Total Collateral Amount	The total collateral amount is the sum of all the Contribution Amount for Collateral.
Select Deposits	
Sr. No.	The serial number of the schedule record.
Account Number	The deposit account that is to be mapped to the transaction.
Amount	The amount that is to be linked for the transaction, and partial linkages to be supported.
Amount in Transactional Currency	The tentative equivalent amount in transactional currency.
Maturity Date	The maturity date of the deposit.
Total Deposit Amount	The total deposit amount.



- 22. In the Cash Collateral Linkages section, enter the value for Percent. The system fetches the value in Collateral Amount field. Click Reset if you want to change the value.
 - a. From the **Account Number** list, select the appropriate account that is to be mapped to the transaction.
 - b. In the Contribution Amount for Collateral field, enter the amount.
- 23. In the **Select Deposits** section, select the appropriate deposit account that is to be mapped to the transaction from the **Account Number** list.
- 24. In the Amount field, enter the amount that is to be linked for the transaction.
- 25. Click **Next** to save the entered details and proceed to the next level. OR

Click **Save As Draft**, system allows transaction details to be saved as a template or draft. (For more details, refer Save As Template or Save As Draft sections.)

OR

Click **Back** to go back to previous screen.

OR

Click **Cancel** to cancel the transaction. The **Dashboard** appears.



33.3.3 Initiate Islamic Shipping Guarantee	<u>e – Charges, Commissions and Taxes</u>
--	---

Initiate Shipping Guarantee GOODCARE PLC ***044				
Shipping Guarantee Details	Charges			
Goods and Shipment Details	Account No	Description of Charges		Amount
Linkages	xxxxxxxxxxxx0017			
O Charges,commission and Taxes	Balance	COURIER CHARGES FOR LC ISSUE		GBP 121.00
Instructions and Attachments	GBP 999,999,999,891,440,300.00			
	xxxxxxxxxxxxxxxxxxxxxxxxxxxxxxxxxxxxxx			500 50 00
	Balance GBP 999,999,999,891,440,300.00	LC Charges receivables		GBP 50.00
	xxxxxxxxxx0017			
	Balance GBP 999,999,999,891,440,300.00	SWIFT CHARGES FOR LC ISSUE		GBP 50.00
	Total Charges			GBP 221.00
	Taxes			
	Account No	Description of Taxes		Amount
	000000000000000000000000000000000000000	LCTAX		GBP 8.00
	xxxxxxxxxxxx1039	LCTAX1		G8P 4.00
	xxxxxxxxx1039	LCTAX2		GBP 2.50
	Total Taxes			GBP 14.50
	Commissions			
	Account No	Description of Commissions	Tax Amount	Percentage
	xxxxxxxxxx1039	Shipping Gurantee issuance Commission	GBP 50.00	1
	Total Commission		GBP 50.00	
	Note: Relationship Pricing is given for thi	s transaction.		
	Next Save As Draft Cancel	Back		

Field Name	Description
Charges	
Account No	The account number for levying Cancellation Charges / Advice Charges.
Description of Charges	Displays the reason of charges levied for Various Guarantee related processes.
Amount	Displays the amount charged for the various processes.
Total Charges	Displays the total charge amount.
Taxes	



Account NoThe account number for levying Cancellation Charges / Advice Charges.Description of TaxesDisplays the description of taxes applicable.AmountDisplays the amount of taxes.Total TaxesDisplays the total tax amount.CommissionThe account number for levying Cancellation Charges / Advice Charges.Account NoThe account number for levying Cancellation Charges / Advice Charges.Description of CommissionDisplays the description of commission applicable.PercentageDisplays the amount charged as commission.PercentageDisplays the percentage of Guarantee amount charged as commission.Total CommissionDisplays the total commission amount.	Field Name	Description
TaxesAmountDisplays the amount of taxes.AmountDisplays the total tax amount.Total TaxesDisplays the total tax amount.CommissionThe account number for levying Cancellation Charges / Advice Charges.Account NoThe account number for levying Cancellation Charges / Advice Charges.Description of CommissionDisplays the description of commission applicable.Tax AmountDisplays the amount charged as commission.PercentageDisplays the percentage of Guarantee amount charged as commission.TotalDisplays the total commission amount.	Account No	The account number for levying Cancellation Charges / Advice Charges.
Total TaxesDisplays the total tax amount.CommissionAccount NoThe account number for levying Cancellation Charges / Advice Charges.Description of CommissionDisplays the description of commission applicable.Tax AmountDisplays the amount charged as commission.PercentageDisplays the percentage of Guarantee amount charged as commission.TotalDisplays the total commission amount.	-	Displays the description of taxes applicable.
CommissionAccount NoThe account number for levying Cancellation Charges / Advice Charges.Description of CommissionDisplays the description of commission applicable.Tax AmountDisplays the amount charged as commission.PercentageDisplays the percentage of Guarantee amount charged as commission.TotalDisplays the total commission amount.	Amount	Displays the amount of taxes.
Account NoThe account number for levying Cancellation Charges / Advice Charges.Description of CommissionDisplays the description of commission applicable.Tax AmountDisplays the amount charged as commission.PercentageDisplays the percentage of Guarantee amount charged as commission.TotalDisplays the total commission amount.	Total Taxes	Displays the total tax amount.
Description of CommissionDisplays the description of commission applicable.Tax AmountDisplays the amount charged as commission.PercentageDisplays the percentage of Guarantee amount charged as commission.TotalDisplays the total commission amount.	Commission	
CommissionTax AmountDisplays the amount charged as commission.PercentageDisplays the percentage of Guarantee amount charged as commission.TotalDisplays the total commission amount.	Account No	The account number for levying Cancellation Charges / Advice Charges.
PercentageDisplays the percentage of Guarantee amount charged as commission.TotalDisplays the total commission amount.	•	Displays the description of commission applicable.
Total Displays the total commission amount.	Tax Amount	Displays the amount charged as commission.
	Percentage	Displays the percentage of Guarantee amount charged as commission.
		Displays the total commission amount.

- 26. From the **Account No** list, select the appropriate account number.
- 27. Click **Next** to save the details entered and proceeds to next level of details.

OR Click the **Instructions** tab. The **Instructions** tab details appear in the Initiate Shipping Guarantee screen. OR Click **Save as Draft** system allows transaction details to be saved as a template or draft.

(For more details, refer Save As Draft section.) OR Click **Back** to go back to previous screen.

OR

Click **Cancel** to cancel the transaction. The **Dashboard** appears.

Note: If there is a Relationship pricing maintained for the customer, the same would be reflected in the charges instead of the standard pricing.

33.3.4 Initiate Islamic Shipping Guarantee - Instructions tab

This tab includes the miscellaneous information such as Advising Bank, Instructions to the bank (not forming part of guarantee).



	Con Welcome: OBDX maker V Last biglin 23 Fee 0222 FM
Special Instructions ● Shipping Guarantee Details ● Linkages ● Charges.commission and Taxes ● Instructions and Attachments ● Instructions and Attachments	Add Remarks
Copyright © 2005, 2020, Oracle and/or its attiliates. All rights reserved. [Security/nformation] Terms a	d Conditions

Field Name	Description
Special Instructions	Any additional instructions that you want to give to the bank.
Drag and Drop	Click to browse and select the file to be uploaded or drag and drop the file to be uploaded.
Document Name	Displays the name of the attached documents.
	Displays the link to download the attached document.
Document Category	Displays the category of the document uploaded.
Document Type	Displays the type of the document uploaded.
Remarks	Displays the notes added, if any, for attaching the document.
	Click the icon to remove the attached document-



Field Name	Description
Save as	Options to save the transaction as template.
Template	The options are:
	• Yes
	• No
Access Type	Indicates the type of access for the template.
	The options are:
	Public
	Private
	This field is enabled if the Yes option is selected in Save as Template.
Template Name	The name using which template is stored and can be used in future.
28. In the Specia the bank.	al Instructions field, enter the additional instructions that you want to give to
29. Select the Ki	ndly Go through all the Standard Instructions, check box.
	dly Go through all the Standard Instructions link to view the customer naintained by bank from back office.
computer.	nd Drop Files to browse and select the required document present on your Document popup window appears.
	quired document present on your computer to upload.
33. Click Upload	to upload document. The Attach Documents tab appears along with list of
attached doc	uments.
••••	All to delete all the attachments.
a. In the Sa template.	we as Template field, select Yes, if you want to save the transaction as
b. If you sel	ect Yes ,
i. In the	Access Type field, select the appropriate option.
ii. In the 1	Femplate Name field, enter the name of the template.
34. Select the Conditior	e I accept Terms and Conditions check box to accept the Terms and his.
35. Click Submit appears. OR	. The transaction is saved and the Initiate Shipping Guarantee – Verify scree
Click Save as	 s Draftto save the transaction details as a template or draft. (For more details s Draft section.)
	o go back to previous screen.
	to cancel the transaction, The Dashboard appears.

Click **Cancel** to cancel the transaction, The Dashboard appears.



36. The review screen appears. It displays all the 4 sections with their respective fields namely Shipping Guarantee Details, Shipment Details, Documents, Instructions, and Attachments with an option to edit them individually.

Verify the details, and click Confirm. OR Click **Back** to go back to previous screen. OR Click **Cancel** to cancel the transaction. The Dashboard appears.

37. The success message initiation of guarantee creation appears along with the reference number. Click **OK** to complete the transaction.

33.4 Save As Template

User can save the application as a Template so that it can be used for creation of similar shipping guarantees, if required in future. The application allows the template access as public or private if saved as template.

- Public: A template marked as 'Public are visible to all the users mapped to the Party ID of the user who created the template. All users mapped to the party will only be able to view and use whereas they will not be able to edit or delete template. Only the creator of the template is allowed to edit or delete the template.
- Private: A template marked as 'Private' is available to only the creator of the template. Only creator of the template can use the template while initiating shipping guarantee and modify or delete such templates.

User can search the saved shipping guarantee template by template name in search tab. The LC applications earlier saved as template can also be saved as draft while initiating a shipping guarantee.

Note: User cannot save application with attached document as Template.

To save Shipping Guarantee application as template:

- 1. Enter the required details in application.
- 2. Click Save As, and then select Template option.

Save as Template

Save As Template	\times
The details filled will be saved as a template which can be accessed from Templ Template Type	ates tab.
O Public Private	
Template Name	
Samd11	
Save Cancel	



Field Description

Indicates the type of access for the template. The options are:
 Public: A template marked as 'Public' is visible to all the users mapped to the Party ID for which the user has created the template. All such users will only be able to view and use this template, however they will not be able to edit or delete the template. Only the creator of the template is allowed to edit or delete the template.
• Private: A template marked as 'Private' is available to only the creator of the template. Only creator of the template can use it while initiating Shipping Guarantee and modify or delete such template.
Name of the template to be saved.

- 3. From the **Template Type** list, select the appropriate option.
- 4. In the Template Name field, enter the desired name for the template.
- Click Save to save the template. The transaction details are saved as a template which can be access from the Template tab. OR

Click **Cancel** to cancel the transaction. The **Dashboard** appears.

33.5 Save As Draft

User can save Shipping Guarantee application as a Draft so that it can be used if required in future. It can be re used only one time for Shipping Guarantee Application initiation. User can search the saved Shipping Guarantee draft using the draft name in search box. The saved drafts can be accessed from the Draft tab. The Shipping Guarantee applications, which were saved as draft can also be saved as template after adding all other necessary fields.

Note: User cannot save application with attached document as Draft.

To save Shipping Guarantee application as draft:

- 1. Enter the required details in Shipping Guarantee application.
- 2. Click Save As and then select Draft option.



Save as Draft

· / / / / / / / / / / / / / / / / / / /	10.
Save As Draft	×
The details filled will be saved as a draft which can be acc Draft Name	essed from Drafts tab.
SAM434	
Save Cancel	

Field Description

Field Name	Description
Draft Name	Name of the draft.
3. In the Draft N	lame field, enter the desired name for the draft.

 Click Save to save the draft. The transaction details are saved as a draft which can be accessed from the Draft tab. OR Click Cancel to cancel the transaction. The Dashboard appears.

Note: When shipping Guarantee is linked with LC it cannot be saved as Draft, when it is not linked with LC, then it can be saved either as a draft or as a template.

Home



34. View Islamic Shipping Guarantee

Using this option, you can view existing Islamic shipping guarantees in the application.

A guarantee from a lending institution ensures that the liabilities of a debtor will be met. In other words, if the applicant fails to fulfil a commitment, the lending institution will cover it. A Bank Guarantee enables user to show more credibility while doing business.

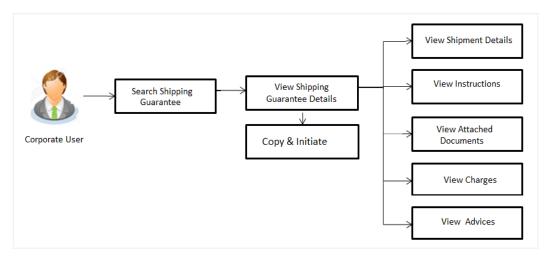
Guarantees can be initiated in the system using the Initiate Islamic Shipping Guarantee option. This option allows you to search for guarantees based on a certain search criterion. It allows you to view a list of guarantees for the selected customer. Details of an individual guarantee can be viewed and Exported in various formats.

Note: This transaction is also available in mobile application.

Pre-Requisites

- User must have a valid corporate party Id and login credentials in place
- At least a single shipping guarantee should exist for the party ID and party must having view rights for it

Workflow



How to reach here:

Dashboard > Toggle menu > Trade Finance > Shipping Guarantee > View Shipping Guarantee – Islamic > View Islamic Shipping Guarantee

To view Islamic Shipping guarantee:

- 1. The View Islamic Shipping Islamic Guarantee screen appears.
- 2. Click \checkmark to filter based on the filter criteria. The **Filter** overlay screen appears.



Filter × = lightura bank search Beneficiary Name View Islamic Shipping Guarantee GOODCARE PLC | ***044 Shipping Guarantee Status List of Recently Issued Shipping Guarantees All arantee Amount Range No records found for the given search input Displayed Local currency amount is indica All From Expiry Date 22 Feb 2022 05 May 2021 LC Linkage 🔿 Yes 🛛 💿 No Apply Cancel Clear

View Islamic Shipping Guarantee - Search

Field Description

Field Name	Description						
Beneficiary Name	The name of the beneficiary of the Islamic shipping guarantee.						
Shipping Guarantee Status	The status of the Islamic shipping guarantee. The options are: All Active Hold Cancelled Closed Reversed						
Currency	The currency of the guarantee.						
Shipping Guarantee Amount From -To	The Islamic shipping guarantee currency and amount range.						
Expiry Date	The expiry date of the guarantee.						
LC Linkage	The LC is linked to guarantee or not.						
3. Enter the filter c	riteria.						

 4. Click Search. The View Islamic Shipping Guarantee screen appears with the search results. OR Click Cancel to cancel the transaction.



OR

Click **Clear** to clear the filter criteria.

View Islamic Shipping Guarantee – Search Result

***044			Guarant									
196.0			111	714 →				10000		N Mars		100
							[Filters	₹ 0	lownload 🝷	Manage Col	umns
			⊗									
		0	Beneficiary Name	\$	Linked LC Number	Amount 🗘	Equivalent Amount	Expiry Date	٥	Status 🗘	Customer Reference Number	0
2 GC	DODCARE	PLC	PK2WALKIN	1		GBP 1,000.00	GBP 1,000.00	7/15/2	022	Active		
6 G(DODCARE	PLC	AJ CORP			GBP 1,000.00	GBP 1,000.00	12/29/	2022	Active		
	 ◇ Al Ni 2 Go 	 Applicant Name GOODCARE 	Applicant Name GOODCARE PLC	Applicant Applicant C Applicant Applicant C Applicant Applica				C Applicant Beneficiary Linked LC Amount Equivalent Amount C GBP 1,000.00 GBP 1,000.00	→ Image: Constraint of the second secon	→ ○ Applicant ○ Beneficiary ○ Linked LC ○ Amount ○ Expiry ○ 2 GOODCARE PLC PK2WALKIN1 GBP 1,000.00 GBP 1,000.00 7/15/2022	→ ▼ Filters ↓ Download ◆ Applicant ○ Beneficiary Name > Linked LC Amount Equivalent Amount Expiry OCCARE PLC PK2WALKIN1 GBP 1,000.00 GBP 1,000.00 7/15/2022 Kem	→ ▼ Filters

Field Name	Description
Shipping Guarantee Reference Number	The Shipping Guarantee number. Displays the link to view details of the Shipping Guarantee.
Applicant Name	The name of the applicant of the shipping guarantee.
Beneficiary Name	Displays the name of the beneficiary of the shipping guarantee.
Linked LC Number	Displays the LC number if the shipping guarantee is attached to it and LC is linked to guarantee.
Amount	Displays the amount of the shipping guarantee.
Equivalent Amount	Displays the amount of the shipping guarantee.
Status	Displays the status of the shipping guarantee.
Expiry Date	Displays the expiry date of the shipping guarantee.
Total Equivalent Outstanding Amount	Displays the total outstanding equivalent amount in local currency.



Note: If there is a Relationship pricing maintained for the customer, the same would be reflected in the charges instead of the standard pricing.

- Click on the desired record link in the Shipping Guarantee Reference Number column. The View Islamic Shipping Guarantee screen appears with the details of the selected shipping guarantee. By default, the Shipping Guarantee Details tab appears.
- 6. Click the **Download** icon to download the record in selected format like PDF or CSV formats, if required.
- 7. Click on the Manage Column icon to setup a column preferences by rearranging or removing columns.
- 8. Click Shipping Guarantee Details tab.

34.1 Shipping Guarantee Details

9. The View Islamic Shipping Guarantee - Shipping Details screen appears. OR

Click **back** to navigate back to previous screen.



= @	futura bank Search	Q			Viewer V ATM & Branch Locator Eng	alish ∨	
- "		~~~~~~~~~~~~~~~~~~~~~~~~~~~~~~~~~~~~~~~			Last login 23 Feb 03:07 PM		
	View Islamic Shipping Gua GOODCARE PLC ***044	rantee					
	Guarantee Reference No. PK2SGLC211253002	Product Shipping Guarantee	Guarantee Amount GBP200.00	Date of Expiry 04 Jun 2021			
		Shipping Guarance		0430112021			
	Shipping Details	Shipping Details					
	Attached Documents	Applicant Details		Beneficiary Details			
	Charges, Commissions & Taxes	Applicant Name GOODCARE PLC	Applicant Name Beneficiary Name GOODCARE PLC NATIONAL FREIGHT CORP				
	charges, commissions & raxes	Address 12 King Street		Address Country			
	Linkages	Country United Kingdom		United Kingdom			
	Advices	Date of Application 05 May 2021					
		Product Details		Shipping Guarantee Amount Details			
		Product Shipping Guarantee Date of Expiry O4 Jun 2021		Shipping Guarantee Amount GBP200.00			
		Goods & Shipment					
		Latest Date for Shipment O5 May 2021		Transportation Mode Air			
		Port of Loading fdfdd dfdfd		Port of Discharge fdfd			
		Carrier name fdf fdfd		Bill of lading			
		Shipment Marks dfd fgfgfg		Shipment Agent Name			
		Shipment Guarantee Detail		Cargo Arrival Details			
		Goods		fdf dfffdf			
		Goods	Description of Goods	Units	Price Per Unit		
		1 ROLLNGCHAIR	ROLLNGCHAIR				
		Instruction					
		Special Instructions					
		Standard Instructions Kindly go through all the Standard Inst	ructions Standard Instructions				
		Back					
		① Displayed Local currency amount	is indicative and actual amount	may differ.			
	c	opyright © 2006, 2020, Oracle and/or its affiliat	es. All rights reserved. Security	nformation Terms and Conditions			

View Islamic Shipping Guarantee – Shipping Guarantee Details

Field Name	Description
Guarantee Reference Number	Displays the shipping Guarantee number.
Product	Displays the shipping Guarantee product type coming from Host.
Amount	Displays the amount of the shipping guarantee.
Expiry Date	Displays the expiry date of the shipping guarantee.
Applicant Details	
Applicant Name	Displays the name of applying party.



Field Name	Description
Address	Displays the address of applying party.
Country	Displays the country of applying party.
Date of Application	Displays the application date when Bill has been initiated.
Beneficiary Detai	ls
Beneficiary Name	Displays the name of beneficiary party.
Address	Displays the address of beneficiary party.
Country	Displays the country of beneficiary party.
Product Details	
Product	Displays the product type as coming from Host.
Date of Expiry	Displays the expiry date of the shipping guarantee.
Shipping Guaran	tee Amount Details
Shipping Guarantee Amount	Displays the amount of the shipping guarantee.
Goods & Shipme	nt Details
This tab includes t	he shipment details of the Guarantee application.
Latest Date of Shipment	Displays the latest date of shipment.
Transportation Mode	Displays the transportation mode for the goods.
Port of Loading	Displays the place of dispatch or taking in charge of the goods or loading on board.
Port of Discharge	Displays the port of discharge.
Carrier Name	Displays the carrier name that carries the shipment.
Bill of Lading	Displays the bill of lading.



Field Name	Description
Shipment Marks	Displays the shipment marks.
Shipment Agent Name	Displays the name of the shipment agent.
Shipment Guarantee Details	Displays the details of the shipment Guarantee.
Cargo Arrival Details	Displays the details of the cargo arrival.
Goods	
Section displays the	e added goods for shipment.
SR No	Displays the serial number.
Goods	Displays the type of good being shipped.
Description of Goods	Displays the description about the goods.
Units	Displays the number of units of the good covered under the guarantee.
Price Per Unit	Displays the price per unit of the good covered under the guarantee.
Instructions	
This tab includes th	e bank instruction details of the Shipment Guarantee application.
Special Instructions	The special instructions for the bank users.
Standard Instructi	ons
Kindly Go through all the Standard Instructions	View the maintained standard terms and conditions by bank.

10. Click the <u>Standard Instructions</u> link to view the customer instructions maintained by bank from back office.



34.2 Attached Documents

You can see attached documents related to shipping guarantee here. You can also view the list of all documents uploaded by you.

11. Click **Attached Documents** tab to view the list of all documents uploaded or to attach document.

The Attached Documents details appear in the View Shipping Guarantee screen. OR

Click **Back**. The **View Shipping Guarantee** screen appears. OR Click **Cancel** to cancel the transaction.

34.2.1 View Attached Documents

View Shipping Guarantee – Attached Documents tab

				۲ ۲	Viewer 🗸	ATM/Branch	English \checkmark
🗏 🕼 futura bank				(Q 🚽 👳	Welcome, OBD> Last login 29 /	
View Islamic Shipping (GOODCARE PLC ***04							
Shipping Details							Document
Attached Documents	Sr No	Document Id	Document Category	Document Type	Ren	narks	
Charges, Commissions & Taxes	1 New	3.IPM_****19	IDPROOF	IDPROOF		ar card	Û
Linkages	Hile size sho	uld not be more than 5 MB. Sup	ported file types: .JPEG, .PNG, .DOC, .PDF,	.1X1, .2IP. Multiple files can be uploa	ided at a time.		
Advices							
	C	opyright © 2006, 2020, Oracle and	//or its affiliates. All rights reserved. Security	Information Terms and Conditions			

Field Description

Field Name	Description
Sr No	The serial number of the attached document records.
Document ID	Displays the unique identification number for the attached document. Displays the link to download the attached document.
Document Category	Displays the category of the document uploaded.
Document Type	Displays the type of the document uploaded.
Remarks	Displays the notes added, if any, for attaching the document.

 Click the required link in the **Document ID** column to download the attached document. OR Click **Back**.



The **View Shipping Guarantee** screen appears. OR Click **Cancel** to cancel the transaction.

Note: Attached documents section is not qualified with Oracle TFPM in this release.

34.3 Charges, Commissions and Taxes

This tab lists charges for the Shipping Guarantee.

- 13. Click **Charges, Commissions and Taxes** tab to view list of commissions and charges for the shipping guarantee.
- 14. The Charges detail appears in the View Shipping Guarantee screen.

OR Click **Back**. The **View Shipping Guarantee** screen appears. OR Click **Cancel** to cancel the transaction.

View Shipping Guarantee – Charges tab

E 🏟 futura bank		Search	٩ 4	Welcome, Obdx cheo Last login 9/3/22, 1:36 PM	:ker 🗸
View Shipping Guarantee GOODCARE PLC ***044					
Guarantee Reference No. PK2SGLA211390003	Product Shipping Guarantee	Guarantee Amount USD 5,000.00	Date of Expiry 6/18/21		
Shipping Details	Charges, Commissions & Taxes				
Attached Documents	Charges				
Charges, Commissions & Taxes	Account No Description of	Charges Amount Split A	mount Borne by You Split	Amount Borne by Other Party	
Linkages	No data to display.				
Advices					
	Taxes				
	Account No Descrip	tion of Taxes Value	Date Am	ount Equivalent Amount	
	XXXXXXXXXXXXXXXXXXXXXXXXXXXXXXXXXXXXXX	5/19/	21 GBP 36	6.50 GBP 366.50	
	Total Taxes		GBP 3	66.50	
	Commissions				
	Account No Description Commissio		Split Amount Borne by You	Split Amount Borne by Other Party	
	Total Commission	GBP 50.00			
	Back				

Field Name	Description
Charges	



Field Name	Description
Account No	Displays the account number for levying Cancellation Charges / Advice Charges.
Description of Charges	Displays the reason of charges levied for Various Guarantee related processes.
Amount	Displays the amount charged for the various processes.
Split Amount Borne by You	Displays the split charge amount which is to be paid by you.
Split Amount Borne by Other Party	Displays the split charge amount which is to be paid by other party.
Total Charges	Displays the total charged amount.
Taxes	
Account No	Displays the account number for taxes.
Description of Taxes	Displays the description of taxes applicable.
Value Date	Displays the value date of the taxes.
Amount	Displays the amount of taxes.
Equivalent Amount	Displays the equivalent tax amount.
Total Taxes	Displays the total tax amount.
Commission	
Account No	Displays the account number for commissions.
Description of Commissions	Displays the description of commission applicable.
Tax Amount	Displays the amount charged as commission.
Split Amount Borne by You	Displays the split commission amount which is to be paid by you.



Field Name	Description
Split Amount Borne by Other Party	Displays the split commission amount which is to be paid by other party.
Total Commission	Displays the total commission amount.

Note: If there is a Relationship pricing maintained for the customer, the same would be reflected in the charges instead of the standard pricing.

34.4 Linkages tab

This tab allows the user to link a deposit account while initiating a transaction.

- 15. Click Linkages tab to view the linkages for the shipping guarantee.
- 16. The Linkages detail appears in the View Islamic Shipping Guarantee screen. OR

Click **Back**. The **View Islamic Shipping Guarantee** screen appears. OR Click **Cancel** to cancel the transaction.



😑 🖣 Futura Bank	Q What would you like to o	do today?		Û 📷 oc
↑ View Islamic Shipping GOODCARE PLC ***044	Guarantee			
Guarantee Reference No. PK2SGLC21125APUL Active Date of Expiry 6/4/21	Linked to LC PK2ILUN21125B6FT	Product Shipping Guarantee	Guarantee Amou GBP 10,000.00	unt
Shipping Details Attached Documents Charges, Commissions & Taxes Linkages Advices	Linkages Total Linkage Amount GBP (Cash Collateral Linkages Currency GBP Percent 8	Description Cash Collateral Amount Collateral Amount GBP 800,00		
	Sr. No. No data to display.	Account Number	Contribution Amount for Collateral	Contribution Percentage
	Total Collateral Amount Currently, there are no depo Back	sits linked to this contract.		GBP 0.00
Ca	opyright © 2006, 2023, Oracle and/or it	is affiliates. All rights reserved.]SecurityInformation]Terr	ns and Conditions	

View Islamic Shipping Guarantee - Linkages tab

Field Description

Field Name Description

Total Linkage Amount Sum of all the linkage amount.

Cash Collateral Linkages

Note : Multiple lin accounts can be	nes for Collateral details to be supported as multiple Collateral used.
Currency	The contract currency of cash collateral as maintained at back office.
	The user can change the currency.
Description	The description of collateral linkage.
Percent	Percentage value is the total Cash Collateral Percentage maintained under the Shipping Guarantee.



Field Name	Description
Collateral Amount	The amount maintained as collateral against the Shipping Guarantee.
Account Number	The accounts that are mapped to the user.
Contribution Amount for Collateral	The amount to be used from the selected account towards the collateral.
Contribution Percentage	Percentage of the total collateral to be taken from the selected account.
Total Collateral Amount	The total collateral amount is the sum of all the Contribution Amount for Collateral.
Deposits	
Deposit Number	The deposit account that has to be mapped to the transaction.
Linked Amount	The amount that linked for the transaction, and partial linkages to be supported.
Linked Amount in Transactional Currency	The tentative equivalent amount in transactional currency.

34.5 Advices

This tab denotes all the Advices being exchanged. It allows the user to view and download the advices generated for the selected shipping guarantee.

17. Click **Advices** tab. The summary of all the Advices being exchanged.

OR Click **Back**. The **View Islamic Shipping Guarantee** screen appears. OR Click **Cancel** to cancel the transaction.



ATM/Branch Viewer \smallsetminus English 🗸 ≡ @futura bank Q, ⊠ Welcome, Acme Corporation Checker ∨ Last login 26 Feb 09:53 AM View Islamic Shipping Guarantee PREETHI5 | ***153 Product Date of Expiry Guarantee Reference No. Guarantee Amount PK2SGLT190818006 ACTIVE SGLT Shipping Guarantee GBP1,000.00 26 Apr 2019 Advices Shipping Details Date Message ID Description Event Description Action Attached Documents Booking LC or Guarantee Issue 3492060182476390 Cash Collateral Advices Download Charges, Commissions & Taxes Page 1 of 1 (1 of 1 items) K < 1 > × Linkages Advices Copyright © 2006, 2020, Oracle and/or its affiliates. All rights reserved. | Security Information | Terms and Conditions

View Islamic Shipping Guarantee - Advice Tab

Field Description

Field Name	Description
Message ID	Unique identification number for the message.
Date	Date of sending advice.
Description	The detail description of advice.
Event Description	Displays the description of the event.
Action	The action to be taken that is to download the advice details.

18. Click on the desired **Message ID** to view the respective advice details. The advice detail appears in popup window along with the event date and description.

 Click the **Download** link against the advice to download in selected format like PDF or CSV formats, if required.



34.5.1 Advice Details

9 futura bank					Q		Viewer 🗸 Welcome, Ar	ATM/Branch cme Corporation Last login 26 F	English I Checker v 66 09:53 AM
View Islamic Shipping Guarantee GOODCARE PLC ***044									
Guarantee Reference No.	Product	Guai	rantee Amount	Date of Expiry					
PK2SGLT190818006 ACTIVE	SGLT Shipping Gu	uarantee GBP	1,000.00	26 Apr 2019					
Shipping Details	Advices	View Advice							
Attached Documents	Message ID	Event Date Event	Booking LC or Guarantee Issue		Event Descri	ption	Actio	n	
Charges, Commissions & Taxes	349206018247	Description 6390	Cash Colla	iteral Advices	Booking LC Guarantee Is		Down	lload	
Advices	Page 1 of 1		к < 1 > н						
	Copyright © 2006, 203	20, Oracle and/or its at	filiates. All rights reserved. Security Inform	mation Terms and C	conditions				

Field Description

Field Name	Description		
Event Date	Displays the event date.		
Event Description	Displays the description of the event.		
Description	The details of the advice.		
a. Click X to close the window.			

20. Click Back.

The **View Shipping Guarantee** screen appears. OR

Click **Cancel** to cancel the transaction.

<u>Home</u>



35. Islamic Assign Proceeds

Using this option, user who is a beneficiary can assign the proceeds to assignee (third parties) which has to be received from the issuing or confirming bank.

The user can search an Islamic export LC against which he wants to assign the proceeds, he can verify the LC and view its summary of Islamic LC for reference. Post that he can provide the details of assignee such as name, address and account details and then add multiple assignees to a single Islamic Export LC with varying amount.

Once he submits the assignment, it proceeds to OBTFPM for entry in the contract.

The user can view the assignment done to the Islamic Export LC and have the facility to modify them until any bill has been booked/submitted. The user can also view and change the amount in the assignment details of all the bills under the Islamic export LC.

Pre-Requisites

- User must have a valid corporate party Id and login credentials in place
- At least a single Outward Guarantee should exist for the party ID and party must having view rights for it

How to reach here:

Dashboard > Toggle menu > Trade Finance > Letter Of Credit > Export Letter of Credit > Assign Proceeds – Islamic > Islamic Assign Proceeds

35.1 Search Assignment of Proceeds

User can search the list existing assignment using filter LC Number/Currency/ LC Amount From-To/Expiry Date From-To.

To search the assignment of proceeds:

1. Navigate to the Islamic Assign Proceeds screen.



Islamic Assign Proceeds

lamic Assign P	roceeds				
Related Party		→		2756.65	
28 Record(s)				ΥF	ilters 🕹 Download 👻 🋄 Manage Columns
Filter	8				
LC Number 🗘	Beneficiary Name 🗘	Issue Date 🗘	Date of Expiry ≎	LC Amount 🗘	Outstanding Amount 🗘 🛛 LC Status 🗘
PK2ELIR221104502	GOODCARE PLC	Apr 20, 2022	Jul 19, 2022	GBP 500,000.00	GBP 200,000.00 Active
PK2ELIR221104503	GOODCARE PLC	Apr 20, 2022	Jul 19, 2022	GBP 100,000.00	GBP 60,000.00 Active
PK2ELIR221105502	GOODCARE PLC	Apr 20, 2022	Jul 19, 2022	GBP 10,000.00	GBP 10,000.00 Active
PK2ELIR221105505	GOODCARE PLC	Apr 20, 2022	Jul 19, 2022	GBP 10,000.00	GBP 10,000.00 Active
PK2ELIR221105508	GOODCARE PLC	Apr 20, 2022	Jul 19, 2022	GBP 10,000.00	GBP 11,000.00 Active
PK2ELIR221105503	GOODCARE PLC	Apr 20, 2022	Jul 20, 2022	GBP 10,000.00	GBP 9,000.00 Active
PK2ELIR221105506	GOODCARE PLC	Apr 20, 2022	Jul 19, 2022	GBP 10,000.00	GBP 11,000.00 Active
PK2ELIR221105001	NATIONAL FREIGHT CORP	Apr 20, 2022	Jul 19, 2022	GBP 50,000.00	GBP 50,000.00 Active
PK2ELIR221104519	GOODCARE PLC	Apr 20, 2022	Jul 19, 2022	GBP 20,000.00	GBP 20,000.00 Active
000EIUN211250001	GOODCARE PLC	May 5, 2021	Aug 3, 2021	GBP 10,000.00	GBP 10,000.00 Active
PK2EIUN221105006	GOODCARE PLC	Mar 20, 2022	Apr 20, 2022	USD 10,000.00	USD 10,000.00 Active
PK2EIUN221105005	GOODCARE PLC	Apr 20, 2022	Sep 13, 2023	USD 10,000.00	USD 10,000.00 Active

Field Name	Description
Related Party	Select the specific party to filter the search result based on specific party.
Filter	Specify the LC Number/ Applicant Name/ Beneficiary Name/ LC Amount of assignment of proceeds.
Search Results	
LC Number	The LC reference number.
Beneficiary Name	The beneficiary name who assigns the proceeds to assignee.
Issue Date	The issue date of the LC.
Date of Expiry	The date on which LC gets expired.
LC Amount	The LC amount.
Outstanding Amount	This field specifies any outstanding amount available along with the currency.



Field Name	Description
LC Status	The status of LC.

- 2. From the **Related Parties** list, select the appropriate option.
- 3. In the Filter filed, enter the filter criteria, if required.

The screen appears with the search results.

- 4. Click the **Download** icon to download all or selected columns in the Export LC details list. You can download the list in PDF or CSV format.
- 5. Click on the Manage Column icon to setup a column preference by rearranging or removing columns.
- 6. Click on the desired <u>LC Number</u>. The Assign Proceeds details screen appears. Click ∇ to filter based on the filter criteria. The Filter overlay screen appears.

Filters

😑 🛢 Fu	itura Bank	Q What would you like to	do today?			Filters		×
→ Is	Iamic Assign Proc	eeds				LC Number		
	ODCARE PLC ***044					GBP •	LC Amount From 100	LC Amount To 1000
	Related Party		→			Expiry Date From Mar 1, 2022	Expiry Da Jul 31, 2	te To 1022
	28 Record(s)				V Filte	Apply Cancel	Reset	
	Filter	0						
	LC Number © Be	eneficiary Name 💲	Issue Date 💲	Date of Expiry 🗘	LC Amount 🗘			
	PK2ELIR221104502 G	OODCARE PLC	Apr 20, 2022	Jul 19, 2022	GBP 500,000.00			

Field Name	Description
Filters	
LC Number	The LC reference number.
Currency	The currency of the assignment of proceeds.
LC Amount Range From	- Select the currency and LC amount range.
Expiry Date From -To	The start date range and end date the LC gets expired.



7. Enter the filter criteria and click **Apply**. The search result appears based on search criteria. OR

Click **Cancel** to cancel the search. OR

Click Reset to clear the search criteria.

8. Click on the desired <u>LC Number</u>. The Assign Proceeds details screen appears.

Islamic Assign Proceeds

≡	阿 Futura Bank	Q What would you like to do today?	Û	ос
	CoodCare PLC 1994			
	Lookup LC Reference No PR2ELAN22110005A LC Number PR2E2110205A Product Name Export LC Usance Non Revolving LC Amount GBP 10,000.00 Outstanding Amount GBP 11,000.00	Applicant GOODCARE PLC Address 1.2 King Street lane not London Country United Kingdom		
	Assignee Name name	Assignee Amount GBP 100.00	∥面	
	Add Assignee Special Instructions		Нар	
	Submit Cancel Back			-

Field Name	Description
Lookup LC Reference Number	The Islamic LC reference number.
LC Overview	
LC Number	The searched Islamic LC reference number.
Product Name	The name of the Islamic LC product.
LC Amount	Indicates the amount for the Letter of Credit along with the currency under which the Islamic LC is issued.
Outstanding Amount	Indicates the outstanding Islamic LC amount.
Applicant	Displays the Islamic LC applicant name based on the selected LC reference number.
Address	Displays the Islamic LC applicant address.



Field Name	Description				
Country	Displays the country of the Islamic LC applicant.				
Assignee Details					
Assignee Name	The name of the assignee to whom the proceeds is to be assigned.				
Assignee Amount	The amount that needs to be proceeds to the assignee.				
Special Instructions	Specify the special instructions for the bank users.				
9. Click Add Assignee if you want to add more assignees.					
10. Click <i>k</i> to modify the assignee details. OR					
Click $\widehat{100}$ to delete the assignee details					
11. In the Special Instructions field, enter special instructions if any.					
12. Click Submit . OR					
Click Cancel to cancel the transaction. OR					

Click **Back** to navigate back to previous screen.

- 13. The Islamic Assign Proceeds Review screen appears. It displays all the sections with added assignee details. Verify the details and click Confirm.
 OR
 Click Cancel to cancel the transaction.
 OR
 Click Back to navigate back to previous screen.
- 14. The success message of assignment of proceeds submission appears. Click **Home** to go to the Trade Dashboard screen.

35.2 Add Assignee Details

The user can add the assignee.

To add the assignee details:

1. In the Islamic Assign Proceeds screen, click the Add Assignee Details link. The Assignee Details overlay screen appears.



Add Assignee Details

		Assignee Details ×
= Ipfutura bank search	Q	Assignee New O Existing
Islamic Assign Proceeds GOODCARE PLC ***044 Lottup IC Reference No PK2ELR21125A830 ILC Overview LC Overview UC Number PK2ELR21125A830 Product Name ILC Septem LC Non Revolving LC Amount GB980,000,000 Outgranding Amount	Applicant NATIONAL FF PKBNK2000 Country United Kingd	Confirm Account Number 123456
GBP80,000.00 There are no assignees for this contract	Add Assignee Details	Assignee Amount GBP20.00 Bank Name AARMAL200X Address

Field Name	Description		
Assignee Details			
Assignee	Option to select the type of assignee.		
	The options are:		
	New		
	Existing		
Assignee Name	The name of the assignee to whom the proceeds is to be assigned.		
	This field is appears if Existing option is selected in the Assignee field.		
Name	Specify the name of the assignee to whom the proceeds is to be assigned.		
	This field is a read only if Existing option is selected in the Assignee field.		
Account Type	The account type of the assignee.		
	The account types are:		
	Internal		
	External		
	This field is a read only if Existing option is selected in the Assignee field.		
Address	The LC applicant address.		



Field Name	Description		
Account Number	The account number of the assignee.		
	This field is a read only if Existing option is selected in the Assignee field.		
Currency	The currency of the account of the assignee.		
	This field is appears if Existing option is selected in the Assignee field.		
Confirm Account	Re-enter the account number to confirm.		
Number	This field is appears if New option is selected in the Assignee field.		
Amount in	Specify the amount that needs to be proceeds to the assignee.		
	The options are:		
	Value		
	Percentage		
Assignee Amount	The user can enter the amount.		
	This field is appears if Value option is selected in the Amount In field.		
Percentage	The percentage of assignee amount.		
	This field appears if Percentage option is selected in the Amount field.		
Bank Details	The option to select the bank details.		
	The options are:		
	SWIFT Code		
	Name and Address		
	This field appears if you select External option from Account Type field.		
Name & Address	The bank address of the assignee Bank.		
SWIFT Code	The SWIFT code of assignee Bank.		
Lookup SWIFT Code	Search and select the SWIFT code of the assignee bank, available in the application.		
	This field is enabled if the SWIFT Code option is selected in the Bank Details field.		



Field Name Description

SWIFT code Look up

The following fields appear on a pop up window if the **Lookup SWIFT Code** link is clicked.

Swift Code	The facility to lookup bank details based on SWIFT code.		
City	The facility to search for the SWIFT code based on city.		
Bank Name	The facility to search for the SWIFT code based on the bank name.		
SWIFT Code Lookup - Search Result			
Bank Name	The names of banks as fetched on the basis of the search criteria specified.		
Address	The complete address of each bank as fetched on the basis of the search criteria specified.		
SWIFT Code	The list of SWIFT codes as fetched on the basis of the search criteria specified.		

2. In the Assignee field, select the appropriate option.

- a. If you select **Existing** option, select the name of the assignee from the **Assignee Name** list.
- b. If you select **New** option, enter the name of the assignee in the **Name** field.
 - i. In the **Account Type** field, select the appropriate option.
 - ii. In the **Account Type** field, if you select **External** option, enter the Address of the assignee.
 - iii. In the **Account Number** field, enter the account number of the account of the assignee.
 - iv. Re-enter the account number in **Confirm Account Number** field, to confirm the account number.
- 3. In the Amount In, select the appropriate option to assign the amount.
 - a. If you select **Value** option, enter the amount to be assigned in the **Assignee Amount** field.
 - b. If you select **Percentage** option, enter the value in the **Percentage** field.
- 4. Select the appropriate option in **Bank Details** field, , if you have selected **External** option in the **Account Type** field:
 - a. If you select SWIFT Code option,
 - i. In the SWIFT code field, enter the SWIFT code or select it from the lookup.
 - ii. Click Verify to fetch bank details based on Bank Code.
 - b. If you select Name & Address option:
 - i. In the **Name** field, enter the name of the issuing bank.



- ii. In the Address field, enter the address of the issuing bank.
- 5. If you select Internal option, from the Account Type list, :
 - i. In the SWIFT code field, enter the SWIFT code or select it from the lookup.
 - ii. Click Verify to fetch bank details based on Bank Code.
- 6. Click Save.

The added assignee details appear as $\ensuremath{\textbf{Assignee Details}}$ in the $\ensuremath{\textbf{Islamic Assign Proceeds}}.$ OR

Click **Close** to close the screen.

OR

Click Reset to clear the entered details.

35.3 Modify Assignee Details

The user can modify the assignee details.

To modify the assignee details:

- 1. Navigate to Islamic Assign Proceeds screen.
- 2. From the LoopUp Reference No. field, select the appropriate LC reference number.
- 3. Click View. The summary of LC appears on the Islamic Assign Proceeds screen. OR

Click the Advanced Lookup to search the LC.

 Click to modify the assignee details. The Assignee Details overlay screen appears.

Assignee Details

	Assignee Details	×
	Assignee	
PICELIRZTUSABHM Reset LC. Overriew C. Nuelser PICELIRZTUSABHM PiceLirztusam Islamic Export LC. Non Bevolving LC. Amount GBP20,000.00 Outstanding Amount GBP20,000.00	Account Type	
Assignee Details Assignee Name trade 1 Add Assignee Special Instructions	Acogonee Amount GBP123.00 CBP123.00 CBark Name AAEMM4.2000C Address AACHTHAVENVEG 111 1006 AR AAVSTEEDAM	

5. Edit the fields, if required.

Click **Save**. The modified assignee details got saved in **Assignee Details** section. OR Click **Close** to close the screen.

OR

Click **Reset** to clear the entered details.

<u>Home</u>



36. Islamic Transfer Letter of Credit

Using this option, a corporate user can initiate transferring an Islamic Export Letter of Credit (LC) received from issuing bank to the second beneficiary.

User can search the required Islamic LC which has to be transferred and enter the details required for the application such as second beneficiary details etc. and then submit the application to OBTFPM. Once submitted, the application can be tracked under app tracker and will follow bidirectional flow.

Pre-Requisites

User must be having a valid corporate login credentials to get into the system. This will be under a maker – approver system, or as per user's access.

How to reach here:

Dashboard > Toggle menu > Trade Finance > Letter Of Credit > Export Letter of Credit > Initiate Transfer LC - Islamic

To initiate the Transfer of Islamic LC:

- 1. Navigate to the **Islamic Transfer Letter of Credit** screen. The screen by default lands to the LC Details tab.
- 2. Click \checkmark to filter based on the filter criteria. The Filter overlay screen appears.
- 3.

Islamic Transfer Letter of Credit

					Filters		×
😑 📮 Futura Bank	Q What would you	u like to do today?	,		LC Number		
↑ Islamic Transfer Letter of Credit							
					Currency 🔻	LC Amount From	LC Amount To
Related Party		→			Expiry Date From	Expiry Dat	te To
5 Record(s)					Submit Cance	el Reset	
Filter	8						
LC Number Beneficiary	Name 🗘 Issue	ie Date 🗘 🛛	Date of Expiry 💲	LC Status 🗢			
PK2EILU221100501 GOODCARE	PLC 4/20	0/2022	7/19/2022	Active			
PK2FLIR221104503 GOODCARE			7/19/2022 ffiliates. All rights reserved. [Securi	Active ityInformation Tern	- 1	Hey, I am here to help if need it!	you 🔮

Field Name	Description
LC Number	The parent LC number.



Field Name	Description
Beneficiary Name	The name of the LC beneficiary.
Currency	The currency under which the LC can be issued.
LC Amount From -To	Indicates the amount start and end range for the Letter of Credit.
Expiry Date From ,To	The expiry date start and end date of the LC.

Click **Cancel** to cancel the search. OR Click **Reset** to clear the search criteria

Note: Blank search is also allowed.

Islamic Transfer Letter of Credit – Search Result

Islamic Tran	nsfer Letter of C	redit				
Related Party		→				
3 Record(s)					▼ Filters	Manage Columns
Filter		8				
LC Number 🗘	Beneficiary Name 🗘	Issue Date 🗘	Date of Expiry 💲	LC Status 🗘	LC Amount 🌣 Ou	tstanding Amount 💲
PK2ELCT221109003	GOODCARE PLC	4/20/2022	12/28/2022	Active	GBP 100.00	GBP 100.00
PK2ELCT221109009	GOODCARE PLC	4/20/2022	12/28/2022	Active	GBP 100.00	GBP 100.00
PK2ELCT221109011	GOODCARE PLC	4/20/2022	12/28/2022	Active	GBP 100.00	GBP 100.00
PK2ELCT221109016	GOODCARE PLC	4/20/2022	12/28/2022	Active	GBP 100.00	GBP 100.00
PK2ELCT221109020	GOODCARE PLC	4/20/2022	12/28/2022	Active	GBP 100.00	GBP 100.00
PK2ELCT221109024	GOODCARE PLC	4/20/2022	12/28/2022	Active	GBP 100.00	GBP 100.00
PK2ELCT221109519	GOODCARE PLC	4/20/2022	12/28/2022	Active	GBP 100.00	GBP 100.00
PK2ELAN221109573	GOODCARE PLC	4/20/2022	8/18/2022	Active	GBP 400.000.00	here to help if you



Field Description

Field Name	Description
Search Result	
LC Number	The LC reference number.
Beneficiary Name	The beneficiary name who assigns the proceeds to assignee.
Issue Date	The issue date of LC.
Date of Expiry	The start date range and end date the LC gets expired.
LC Status	The status of the LC.
LC Amount	The LC amount.
Outstanding Amount	This field specifies any outstanding amount available along with the currency.

- Click on the desired <u>LC Number</u>. The Transfer Letter of Credit Secondary Beneficiary Details screen appears.
- 6. Click the **Download** icon to download the record in selected format like PDF or CSV formats, if required.
- 7. Click on the Manage Column icon to setup a column preferences by rearranging or removing columns.

36.1 Add Second Beneficiary Details

In this section, user can add the details of second beneficiary of the LC transfer application process. Maximum five (configured) beneficiaries and their details for LC can be added in a single transaction.



Add Second Beneficiary

≡ ø	futura bank			Search		Add Second Beneficiary		×
	Parent LC Reference Number 032ELAN230310540	Product Export LC U	sance Non Revolving	LC Amount AED 50,00	10 A	59 New O Existing		
	More							
					Street Street	Second Beneficiary Name		
			(3)	- (4)		Address	Required	
	Select Parent LC	Second Beneficiary Details	Goods, Shipment & LC Details	Documents & Conditions	Instructions		Required	
	Second Beneficiary Details							
	Second Beneficiary Name	Addre	ess Custor	ner Reference Number				
	No data to display.					Country		
	Add Second Beneficiary					Andorra	•	
	Next Cancel Back					Customer Reference Number		
						Product	Q	9
							Required	
		Copyright @ 200	ić, 2020, Oracle and/or its affi	liates. All rights reserved.]S	ecurityInformation Terms	Add Cancel		

Field Description

Field Name	Description
Add Second Beneficiary	The beneficiary type.
	The options are:
	Existing
	• New
Second Beneficiary Name	The name of the LC beneficiary.
	This field allows the user to select the beneficiary name from drop-down, if Existing option is selected in the Beneficiary Details field.
	This field allows the user to enter the beneficiary name if New option is selected in the Beneficiary Details field.
Address	The address of the LC beneficiary.
	This field is enabled to enter the address details, if New option is selected in the Beneficiary Details field.
Country	The country of the LC beneficiary.
	This field is enabled to select the country name, if New option is selected in the Beneficiary Details field.
Customer Reference Number	Specify the customer reference number for secondary beneficiary.
Product	The Transfer LC product to be selected.

8. In the **Second Beneficiary Details** field, select the appropriate option.

a. If you select **Existing** option:



- i. From the **Beneficiary Name** list, select the appropriate option.
- b. If you enable New option:
 - i. In the Beneficiary Name, enter the name of the LC beneficiary.
 - ii. In the **Address** field in the Beneficiary section, enter the address of the LC beneficiary.
 - iii. From the **Country** list in the Beneficiary section, select the appropriate country.
- 9. In the **Customer Reference Number** field, enter the customer reference number.
- 10. From the **Select Product** list, select the appropriate product.
- Click Add to add the secondary beneficiary details. The added beneficiary details get displayed on the <u>Second Beneficiary Details screen</u>. OR

Click **Cancel** to cancel the addition process.

Second Beneficiary Details

= 🏟 futura bank Search	Q			Last login 08 May 10:04 AM
Islamic Transfer Letter of (Credit			
Parent LC Reference Number	Product	LC Amount	Balance LC Amount	Parent LC Date of Expiry
PK2ELAC21125C7V6	Export LC Usance Non Revolving	GBP64,000.00	GBP6,400.00	03 Aug 2021
Select Parent	2 3 tLC Second Goods, Shipment	Ocuments & Instructions	Charges Attachm	·
Second Beneficiary Details	Beneficiary Details & LC Details	Conditions		View Details
Sr. No. V Second Benefic	iary Name V Address	 Customer Reference Nu 	mber V A	ctions V V
No data to display. Add Second Beneficiary				
Next Cancel Back				
С	opyright © 2006, 2020, Oracle and/or its affilia	ates. All rights reserved. SecurityInform	ation Terms and Conditions	

Field Name	Description
Parent LC Number	The parent LC number.
Product	The LC product.
LC Amount	The currency and the amount for the transfer Letter of Credit.
Balance LC Amount	The balance currency and the amount for the transfer Letter of Credit.
Parent LC Date of Expiry	The expiry date of the parent LC.
Last Shipment Date	The last shipment date for the transfer Letter of Credit.



Field Name	Description
Second Beneficiary Details	
Sr No.	The serial number of the added record of secondary beneficiary.
Second Beneficiary Name	The name of the LC beneficiary.
Address	The address and country of the LC beneficiary.
Customer Reference Number	Specify the customer reference number for secondary beneficiary.
Action	Click to edit the secondary beneficiary details.
<u>Delete</u>	Click to delete the secondary beneficiary details.

12. Click the <u>Add Second Beneficiary</u> link to add the other secondary beneficiary details, if required.

OR Click the <u>Edit</u> link to edit the secondary beneficiary details. The <u>Add Second Beneficiary overlay screen appears.</u> OR Click the <u>Delete</u> link to remove already added draft.

- 13. Click **Next** to save the entered details and proceed to the next level.
 - OR

Click **Back** to go back to previous screen.

OR

Click **Cancel** to cancel the transaction. The **Dashboard** appears.

36.2 Islamic Transfer Letter of Credit - Goods, Shipment & LC

This tab captures the shipment details of the Islamic LC transfer application process. There will be separate tabs dedicated for each second beneficiary on the screen, and having same fields which user can input things specific for that transaction.



				Viewer V ATM & Branch Loc	ator English 🗸
= 🕼 futura bank Search	Q			Q10 Welcome, obdx check Last login 08 May 12:59 PM	^{ker} ∨
Islamic Transfer Letter of Cree	dit				
Parent LC Reference Number PK2ELAC211252002 Active More	Product Export LC Usance Non Revolv	LC Amount ing GBP64,000.00	Balance LC Amount GBP70,400.00	Parent LC Date of Expiry 03 Aug 2021	
		(4) (5) (— (i) — (i)		
Select Parent LC	Second Goods, Shipm Beneficiary Details & LC Details	ent Documents & Instructions	Charges Attachm	ients	
Goods, Shipment & LC Details				View Details	
Goods	Original Original Cost/Unit Quantity	Available Transfer Transfe Quantity Cost/Unit Quantit	er Description ity	Gross Amount	
1 ROLLINGCHAIR	800 80	80 0 0	ROLLNGCHAIR	0	
LC Available Amount to Transfer	70400		Total Amount to be Transferred	0	
Substitute documents Yes O No					
328/338 LC Transfer Amount GBP0.00					
31D					
Date of Expiry	Place of Expiry				
03 Aug 2021					
39C Additional Amount Covered					
Next Cancel Back					
Copyri	ght © 2006, 2020, Oracle and/or its	affiliates. All rights reserved. SecurityInform	nation]Terms and Conditions		

Islamic Transfer Letter of Credit – Goods, Shipment & LC Details

Field Name	Description
Second Beneficiary Name	The name of the added secondary beneficiary.
Goods Section to add or re	emove the goods traded under the LC.
Sr No	Serial Number.
Goods	The type of good being shipped has to be chosen.
Original Cost/Unit	The original cost per unit of the good covered under the LC.
Original Quantity	The original quantity of goods.



Field Name	Description
Available Quantity for Transfer	The quantity of goods available for transfer.
Transfer Cost/Unit	The transfer cost per unit of the good covered under the LC.
Transfer Quantity	The quantity of goods transferred.
Description	The description about the goods.
Gross Amount	The gross amount under the LC.
LC Available Amount to Transfer	Indicates the available LC amount to transfer.
Total Amount to be Transferred	Indicates the total LC amount to be transferred.
Substitute Documents	The option to select whether the document to be substituted or not.
LC Transfer Amount	The currency under which the LC can be issued. Indicates the amount for the Letter of Credit.
Date of Expiry	The expiry date of the LC.
	The expiry date must be later than the application date.
Place of Expiry	The place where LC would expire.
Additional Amounts Covered	This field specifies any additional amounts available to the beneficiary under the terms of the credit, such as insurance, freight, interest, etc.

- 14. In the Goods section, enter the transfer price per unit of the goods in the Transfer Cost/Unit field.
- 15. In the Transfer Quantity field, enter the number of units of the goods traded under the LC.
- 16. In the **Substitute Documents** field, select the appropriate option.
- 17. Click Next to save the entered details and proceed to the next level. OR Click the Documents and Conditions tab. OR Click **Back** to go back to previous screen. OR

Click Cancel to cancel the transaction. The Dashboard appears.



36.3 Islamic Transfer Letter of Credit - Documents and Conditions tab

This tab includes the INCO terms (International Commercial Terms) and required document details along with the clauses list related to the documents. The document list on this tab are populated based on the default LC product(s) mapped. It also provides an option to add a additional conditions in which corporate user can enter the details to have a clause customized to his/her requirement.

Viewer V ATM & Branch Locator English ≡ Ipfutura bank search... Q Welcome, obdx checker V Transfer Letter of Credit Parent LC Reference Number Parent LC Date of Expiry Balance LC Amount LC Amount Product PK2ELAC21125C7V6 ACTIVE Export LC Usance Non Revolving GBP64.000.00 GBP6,400.00 03 Aug 2021 2 3 0 4 - (5) \bigcirc Select Parent LC Second Goods, Shipment Documents & Beneficiary Details & LC Details Conditions Charges Attachments View Detail Documents & Conditions Mango BeneLCPubl12 Select Documents 9 Search. Number v Name of Document V Original \lor Clause V 7 / 8 3 Air Way View / Edit Clauses 0 / 0 Insurance View / Edit Clauses 0 2 Invoice 0 / 0 0 View / Edit Clauses 0 / 0 Sea Way 0 View / Edit Clauses 0 / 0 OTHERDOC 0 View / Edit Clauses of 1 (1-5 of 5 items) (c + 1 + >) Cancel Back Copyright © 2006, 2020, Oracle and/or its affiliates. All rights reserved. [SecurityInformation] Terms and Condition

Islamic Letter of Credit Initiation - Documents and Conditions tab

Field Description

Field Name	Description

Select Documents

Documents list have the list of documents with check boxes to choose along with the number of original or copies submitted and clauses they cater too.

Checkbox Displays the documents that are selected from the list.

The selected documents are to be a part of the initiated LC



Field Name	Description
Name of Document	Name of the document to be sent along with the LC.
Original	The required number of original documents required for the selected document.
	It is provided as m/n , where m out of n available documents would be submitted to bank.
Number of Copies	The required number of copies required for the selected document.
Clause	The clauses maintained in the bank application for each of the document. A document can have multiple clauses.
View Clause	The link to view the clause maintained in the bank application for each of the document or to modify as per needs.

View Edit/Clause

This section appears if you select a document and click the **View Clause** link. In this section a user can view already maintained clause or can modify them as per his needs. User can select the pre-maintained clause using the identifiers under each clause.

In a blank clause, corporate user can enter the details to have a clause customized to his/her requirement.

Clause The name of the clause.

Identifier The maintained identifier of the conditions of the documentary credit.

Clause Description The description and number of the selected clause.

18. In the Clauses section, list of clauses for each document will be listed and a checkbox is available against various clauses, user can choose amongst various clauses. Select the required clauses for each selected document and click the View/ Edit Clauses link. The View Clause overlay screen appears, if the clause is already maintained.



View Clause

		View Clause					
= lof futura bank Search	Q,	Clause 🗸		Identifier 🗸		Description of the	
Transfer Letter of Credit		clause 🗸		Identilier 🗸		Description V	
Parent LC Reference Number PK2ELAC211256508	Product LC An Export LC Usance Non Revolving GBP6		\sim	Please Select	~	+CLEAN AIR WAYBILLS CONSIGNED TO APPLICANT, NOTIFY APPLICANT, MARKED 'FREIGHT COLLECT /	ſ
More	0 0 0	AWB	~	Please Select	~	Airway Bill	1
Select Parent Documents & Conditions BeneLCPubl12	LC Second Goods, Shipment Documents I Beneficiary Details & LC Details Conditions	CMRSENDCOPY	~	Please Select	~	Sender's copy of international consignment note for road transport, indicating consignee:	ſ
46A Select Documents		Add Clause Submit Reset					
Search	Q						
✓ Name of Document ✓	Original V Number V Cla	Si					
Air Way	7 / 8 3 Vie						

- a. From the **Clause** list, select the appropriate clause.
- b. From the Identifier list, select the identifiers maintained under the clause.
- c. In the **Description** field, view and modify the description of the clause, if required.
- d. Click Submit. The clause description are saved. OR Click Reset to reset and discard the changes. OR

Click the Add Clause link to add a new clause.

19. Click **Next** to save the entered details and proceed to the next level. OR

Click **Back** to go back to previous screen. OR Click **Cancel** to cancel the transaction. The **Dashboard** appears

20. Click Letter of Credit Initiation - Instructions tab.

36.4 Islamic Transfer Letter of Credit - Instructions tab

This tab includes the miscellaneous information such as Advising Bank SWIFT ID, Charges Borne By, and Instructions to the bank (not forming part of LC).



Futura Ba	nk Q Wha	at would you like to do today	?				Ĺ	2 50
î ls	lamic Transfer Lett	er of Credit	_					
PK2ELI	C Reference Number 2221104519	Product Islamic Export LC Non Re	volving	LC Amount GBP 20,000.00	Balance LC Amount GBP 20,000.00	Parent LC D 7/19/2022	ate of Expiry	
ACTIVE More								
	0	2	3	0	5	6		
	Second Beneficia Details	ry Goods, Shipment & LC Details	Documents and Conditions	Instructions	Charges, Commissions and Taxes	Attachments		
Instruc							View Details	
PKBANK	31XXX							
Advising Ba								
SWIF	Code O Name and Address							
SWIFT Co	de Verify							
PKBAN Lookup S	WIFT Code							
	rough Bank							
CITIGB	VK ENGLAND							
CITIGB								
new teo	h area							
Reset								
72Z								
Sender t	o Receiver Information							
78D								
Instruct	ions to Intermediary Bank							
						How	I am here to help if you	

Islamic Transfer Letter of Credit - Instructions

Field Description

Field Name	Description
Advising Bank	The option to select the mode of advising bank.
	The options are:
	SWIFT Code
	Name and Address
Lookup SWIFT	Search and select the SWIFT code of the advising bank, available in the application.
Code	This field is enabled if the SWIFT Code option is selected in the Advising Bank field.

SWIFT code Look up

The following fields appear on a pop up window if the **Lookup SWIFT Code** link is clicked.



Field Name	Description
Swift Code	The facility to lookup bank details based on SWIFT code.
Bank Name	The facility to search for the SWIFT code based on the bank name.
Country	The facility to search for the SWIFT code based on the country.
City	The facility to search for the SWIFT code based on city.
SWIFT Code Look	kup - Search Result
Bank Name	The names of banks as fetched on the basis of the search criteria specified.
Address	The complete address of each bank as fetched on the basis of the search criteria specified.
SWIFT Code	The list of SWIFT codes as fetched on the basis of the search criteria specified.
Name and	Name and address of the advising bank.
Address	This field is enabled if the Name and Address option is selected in the Advising Bank field.
Bank Name	Enter the name of the advising bank.
Bank address	Enter the complete address of the advising bank.
Advise Through	The option to select the mode of advising through bank.
Bank	The options are:
	Swift Code
	Bank Address
Lookup SWIFT Code	Search and select the SWIFT code of the advising through bank, available in the application.
	This field is enabled if the SWIFT Code option is selected in the Advising Through Bank field.
SWIFT code Look	up
The following fields	appear on a pop up window if the Lookup SWIFT Code link is clicked.
Swift Code	The facility to lookup bank details based on SWIFT code.
Bank Name	The facility to search for the SWIFT code based on the bank name.



Field Name	Description
Country	The facility to search for the SWIFT code based on the country.
City	The facility to search for the SWIFT code based on city.
SWIFT Code Look	up - Search Result
Bank Name	The names of banks as fetched on the basis of the search criteria specified.
Address	The complete address of each bank as fetched on the basis of the search criteria specified.
SWIFT Code	The list of SWIFT codes as fetched on the basis of the search criteria specified.
Name and Address	Name and address of the advising through bank. This field is enabled if the Name and Address option is selected in the Advising Through Bank field.
Bank Name	Enter the name of the advising bank.
Bank address	Enter the complete address of the advising bank.
Sender to Receiver Information	The additional information for the receiver.

Instructions to Enter the instructions that needs to be given to the intermediary bank. Intermediary Bank

- 21. In the Advising Bank field, select the appropriate option.
- 22. If you select Swift Code option, use the lookup and select the right swift code. ORIf you select Name and Address option:
- 23. In the **Name** field, enter the name of the advising bank.
- 24. In the Address (1-3) field, enter the address of the advising bank
- 25. In the Advising Through Bank field, select the appropriate option.
 - i. If you select **Swift Code** option, use the lookup and select the right swift code. OR

If you select **Bank Address** option, enter the bank name and address.

- 26. In the **Sender to Receiver Information** field, enter the additional information for the receiver.
- 27. Click **Next** to save the entered details and proceed to the next level.

OR

Click **Back** to go back to previous screen.

OR

Click Cancel to cancel the transaction. The Dashboard appears



28. Click the **Charges** tab. The **Attachments** tab appears in the **Letter of Credit Initiation** screen.



36.5 <u>Islamic Transfer Letter of Credit – Charges,</u> <u>Commissions and Taxes Tab</u>

This tab defaults the charges details, if charges, commissions and taxes are available under the Islamic product.

Islamic Charges, Commissions and Taxes

	= 🏟 futura bank Search	Q			Construction Welcome, obdx checker V Last login 09 May 10:25 AM
PACH ACT DEADER Solo Depart 12 Ubance Hon Renoving OBPA-0000 OBPA-0000 0 Aug 201 Select Private IC Sacad Back Signers Nature IC Inclusions Decage Automations Charges Automations Decage IC Counter Signers Automations Nature IC Nature IC Charges Automations Counter Signers Amount GBP50.000 Automations Automations GBP50.000 <t< th=""><th>Islamic Transfer Lette</th><th>er of Credit</th><th></th><th></th><th></th></t<>	Islamic Transfer Lette	er of Credit			
Select Private Discription of Charges Densite Discription of Charges Amount Kaccurt No Description of Charges GBP100.00 xxxxxxxxxxxxxxxxxxxxxxxxxxxxxxxxxxxx	PK2ELAC21125A5ES				
Charges Materia Charges Account No Description of Charges Account No COUREE CHARGES FOR LC ISSUE Account No COUREE CHARGES FOR LC ISSUE Account No SWIFT CHARGES FOR LC ISSUE Account No Description of Taxes Account No LCTAX Commissions Commissions Account No Description of Commission Account No Description of Commission (Commission	Sele	1 2 3 ect Parent LC Second Goods, Shi	ipment Documents & Instruction	-	
Account No Description of Charges Amount xxxxxxxxxxx007 COURTER CHARGES FOR LC ISSUE GBP30.00 xxxxxxxxx007 L Charges receivables GBP30.00 xxxxxxxxx0077 SWIFT CHARGES FOR LC ISSUE GBP30.00 Texes GBP30.00 Texes Amount xxxxxxxxxx0077 Description of Taxes Amount xxxxxxxxxx0077 LCTAX GBP30.00 xxxxxxxxxxx0077 LCTAX GBP30.00 xxxxxxxxxxxx0077 LCTAX GBP30.00 xxxxxxxxxxx0077 LCTAX GBP30.00 xxxxxxxxxxxxx0077 LCTAX GBP30.00 xxxxxxxxxxxxx0077 LCTAX GBP30.00 xxxxxxxxxxxxxxxxxxxxxxxxxxxxxxxxxxxx		Beneficiary Details & LC De	tails Conditions		View Details
xxxxxxxxxxxxxxxxxxxxxxxxxxxxxxxxxxxx	Charges				
Image: Control Contro Control Control Contro Control Control Con	Account No	Description of Charge	25	Amount	
intermediate intermediate intermediate intermediate SWIFT CHARGES FOR LC ISSUE GBP50.00 Taxes GBP200.00 Taxes Amount intermediate GBP80.00 intermediate CGBP80.00 intermediate GBP80.00 intermediate GBP80.00 intermediate GBP80.00 intermediate GBP80.00 intermediate GBP4.00 intermediate GBP10.00 intermediate Intermediate intermediate Intermediate intermediate Intermediate intermediate Intermediate intermediate Intermediate intermediate Intermediate intermediate <td>xxxxxxxxxxxx0017</td> <td>✓ COURIER CHARGES F</td> <td>OR LC ISSUE</td> <td>GBP100.00</td> <td></td>	xxxxxxxxxxxx0017	✓ COURIER CHARGES F	OR LC ISSUE	GBP100.00	
Tetal Charges GBP200.00 Taxes Account No Description of Taxes Amount ixxxxxxxxxxxxxx0077 \scite LCTAX GBP88.00 ixxxxxxxxxxxxx00077 \scite LCTAX1 GBP10.00 ixxxxxxxxxxxxxx00077 \scite LCTAX2 GBP10.00 ixxxxxxxxxxxxxxx00077 \scite LCTAX2 GBP10.00 ixxxxxxxxxxxxxxxxxxxxxxxxxxxxxxxxxxxx	***************************************	✓ LC Charges receivable	25	GBP50.00	
Taxes Account No Description of Taxes Account No Description of Taxes xxxxxxxxxxxxxxx0017 LCTAX GBP88.00 xxxxxxxxxxx0017 LCTAX1 GBP10.00 Xxxxxxxxxxx0017 LCTAX2 GBP10.00 Commissions Commissions Description of Commissions Description of Commission (Commitment)- 1.25 GBP20.00 GBP20.00 CBP220.00 CBP220.00<td>xxxxxxxxxx0017</td><td>SWIFT CHARGES FOR</td><td>LC ISSUE</td><td>GBP50.00</td><td></td>	xxxxxxxxxx0017	SWIFT CHARGES FOR	LC ISSUE	GBP50.00	
Account No Description of Taxes Amount xxxxxxxxxxxx0017 \vee LCTAX GBP88.00 xxxxxxxxxxxx0017 \vee LCTAX1 GBP1.00 xxxxxxxxxxxx0017 \vee LCTAX2 GBP10.00 Commissions Tax Amount Account No Description of Commissions Percentage Tax Amount xxxxxxxxxxx0017 \vee LC Issuance Commission (Commitment)- 1.25 GBP20.00	Total Charges			GBP200.00	
xxxxxxxxxxxxxxxxxxxxxxxxxxxxxxxxxxxx	Taxes				
xxxxxxxxxxxxxxxxxxxxxxxxxxxxxxxxxxxx	Account No	Description of Taxes		Amount	
xxxxxxxxxxxxxxxxxxxxxxxxxxxxxxxxxxxx	xxxxxxxxxxxx0017	✓ LCTAX		GBP88.00	
Commissions Commissions Account No Description of Commissions xxxxxxxxxxxxxxxxxxxxxxxxxxxxxxxxxxxx	xxxxxxxxxx0017	✓ LCTAX1		GBP4.00	
Commissions Percentage Tax Amount Account No Description of Commissions Percentage Tax Amount xxxxxxxxxxxxxxxxxxxxxxxxxxxxxxxxxxxx	xxxxxxxxxx0017	✓ LCTAX2		GBP11.00	
Account No Description of Commissions Percentage Tax Amount xxxxxxxxxxxxxxxxxxxxxxxxxxxxxxxxxxxx				GBP103.00	
xxxxxxxxxxxxxxxxxxxxxxxxxxxxxxxxxxxx	Commissions				
Non periodic L25 GBP22000	Account No	Description of Commission	ns Percentage	Tax Amount	
	xxxxxxxxxxxx0017	 LC issuance Commission Non periodic 	on (Commitment)- 1.25	GBP220.00	
Next Cancol Back				GBP220.00	
	Next Cancel Back	*			
Copyright © 2006, 2020, Oracle and/or its affiliates. All rights reserved. [SecurityInformation] Terms and Conditions					

Field Description

 Field Name
 Description

 Charges
 The applicant charge account.



Field Name	Description
Description of Charges	The description of the charges.
Amount	The amount that is maintained under the charge.
Total Charges	Displays the total amount of charges.
Taxes	
Account No	The applicant tax account.
Description of Taxes	Displays the description of taxes applicable.
Amount	Displays the amount of taxes.
Total Taxes	Displays the total amount of taxes.
Commissions	
Account No	The applicant commission account.
Description of Commission	The commission component.
Percentage	The percentage of commission.
Amount	The commission amount.

Total Commission Displays the total amount of commission.

29. From the Account No list, select the appropriate account number.

30. Click Next to save the entered details and proceed to the next level. OR
OR
Click Back to go back to previous screen.
OR
Click Cancel to cancel the transaction. The Dashboard appears.

Note: If there is a Relationship pricing maintained for the customer, the same would be reflected in the charges instead of the standard pricing.



36.6 Islamic Transfer Letter of Credit - Attachments tab

Displays the list of documents presented to initiate the LC. The document list on this tab are populated based on the default LC product mapped.

To Attach Documents:

Attachments tab - Upload Document

futura bank Search	Q			Last login 08 May 05:15
Islamic Transfer Letter of Cr	redit			
Parent LC Reference Number PK2ELAC211256540	Product Export LC Usance Non Revolving	LC Amount GBP64,000.00	Balance LC Amount GBP70,400.00	Parent LC Date of Expiry 03 Aug 2021
More				
3	2 LC Second Goods, Shipment Beneficiary Details & LC Details	d 5 Documents & Instructions Conditions	6 Charges	2 Attachments
Attachments				View Detail:
Drag and Drop Select or drop files here.	+			
LetterofCredit txt	rted files: JPEG, PNG, DOC, PDF, TXT, ZIP, Multig tANTEE V Aadhar Card	le files can be uploaded at a time.	arks	1
Upload Delete All				
Preview Draft Copy				
Kindly go through all the Standard Ir	nstructions			
l accept the Terms & Conditions				
Next Cancel Back				

Field Name	Description
Drag and Drop	Click to browse and select the file to be uploaded or drag and drop the file to be uploaded.
Document Name	Displays the name of the attached documents. Displays the link to download the attached document.
Document Category	Displays the category of the document uploaded.
Document Type	Displays the type of the document uploaded.



Field Name	Description				
Add Remarks	Displays the notes added, if any, for attaching the document.				
Î	Click the icon to remove the attached document-				
computer.	and Drop to browse and select the required document present on your Document popup window appears.				
	equired document present on your computer to upload.				
	d to upload document. The Attach Documents tab appears along with list of				
OR	remove the attached document.				
Click Delete	All to delete all the attachments.				
	Kindly Go through all the Standard Instructions , check box. This is a check for proceeding with the application.				
	ndly Go through all the <u>Standard Instructions</u> link to view the customer maintained by bank from back office.				
36. Select the T	36. Select the Terms and Conditions check box to accept the Terms and Conditions.				
37. Click Previe	37. Click Preview Draft Copy to have a preview of draft.				
38. Click Subm appears. OR	it. The transaction is saved and the Letter of Credit Initiation – Review screen				
Click Back t OR	to go back to previous screen.				
•••	I to cancel the transaction, The Dashboard appears.				
Letter of Cre an option to	screen appears. It displays all the 4 sections with their respective fields namely edit details, Shipment Details, Documents, Instructions, and Attachments with edit them individually. etails, and click Confirm .				
OR	to go back to previous screen. It to cancel the transaction. The Dashboard appears.				
40. The success	s message initiation of LC creation appears along with the reference number. complete the transaction.				

<u>Home</u>



37. Amend Islamic Transfer Letter of Credit

Using this option, a corporate user can amend the issued Islamic transfer Letter of Credit.

Pre-Requisites

- User must have a valid login credentials
- User must have certain Islamic Export LCs received by his bank under his party ID.

How to reach here:

Dashboard > Toggle menu > Trade Finance > Letter Of Credit > Export Letter of Credit > Amend Transfer LC – Islamic > Amend Islamic Transfer Letter of Credit

To initiate the Islamic Transfer LC:

- 1. Navigate to the **Amend Islamic Transfer Letter of Credit** screen. The screen by default lands to the LC Details tab.
- From the All Parties list, select the appropriate option and click the Arrow icon. The Amend Islamic Transfer Letter of Credit screen appears with the search results. By Default the screen displays list of LC mapped with all the parties OR

Click \forall to filter based on the above criteria.

Filter

					Filter	×
\equiv	futura bank Search		Q,			
	Amend Islamic Tra GOODCARE PLC **	nsfer Letter Of Credit			Beneficiary Name	
	List of Letter of Credits				LC Amount Range All V From To	
	All Parties	\rightarrow				
	LC Number 🗸 🗸	Parent LC Number 🛛 🗸	Beneficiary Name 🗸 🗸	Issue Date 🗸 🗸	Issue Date 05 May 2021 🔛 22 Feb 2022 🗐	
	PK2ELIR21125A2BH	PK2ELIR21125A2BG	CITIBANK IRELAND	05 May 2021	Expiry Date	
	PK2ELIR21125A2BJ	PK2ELIR21125A2BG	GOODCARE PLC	05 May 2021	05 May 2021 🗄 21 Feb 2022 🗐	
	PK1ELIR211250002	PK1ELIR211250001	HSBC BANK	05 May 2021		
	PK1EL1T211250002	PK1ELIT211250001	HSBC BANK	05 May 2021	Apply Cancel Clear	

Field Name	Description
Beneficiary Name	The name of the beneficiary.
Currency	The currency of the transfer.
LC Amount From	The start of the amount range used for searching the LC.



Field Name	Description
LC Amount To	The end of the amount range used for searching the LC.
Issue Date From	The start date of the issue date range used for searching the Islamic LC.
Issue Date To	The end date of the issue date range used for searching the Islamic LC.
Expiry Date From	The start date of the expiry date range used for searching the Islamic LC.
Expiry Date To	The end date of the expiry date range used for searching the Islamic LC.
3.	

Amend Islamic Transfer Letter of Credit – Search Result

↑ Amend Isla GOODCARE PLC ***0	amic Transfer Lette	r Of Credit			
Related Party					
Record(s)			7	↓ Download ▼	Manage Columns
Filter	Parent LC Number 🗘	Beneficiary Name 🗘	Issue Date 💲	Date of Expiry $\ \Diamond$	LC Amount 🗘
PK2TRFS221102503	PK2ELAC221109510	NATIONAL FREIGHT CORP	4/20/2022	7/15/2022	GBP 10,000.00
PK2TRFS221102504	PK2ELAC221109510	NATIONAL FREIGHT CORP	4/20/2022	7/15/2022	GBP 10,000.00
PK2TFS1221100503	PK2ELCT221109508	NATIONAL FREIGHT CORP	4/20/2022	12/28/2022	GBP 50.00
PK2TFS1221100502	PK2ELAU221102001	PHIL HAMPTON	4/20/2022	7/19/2022	GBP 100.00
PK2TRFS221102502	PK2ELAC221109509	NATIONAL FREIGHT CORP	4/20/2022	7/15/2022	GBP 10,000.00

Field Name	Description
LC Number	The LC number. Displays the link to details of the Islamic Transfer LC.
Parent LC Number	Displays the parent LC number of the Islamic Transfer LC.
Beneficiary Name	The name of the Islamic Transfer LC beneficiary.
Issue Date	The issue date of the Islamic Transfer LC.



Field Name	Description
Date of Expiry	The Islamic Transfer LC expiry date.
LC Amount	The Islamic Transfer LC amount.

 Click the required link in the LC Number column. The Amend Islamic Transfer Letter of Credit screen appears with the details of the selected LC.

By default, the **LC Details** tab appears.

- 5. Click the **Download** icon to download all or selected columns in the Import LC details list. You can download the list in PDF or CSV formats.
- 6. Click on the Manage Column icon to setup a column preferences by rearranging or removing columns.
 - 7. Click LC Details tab.

Note: If there is a Relationship pricing maintained for the customer, the same would be reflected in the charges instead of the standard pricing.

37.1 LC Details

8. Click LC Details tab.

The **LC Details** tab appears in the **Amend Islamic Transfer Letter of Credit** screen. OR

Click Back.

The Amend Transfer Letter of Credit screen appears.

OR

Click **Cancel** to cancel the transaction, The **Dashboard** appears.



futura bank					Q			
Amend Islamic Transfer Letter Of Credit GOODCARE PLC ***044								
LC Reference No. Parent LC Number	Product	Date of Iss	10					
PK1ELCT20011EW60ACTIVE PK1ELCT20011EW6J	Export LC for Transfer	11 Jan 20:						
⊘ LC Details	LC Details							
⊘ Goods and Shipment Details	First Beneficiary Name							
Ø Documents and Conditions	PKBANK41XXX Country							
Ø Instructions	GB 31D							
⊘ Charges	Date of Expiry 10 Apr 2020	Place of Expiry						
	59							
	Second Beneficiary Details Existing New							
	Beneficiary Name							
	MARKS2	\sim						
	Address MARKUS2SXXX new address London Country US							
	39C							
	Additional Amount Covered 4500							
	41A							
	Credit Available By Acceptance	\sim						
	Credit Available With CITIEB2LXXX CITII NEW BANK CITIEB2LXXX new tech park C Reset							
	42C							
	Serial Number Te	nor	Credit Days Fr	om Dra	wee Bank	Draf	ft Amount	Actions
	1 0		20	Der	no bank	GE	BP0.00	1 I I I I I I I I I I I I I I I I I I I
	Add Another Draft							
	Next Cancel	Back						

Amend Islamic Transfer Letter of Credit – LC Details

Field Name	Description
Party Name and ID	The name and ID of LC receiving party or beneficiary.
LC Reference No.	Displays the reference number of the Islamic LC.
Parent LC Number	Displays the parent LC number of the Islamic Transfer LC.



Field Name	Description
Product	The export LC product name under which the Islamic LC is created.
Date of Issue	The issue date of the Islamic Transfer LC.
LC Details	
First Beneficiary Name	The name of the first beneficiary of Islamic Transfer LC.
Country	Displays the country of the first beneficiary.
Date of Expiry	The date when the Islamic LC expires and holds no more valid.
Place of Expiry	Displays the place of Islamic LC expiry.
Secondary Beneficiary Details	The beneficiary type. The options are:ExistingNew
Beneficiary Name	The name of the Islamic LC beneficiary.
	This field allows the user to select the beneficiary name from drop- down, if Existing option is selected in the Beneficiary Details field.
	This field allows the user to enter the beneficiary name if New option is selected in the Beneficiary Details field.
Address	The address of the Islamic LC beneficiary.
	This field is enabled to enter the address details, if New option is selected in the Beneficiary Details field.
Country	The country of the Islamic LC beneficiary.
	This field is enabled to select the country name, if New option is selected in the Beneficiary Details field.
Additional Amounts Covered	This field specifies any additional amounts available to the beneficiary under the terms of the credit, such as insurance, freight, profit, etc.



Field Name	Description
Credit Available By	Indicates the manner in which credit is available when the bank is authorized to pay, accept, negotiate or incur a deferred payment undertaking for the credit.
	The options are:
	Acceptance
	Deferred Payment
	Mixed Payment
	Negotiation
	Sight Payment
Negotiation/ Deferred Payment Details	Indicates the details of Negotiation/ Deferred Payment.
	This field is enabled if the Negotiation/ Deferred Payment option is selected in the Credit Available By field.
Mixed Payment Details	Indicates the details of mixed payment.
	This field is enabled if the Mixed Payment option is selected in the Credit Available By field.
Credit Available With	Indicates the details of Bank where credit would become available. It is captured by Bank's SWIFT code.
	The options are:
Lookup SWIFT Code	Select the SWIFT code of the issuing bank.
	This field is enabled if the SWIFT Code option is selected in the Credit Available With field.
SWIFT code Look up	
The following fields appear	on a pop up window if the Lookup SWIFT Code link is clicked.
Swift Code	The facility to lookup bank details based on SWIFT code.
Bank Name	The facility to search for the SWIFT code based on the bank name.
Country	The facility to search for the SWIFT code based on the country.
City	The facility to search for the SWIFT code based on city.
SWIFT Code Lookup - Se	earch Result
Bank Name	The names of banks as fetched on the basis of the search criteria specified.



Field Name	Description	
Address	The complete address of each bank as fetched on the basis of the search criteria specified.	
SWIFT Code	The list of SWIFT codes as fetched on the basis of the search criteria specified.	
Bank Details	Name and Address of the bank where credit would be available.	
	This field is enabled if the Bank Address option is selected in the Credit Available With field.	
Drafts At	The number of drafts available.	
Drafts section		
Note : Click to remove any draft added earlier to the LC application. Click Add Another Draft to add new draft.		
Serial Number	The serial number of drafts to be drawn under the documentary credit.	
Tenor (In Days)	The tenor of drafts to be drawn under the documentary credit.	
Credit Days From	 The date from which the draft tenor is to be counted. Indicates the date type from which the draft tenor is to be counted. The options are: Invoice Date B/L Date Others 	
Drawee Bank	The drawee bank of the LC.	
Draft Amount	The various drafts amount for the LC application.	

Action

Click \fbox to delete the record.

9. In the **Date of Expiry** field, select the expiry date of the LC.

10. In the **Place of Expiry** field, enter the place of LC expiry.

- 11. In the **Secondary Beneficiary Details** field, select the appropriate option.
 - a. If you select **Existing** option:
 - i. From the **Beneficiary Name** list, select the appropriate option.
 - b. If you enable **New** option:



- i. In the **Beneficiary Name**, enter the name of the LC beneficiary.
- ii. In the **Address** field in the Beneficiary section, enter the address of the LC beneficiary.
- iii. From the **Country** list in the Beneficiary section, select the appropriate country.
- 12. In the Additional Amounts Covered field, enter the amount details.
- 13. From the **Credit Available By** list, select the appropriate option.
- 14. In the Credit Available With field:
 - a. If you select SWIFT Code option,
 - i. In the **SWIFT code** field, enter the SWIFT code or select it from the lookup.
 - ii. Click **Verify** to fetch bank details based on Bank Code (BIC).
 - b. If you select **Bank Address** option:
 - i. In the **Bank Name** field, enter the name of the issuing bank.
 - ii. In the Address field, enter the address of the issuing bank.

15. Click the Add Another Draft link to add new draft details if required.

OR

Click III to remove already added draft. OR

Click **Continue** to save the details entered and proceeds to next level of details.

- a. If you click Add Another Draft;
 - i. In the **Tenor** field, enter the appropriate value.
 - ii. From the **Credit Days From** list, select the appropriate option.
 - iii. In the Drawee Bank field, enter the bank name.
 - iv. In the Draft Amount field, enter the appropriate value.
- 16. Click Next or click the Goods and Shipment Details tab.

The Goods and Shipment Details tab appears in the Amend Transfer Letter of Credit screen.

OR

Click **Save As Draft**, system allows transaction details to be saved as a template or draft. (For more details, refer **Save As Template** or **Save As Draft** sections.)

OR Click **Back** to go back to previous screen.

OR

Click **Cancel** to cancel the transaction. The **Dashboard** appears.

17. For Goods and Shipment Details, Document and Condition, Instructions and Charges details, refer Initiate Transfer Letter of Credit transaction.

<u>Home</u>

